

Arizona Department of Education

Annual Report

Of the Arizona Superintendent of Public Instruction

Volume I

Fiscal Year 2009-2010

Annual financial reports by District

Annual financial reports by Charter

John Huppenthal, Superintendent January 2011 In compliance with ARS §15-255 The Arizona Department of Education does not discriminate on the basis of race, religion, color, national origin, sex, disability or age in its programs, activities or in its hiring and employment practices. If you have questions or grievances related to this policy, please contact the Administrative Services Deputy Associate Superintendent at (602) 542-3186.

Table of Contents

Volume 1	Pag
Superintendent of Public Education Letter	
~ · · · · · · · · · · · · · · · · · · ·	
General Statistical Information	
State Funding for Education	5
Percent of Revenue by Year by Source	6
Maintenance and Operation Fund Expenditures by Year	
Resident ADM History and Distribution	
Distribution of School Districts by ADM and Size	
State Summary of Number and Type of Public Schools	
Virtual Classroom Average Daily Membership (ADM)	
State Summary by Grade of Pupil Enrollment Districts Only	
State Summary by Grade of Pupil Enrollment Charters Only	
Arizona Department of Education	
Financial Services State Funds	16
Financial Services Federal – Grants In Aid	
Financial Services Other Funds	
Annual Financial Report of the County School Superintendents	
Institutional Voucher Payment Summary by Disability Category ASDB and ASH	
ASDB Summary of Financial Data	
Residential Vouchers State Aid Payment Summary by Disability Category	
Food Service Program Information	
Arizona School Districts State Summary of Financial Data	
Arizona School Districts State Summary of Financial Data	
Definitions for Per Pupil Expenditure Amounts	
Current Expenditures by Type of District and Charter Schools	
Current Expenditures for Districts	
Current Expenditures for Charter Schools	I-II
Expenditures by Fund for Districts	
Expenditures by Project for Charter Schools	1V-1
Volume II	
Section I – District Financial Information	
Arizona School District Financial and Statistical Data - Definitions	
Arizona School Districts Summary of Financial Data	
Arizona School Districts State Summary of Financial Data	I-263
Index of School Districts, County, and State Summaries	I-264
Section II – Charter Schools Financial Information	_
Arizona Charter Schools Financial and Statistical Data - Definitions	
Arizona District Sponsored Charter Schools Summary of Financial Data	
Arizona Closed Charter Schools Summary of Financial Data	
Arizona Charter Schools Summary of Financial Data	II-9
Arizona Charter Schools State Summary of Financial Data	
Index of Charter Schools and State Summaries	II-385
The information contained in this report was compiled from unaudited information submitted to the Ariz Department of Education. This report is available on-line at <u>www.ade.az.gov/schoolfinance/Reports/</u> The data used for this report was extracted on January 05, 2011.	zona



State of Arizona Department of Education

John Huppenthal Superintendent of Public Instruction

January 3, 2011

The Honorable Janice Brewer Governor of the State of Arizona 1700 W. Washington Street Phoenix, AZ 85007

Dear Governor Brewer:

On behalf of the Arizona Department of Education, I am forwarding to you, the Legislature, Arizona's schools, and the public, the Annual Report for Fiscal Year 2009-2010.

We are looking forward to continuing important initiatives and creating new initiatives to strengthen our education system through teamwork with all constituencies and stakeholders. We will model education excellence by creating and promoting a service oriented, customer focused agency. With these goals and strategies in place, we are committed to the achievement of our overarching goal; excellent schools, great teachers, and successful students.

On behalf of our team at the Arizona Department of Education, we look forward to partnering with you, the Legislature, the business community, and education leaders to ensure Arizona's education system achieves excellence.

Sincerely,

John Huppenthal Arizona State School Superintendent

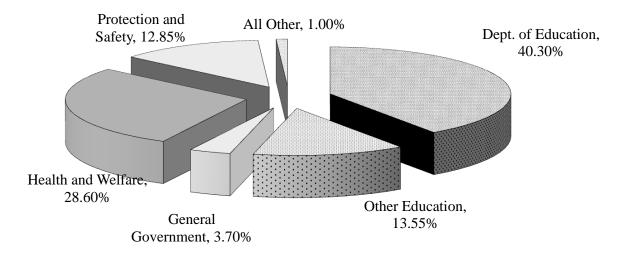
General Statistical Information

State Funding for Education5
Percent of Revenue by Year by Source6
Maintenance and Operation Fund Expenditures by Year7
Resident ADM History and Distribution8
Distribution of School Districts by ADM and Size9
State Summary of Number and Type of Public Schools10
Virtual Classroom Average Daily Membership (ADM)11
State Summary by Grade of Pupil Enrollment Districts Only12
State Summary by Grade of Pupil Enrollment Charters Only

State Funding for Education

The general fund appropriation for the State of Arizona in 2009-10 was \$7,853,172,200. The total for all education including the Board of Regents and Community colleges was \$4,229,184,200 or 53.85 percent of the total appropriation. The Department of Education was appropriated \$3,165,102,400 or 40.30 percent of the total. The graph below shows the percentage appropriated for other governmental functions. The majority of the general fund appropriation to the Department of Education is paid in basic and additional state aid to local school districts and charter schools.

SUMMARY OF APPROPRIATED FUNDS BY AGENCY FY 2009-10 - GENERAL FUND ONLY (*)



Total revenues available to school districts in FY 2000-01 through FY 2009-10 and the percentage by source are indicated on Page 6. The Total Revenues include School Plant, State and Federal Projects, Building Renewal, Deficiencies Correction and New Schools Facilities funds.

(*) Total may not add to 100% due to rounding

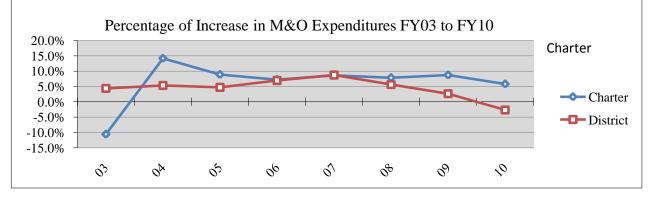
Percent Percent Percent Percent Percent Fiscal Year Total Revenues Federal State County Intermediate Local 2000-01 Districts 5,768,314,810 8.04% 47.28% 2.62% 0.00% 42.07% 2000-01 Dist Charter Schools 14,303,192 10.79% 30.19% 0.00% 0.44% 58.58% 2000-01 Board Charter Schools 256,027,668 6.02% 9.58% 82.68% 0.00% 1.72% 2000-01 Total 6,038,645,670 48.74% 2.50% 0.07% 40.58% 8.11% 2001-02 Districts 0.00% 6,137,028,912 7.86% 45.86% 3.02% 43.26% 2001-02 Dist Charter Schools 18,385,948 13.30% 36.08% 0.00% 0.03% 50.60% 2001-02 Board Charter Schools 359,307,227 11.54% 82.69% 0.00% 0.23% 5.55% 2001-02 Total 6,514,722,087 41.20% 8.08% 47.86% 2.85% 0.01% 2002-03 Districts 7,141,498,532 11.80% 0.00% 44.34% 2.35% 41.51% 2002-03 Charters 453,392,400 0.49% 6.16% 13.18% 80.17% 0.00% 2002-03 Total 7,594,890,932 2.21% 0.03% 39.04% 11.88% 46.48% 2003-04 Districts 7,224,652,807 13.02% 0.00% 40.49% 44.04% 2.45% 2003-04 Charters 505,219,581 82.49% 0.00% 0.21% 6.55% 10.76% 2003-04 Total 7,729,872,388 46.56% 2.29% 0.01% 38.27% 12.87% 2004-05 Districts 7,660,297,853 13.07% 44.71% 2.50% 0.00% 39.72% 2004-05 Charters 558,159,498 9.76% 83.12% 0.00% 0.41% 6.71% 2004-05 Total 8,218,457,351 12.82% 47.32% 2.33% 0.03% 37.50% 2005-06 Districts 8,215,816,676 13.29% 46.19% 2.46% 0.00% 38.06% 2005-06 Charters 608,147,358 9.46% 83.01% 0.00% 0.27% 7.25% 2005-06 Total 8,823,964,034 13.03% 48.72% 2.29% 0.02% 35.94% 2006-07 Districts 8,953,120,539 10.67% 0.05% 0.00% 40.52% 48.76% 2006-07 Charters 0.18% 6.91% 675,226,730 8.69% 84.22% 0.00% 2006-07 Total 9,628,347,269 0.01% 38.16% 10.53% 51.25% 0.05% 2007-08 Districts 9,232,916,095 10.60% 48.24% 0.06% 41.11% 0.36% 2007-08 Charters 734,708,174 85.93% 6.00% 7.71% 9,967,624,269 2007-08 Total 10.39% 51.02% 0.06% 0.03% 38.52% 2008-09 Districts 8,899,358,506 11.81% 44.03% 0.03% 44.13% 2008-09 Charters 792,071,084 8.10% 85.39% 0.22% 6.30% 2008-09 Total 9,691,429,590 11.51% 47.41% 0.02% 41.04% 0.03% 2009-10 Districts 8,904,402,861 17.81% 36.19% 2.70% 43.30% 2009-10 Charters 896,028,500 22.48% 71.09% 0.36% 6.09% 2009-10 Total 9,800,431,361 18.24% 39.38% 2.45% 0.03% 39.90%

Percent of Revenue by Year by Source

Maintenance and Operation Fund Expenditures by Year

The total expende	itures for Maintenance and Operation (M&O) for FY 2009-10 were
\$6,341,186,028.	This represents an increase of -1.7% over FY 2009-10 M&O expenditures.

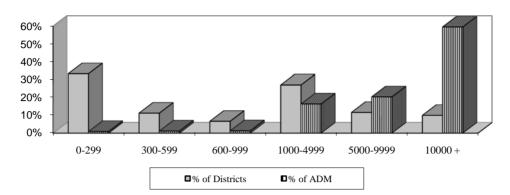
		Ĩ	Percent
Fiscal Year	M&O Expenditures	Dollar Increase	Increase
2000-01 Districts	3,664,278,673	212,841,598	5.8%
2000-01 Charters	244,722,431	81,973,373	33.5%
2000-01 Total	3,909,001,104	294,814,971	7.5%
2001-02 Districts	3,886,836,523	222,557,849	5.7%
2001-02 Charters	418,257,597	173,535,166	41.5%
2001-02 Total	4,305,094,120	396,093,015	9.2%
2002-03 Districts	4,064,089,759	177,253,236	4.4%
2002-03 Charters	378,167,574	-40,090,023	-10.6%
2002-03 Total	4,442,257,333	137,163,213	3.1%
2003-04 Districts	4,292,523,255	228,433,496	5.3%
2003-04 Charters	440,523,381	62,355,807	14.2%
2003-04 Total	4,733,046,636	290,789,303	6.1%
2004-05 Districts	4,504,002,723	211,479,468	4.7%
2004-05 Charters	483,444,837	42,921,456	8.9%
2004-05 Total	4,987,447,560	254,400,924	5.1%
2005-06 Districts	4,840,333,042	336,330,319	6.9%
2005-06 Charters	521,127,614	37,682,777	7.2%
2005-06 Total	5,361,460,656	374,013,096	7.0%
2006-07 Districts	5,303,756,195	463,423,153	8.7%
2006-07 Charters	570,205,005	49,077,391	8.6%
2006-07 Total	5,873,961,200	512,500,544	8.7%
2007-08 Districts	5,619,778,397	316,022,202	5.6%
2007-08 Charters	618,758,541	48,553,536	7.8%
2007-08 Total	6,238,536,938	364,575,738	5.8%
2008-09 Districts	5,772,157,121	152,378,724	2.6%
2008-09 Charters	677,867,164	59,108,623	8.7%
2008-09 Total	6,450,024,285	211,487,347	3.3%
2009-10 Districts	5,621,612,682	-150,544,439	-2.7%
2009-10 Charters	719,573,346	41,706,182	5.8%
2009-10 Total	6,341,186,028	-108,838,257	-1.7%



Resident ADM History and Distribution

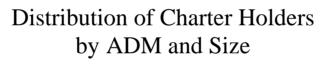
Fiscal Year	Preschool Disabled ADM	Elementary <u>ADM</u>	Secondary <u>ADM</u>	Total <u>ADM</u>	Percent <u>Change</u>
2001-02 Districts	2,982	585,525	229,026	817,533	
2001-02 Charter Schools	_,,	37,976	23,597	61,573	
2001-02 Total	2,982	623,501	252,623	879,106	
	,	,	,	,	
2002-03 Districts	2,889	599,181	237,983	840,053	
2002-03 Charter Schools		40,344	25,965	66,309	
2002-03 Total	2,889	639,525	263,948	906,362	3.10%
2003-04 Districts	3,440	606,036	249,547	859,023	
2003-04 Charter Schools		45,198	29,513	74,711	
2003-04 Total	3,440	651,234	279,060	933,734	3.02%
2004-05 Districts	3,794	,	263,179	887,379	
2004-05 Charter Schools		50,252	33,354	83,606	
2004-05 Total	3,794	670,658	296,533	970,985	3.99%
			272 002	010 500	
2005-06 Districts	4,036	,	273,903	913,580	
2005-06 Charter Schools		52,841	31,800	84,641	• • • • •
2005-06 Total	4,036	688,482	305,703	998,221	2.80%
2006 07 D: 4 : 4	4.042	647.004	292.040	025.015	
2006-07 Districts	4,042	647,824	283,949	935,815	
2006-07 Charter Schools	4.042	55,188	33,399	88,587	2 620/
2006-07 Total	4,042	703,012	317,348	1,024,401	2.62%
2007-08 Districts	4,159	654,000	292,957	951,117	
2007-08 Charter Schools	,	58,676	34,992	93,668	
2007-08 Total	4,159	712,676	327,949	1,044,785	1.99%
2008-09 Districts	8,718	641,351	294,268	944,337	
2008-09 Charter Schools		62,890	36,128	99,018	
2008-09 Total	8,718	704,241	330,396	1,043,355	-0.14%
2000 10 Districts	0 570	620 020	200 165	010 000	
2009-10 Districts	8,578	639,939 69,172	300,465	948,982	
2009-10 Charter Schools 2009-10 Total	0 570	,	37,710	106,882	1 200/
2009-10 10tal	8,578	709,111	338,175	1,055,864	1.20%

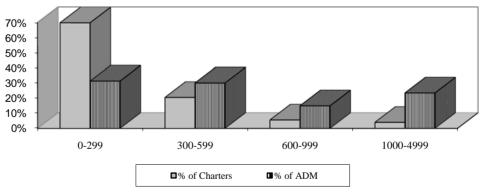
Distribution of School Districts by ADM and Size



Group	ADM	% of ADM	No. of Districts	% of Districts
0-299	8,901	0.9%	80	33.3%
300-599	11,299	1.2%	27	11.3%
600-999	12,426	1.3%	16	6.7%
1000-4999	154,579	16.4%	65	27.1%
5000-9999	192,289	20.4%	28	11.7%
10000 +	560,911	59.6%	24	10.0%
Total	940,404	100%	240	100%

The total district fall enrollment for FY2009-10 was 968,855. A breakdown of school district enrollment by racial and ethnic background is included on page 12.





Group	ADM	% of ADM	No. of Charters	% of Charters
0-299	33,553	31.4%	262	69.9%
300-599	32,168	30.1%	77	20.5%
600-999	16,009	15.0%	21	5.6%
1000-4999	25,151	23.5%	15	4.0%
5000+	-	0.0%	-	0.0%
Total	106,882	100%	375	100%

The total charter fall enrollment for FY2009-10 was 113,149. A breakdown of charter school enrollment by racial and ethnic background is included on page 13.

		Eleme	entary	High S	School		Un	ified			Charte	r Schools			Accom	modation	
							Elem.	High	Combined	Charter	Elem.	High	Combined		Elem.	High	Combined
County	TD*	Districts	Schools	Districts	Schools	Districts	Schools	Schools	Schools	Holders	Schools	Schools	Schools	Districts	Schools	Schools	Schools
Apache	0	4	4	0	0	7	25	9	0	2	0	0	2	0	0	0	0
Cochise	2	10	9	1	1	9	25	9	2	4	3	10	3	1	3	0	0
Coconino	1	1	1	0	0	6	26	8	2	10	1	11	8	1	0	3	1
Gila	0	3	4	0	0	5	15	7	0	3	1	1	2	1	0	2	1
Graham	1	2	2	0	0	4	10	5	1	3	1	7	3	0	0	0	0
Greenlee	1	1	1	0	0	3	3	2	1	0	0	0	0	0	0	0	0
La Paz	0	4	0	1	1	1	4	2	0	1	0	1	0	0	0	0	0
Maricopa	0	33	306	6	46	16	312	54	27	229	98	126	152	1	0	0	1
Mohave	0	7	4	1	2	5	18	2	4	8	3	7	7	0	0	0	0
Navajo	0	0	0	0	0	11	37	11	2	6	4	20	2	0	0	0	0
Pima	2	3	5	0	0	11	183	41	6	69	37	49	43	1	0	0	2
Pinal	0	8	25	2	5	8	39	10	1	8	4	16	4	1	1	1	0
Santa Cruz	0	3	1	1	1	2	13	3	0	4	1	0	3	1	0	0	1
Yavapai	2	10	8	1	1	9	31	10	1	22	9	17	18	1	0	1	0
Yuma	0	7	0	2	7	0	0	0	0	5	2	2	2	0	0	0	0
TOTAL	9	96	370	15	64	97	741	173	47	374	164	267	249	8	4	7	6

State Summary of Number and Type of Public Schools

Total Elementary Schools = 1279

Total High Schools = 511

Total Combined Schools = 302

Total Number of Schools/Sites = 2092

The three Combined Schools columns represent schools that serve students in one or more grades in both Elementary School grades (PS, KG & 1-8) and High School grades (9-12).

The above table includes charter Arizona Online Instruction (AOI) schools and district AOI schools.

This list excludes 13 Joint Technical Education Districts (JTEDs) and 6 District Sponsored Charter Holders. Additionally, 195 JTED sites are excluded. JTEDs operate satellite sites or programs on the campuses of their member districts as well as Centralized campuses throughout the JTED district. District Sponsored Charter sites are included in the district school counts above.

* Total number of transporting districts

Arizona Online Instruction Average Daily Membership (ADM) Fiscal Year 2009 - 2010 A.R.S. § 15 - 808 Arizona Online Instruction

Charter Holder	Portable Practical Educational Preparation, Inc. dba Arizona Virtual Academy	Sequoia Choice Schools, LLLP	Pinnacle Education - Tempe, Inc.	Primavera Technical Learning Center	Arizona Connections Academy Charter School, Inc.	Humantities and Sciences Academy of the United States, Inc.	Blueprint Education	
AOI School	Arizona Virtual Academy	Sequoia Choice School Arizona Distance Learning School	Pinnacle Virtual High School	Primavera - Online	Arizona Connections Academy	Humanities and Sciences Academy Arizona	Hope High School Online	Total
K - 3 Subtotal	1,107.67	124.31	0.00	0.00	217.87	0.00	0.00	1,449.85
K - 8 Subtotal	3,435.90	351.34	0.00	0.00	732.79	0.00	0.00	4,520.03
9 - 12 Subtotal	841.30	522.35	1,069.73	3,870.61	336.74	*	83.15	6,723.87
K-12 Subtotal	4,277.20	873.68	1,069.73	3,870.61	1,069.53	*	83.15	11,243.90
AOI Students	6369	1,421	5,137	11,215	1,705	104	288	26,239

District	Mesa Unified District	Deer Valley Unified District	Tempe Union High School District	Lake Havasu Unified District	Tucson Unified District	Marana Unified District	Peoria Unified School District	
_		Technology Assisted						
AOI School	Mesa Distance	Project Based			TUSD - Distance	Marana Distance		
	Learning Program	Instruction Program	ТАРВІ	Havasuonline	Learning Program	Learning	Peoria eCampus	Total
K - 3 Subtotal	44.56	0.00	0.00	0.00	0.00	1.05	0.00	45.61
K - 8 Subtotal	130.43	0.00	0.00	52.09	10.44	13.73	0.31	206.99
9 - 12 Subtotal	263.29	6.34	3.73	160.15	87.78	36.85	29.80	587.95
K-12 Subtotal	393.72	6.34	3.73	212.24	98.21	50.58	30.11	794.94
AOI Students	1,406	45	332	642	195	192	409	3,221

Total ADM: 12,038.84

Total Students: 29,460

* ADM was unavailable at time of publication.

A.R.S. §15-808 allows for the state board of education to select traditional public schools and the state board for charter schools to sponsor charter schools to be online course providers or online schools. Included here are the fundable ADM generated for each of the Arizona Online Instruction (AOI) schools as well as the total number of students enrolled throughout the entire year. ADM and enrollment counts reported here are also included in other district and charter reports.

State Summary by Grade of Pupil Enrollment Districts Only

FY 2009-10 Race/Ethnicity

Grade Level	White (Non - Hispanic)	Black (Non - Hispanic)	Hispanic	American Indian or Alaskan Native	Pacific Islander or Asian	Total State Enrollment
PSD^1	6,965	758	7,189	830	495	16,237
Kindergarten	29,949	3,930	33,403	4,166	2,242	73,690
Ungraded Elementary ²	64	16	79	4	3	166
Grade One	31,233	4,164	34,007	4,221	2,309	75,934
Grade Two	30,722	4,186	33,720	4,084	2,325	75,037
Grade Three	30,938	4,192	33,765	4,101	2,352	75,348
Grade Four	31,376	4,352	33,189	4,128	2,258	75,303
Grade Five	31,555	4,283	32,846	4,273	2,261	75,218
Grade Six	31,260	4,391	31,759	4,126	2,114	73,650
Grade Seven	32,040	4,323	31,674	4,092	2,151	74,280
Grade Eight	33,019	4,345	30,889	4,016	2,246	74,515
Total Elementary	289,121	38,940	302,520	38,041	20,756	689,378
Grade Nine	33,963	4,461	30,113	4,406	2,464	75,407
Grade Ten	33,522	4,412	28,318	4,219	2,369	72,840
Grade Eleven	31,766	3,992	24,611	3,949	2,225	66,543
Grade Twelve	31,640	3,848	23,133	4,042	2,024	64,687
Total Secondary	130,891	16,713	106,175	16,616	9,082	279,477
Grand Total	420,012	55,653	408,695	54,657	29,838	968,855

Additional Data:

Prior Year St	Resident Av	erage Daily M	Iembership f	or Districts ³	
FY2	008-09	FY20	08-09	FY20	09-10
		<u>40th Day</u>	<u>100th Day</u>	40th Day	<u>100th Day</u>
Elementary:	701,419	649,040	650,069	638,749	639,939
High School:	278,422	297,826	294,268	303,843	300,465
Total:	979,841	946,866	944,337	942,591	940,404 ⁴

¹ Preschool Children with Disabilities.

² Kindergarten age students with special education needs who receive full day instruction and services.

³Resident Average Daily Membership (including Preschool Disabled) as defined by A.R.S. § 15-902.

⁴ Detail pages in Volume II provide ADM for each district.

State Summary by Grade of Pupil Enrollment Charters Only

FY 2009-10 Race/Ethnicity

Grade Level	White (Non - Hispanic)	Black (Non - Hispanic)	Hispanic	American Indian or Alaskan Native		Total State Enrollment
Kindergarten	5,646	896	3,345	282	519	10,688
Grade One	5,292	781	2,941	238	442	9,694
Grade Two	4,889	712	2,671	219	391	8,882
Grade Three	4,731	673	2,599	224	384	8,611
Grade Four	4,649	661	2,403	196	325	8,234
Grade Five	4,378	620	2,274	227	338	7,837
Grade Six	4,622	647	2,335	226	366	8,196
Grade Seven	4,160	565	2,272	309	312	7,618
Grade Eight	4,139	527	2,143	334	262	7,405
Total Elementary	42,506	6,082	22,983	2,255	3,339	77,165
Grade Nine	2,940	347	2,329	322	164	6,102
Grade Ten	3,095	455	3,010	427	133	7,120
Grade Eleven	3,525	607	3,794	458	166	8,550
Grade Twelve	4,685	1,124	7,375	802	226	14,212
Total Secondary	14,245	2,533	16,508	2,009	689	35,984
Grand Total	56,751	8,615	39,491	4,264	4,028	113,149

Additional Data:

Prior Year State	Resident Av	Resident Average Daily Membership for Charter Scl					
FY2008	8-09	FY20	08-09	FY20	09-10		
		40th Day	<u>100th Day</u>	<u>40th Day</u>	<u>100th Day</u>		
Elementary:	67,503	62,602	62,890	69,240	69,172		
High School:	34,877	36,751	36,128	37,834	37,710		
Total:	102,380	99,354	99,018	107,074	106,882 ²		

¹Resident Average Daily Membership as defined by A.R.S. § 15-902.

² Detail pages in Volume II provide ADM for each charter school.

Arizona Department of Education

Financial Services State Funds	
Financial Services Federal–Grants In Aid	
Financial Services Other Funds	
Annual Financial Report of the County School Superintendents	
ASDB and ASH State Aid Payment Summary	
ASDB Summary of Financial Data	
Residential Treatment Centers State Aid Payment Summary	
Food Service Program Information	
Arizona School Districts State Summary of Financial Data	
Arizona Charter Schools State Summary of Financial Data	
Definitions for Per Pupil Expenditure Amounts	
Current Expenditures by Type of District and Charter Schools	
Current Expenditures for Districts	I-1
Current Expenditures for Charter Schools	II-1
Expenditures by Fund for Districts	III-1
Expenditures by Project for Charter Schools	IV-1

	State Appropriations		Current Year's			
	and Proposition 301 Funds	Carryover Amount	Appropriation & Refunds	Total Available	Personal Services	Employee Related
	·	Amount	a norminas	Available	Cervices	Kelatea
	OFFICE OF THE SUPERINTENDENT	1	a	a	0.444.005	
1	General Services Administration		6,100,047	6,100,047	3,114,305	1,391,101
2	State Board of Education		539,420	539,420	136,196	57,833
3	Certification Investigations		353,726	353,726	181,370	69,223
4	Teacher Certification Fund		1,796,982	1,796,982	1,044,792	387,777
5	TOTAL OFFICE OF THE SUPERINTENDENT		8,790,175	8,790,175	4,476,664	1,905,935
	ASSISTANCE TO SCHOOLS					
	Statutory Formula Programs					
6	Basic State Aid		2,233,269,457	2,233,269,457		
7	Basic State Aid-Deferred Payment		602,627,700	602,627,700		
8	Basic State Aid-Reduced Apportionment		886,200	886,200		
9	Additional State Aid		231,187,643	231,187,643		
10	Other State Aid to Districts		983,900	983,900		
11	Operating Lump Sum		1,735,325	1,735,325	956,717	443,657
12	Special Education Fund	1,119,011	35,242,655	36,361,666		9,667
13	TOTAL STATUTORY FORMULA PROGRAMS	1,119,011	3,105,932,880	3,107,051,891	956,717	453,324
	Non Formula Programs					
14	Achievement Testing		5,568,382	5,568,382	105,992	51,243
15	Adult Education		1,698,735	1,698,735	68,636	31,719
16	Aims Intervention - Dropout Prevention		2,035,943	2,035,943		
17	Chemical Abuse		238,543	238,543	57,620	34,744
18	English Language Acquisition Services	793,576	4,121,016	4,914,592	626,976	359,675
19	English Learner Compensatory Instruction	21,962	4,863,991	4,885,953		
20	English Learner Classroom	21,992		21,992		
21	English Learner Instruction					
22	English Learner Materials & Supplies	1,805		1,805		
23	English Learner-Teacher Reimbursement	487,132		487,132		0
24	Structured English Immersion	328,987	8,793,837	9,122,824		
25	Family Literacy Program		360,242	360,242		
26	Gifted Support		726,809	726,809	55,600	21,718
27	Non-Formula Operating Lump Sum		789,464	789,464	365,764	132,571
28	Reading First Initiative	90,460	7,012	97,472		
29	Safe Schools Program	109,185	5,210,387	5,319,572	110,445	51,110
30	State Block Grant for Early Childhood		6,515,619	6,515,619	51,939	23,165
31	State Bock Grant for Vocational Education		11,503,942	11,503,942	1,324,926	596,484
32	Vocational Education Extended Year		238,472	238,472		
33	TOTAL NON FORMULA PROGRAMS	1,855,097	52,672,394	54,527,491	2,767,896	1,302,428
	Other Funds					
34	American Competitive Project	3,143		3,143		
35	Assistance for Education Donations	280,796	88,155	368,951		
36	Character Education Special Plate Fund	11,886	43,904	55,790		
37	Golden Rule Special Plate Fund	13,610	153,238	166,848		
38	Instructional Improvement Fund	11,213,973	38,344,335	49,558,308		
39	Permanent State Common School Fund		16,269,378	16,269,378		

Professional and Outside Services	Travel In State	Travel Out State	Other Operating Expenses	Capital Equip. & Software	Assistance to Educational Institutions	Total Expenditures	Year-End Balance	Carry Forward
UCI VICES	Otale	Otate	LApenses	Gonware	mattutiona	Experiances	Dalance	Torward
256,253	9,429	666	1,328,292			6,100,047		
184,363	3,423	2,405	158,623			539,420		
6,101		2,400	97,031			353,726		
20,357	10,141		333,915			1,796,982		
467,074	19,570	3,071	1,917,861			8,790,175		
				I				
					2,229,249,414	2,229,249,414	4,020,043	
					600,255,933	600,255,933	2,371,767	
					223,200,000	200,200,000	886,200	
					231,187,643	231,187,643		
					734,395	734,395	249,505	
32,905	2,645		299,402			1,735,325	- ,	
	,		486		32,602,748	32,612,901		3,748,765
32,905	2,645		299,888		3,094,030,133	3,095,775,611	7,527,515	3,748,765
5 000 070			74 470			5 500 000		
5,336,976	4 700		74,172		4 5 40 400	5,568,382		
39,101	1,736		11,350		1,546,192	1,698,735		
	505		44 500		2,035,943	2,035,943		
3,438,077	565 7,551		11,523 103,038		134,091	238,543		379,275
3,436,077	7,001		103,038		4,879,485	4,535,317 4,879,485		6,468
					-89,514	-89,514		111,506
113,750					-590,963	-477,213		477,213
101,128			39		-99,434	1,734		71
118	2,887		6,637		-199,985	-190,343		677,475
	_,		-,		8,876,805	8,876,805		246,019
					360,242	360,242		,
	3,683		5,536		640,272	726,809		
716	550		289,863			789,464		
								97,472
			21,245		3,845,289	4,028,089		1,291,483
	688		8,636		6,431,191	6,515,619		
84,071	8,485		344,935		9,145,042	11,503,942		
					238,472	238,472		
9,113,938	26,145		876,974		37,153,129	51,240,510		3,286,981
	300		2,003			2,303		840
			_,			_,		368,951
44,230						44,230		11,560
151,633			500			152,133		14,715
					38,843,982	38,843,982		10,714,326
					16,269,378	16,269,378		

	State Appropriations		Current Year's				
	and	Carryover	Appropriation	Total	Personal	Employee	
	Proposition 301 Funds	Amount	& Refunds	Available	Services	Related	
	Proposition 301						
1	Achievement Testing	2,210,002	4,670,200	6,880,202			
2	Additional School Days	14,680,083	86,280,500	100,960,583			
3	Character Education	186,606	200,000	386,606			
4	Classroom Site Fund	50,349,323	245,905,546	296,254,868			
5	Failing School Tutoring Fund	1,248,261	1,501,566	2,749,827	8,588	5,215	
6	School Accountability	3,958,923	2,329,800	6,288,723	1,173,377	405,006	
7	School Safety	795,954	7,800,000	8,595,954	47,401	10,091	
8	TOTAL PROPOSITION 301	73,429,152	348,687,612	422,116,764	1,229,366	420,311	
9	TOTAL STATE FUNDS	87,926,669	3,570,982,070	3,658,908,739	9,430,643	4,081,999	

Professional and Outside Services	Travel In State	Travel Out State	Other Operating Expenses	Capital Equip. & Software	Assistance to Educational Institutions	Total Expenditures	Year-End Balance	Carry Forward
1,669,600			204			1,669,804		5,210,398
					100,960,583	100,960,583		
					129,763	129,763		256,843
					276,798,583	276,798,583		19,456,285
755,070	30		137		630,200	1,399,241		1,350,586
423,729	20,646	36	919,589		1,465,475	4,407,858		1,880,865
784,584			2,791		7,719,570	8,564,436		31,518
3,632,983	20,677	36	922,721		387,704,174	393,930,268		28,186,496
13,442,763	69,335	3,107	4,019,947		3,574,000,796	3,605,048,590	7,527,515	46,332,634

	FEDERAL FUNDS	CFDA #	Beginning Balance	Grants & Projects Awarded	Refunds & Misc. Revenue	Total Available	Personal Services	Employee Related
			Balanco	, indiada	novonuo	, trancisio	00111000	Rolatou
	TITLE 1 - IMPROVING THE ACADEMIC ACH	IEVEME	NT OF THE DISAD	VANTAGED				
	Improving Basic Programs (I-A)	84.010	106,471,953	290,541,120	263,226	397,276,299	1,748,111	635,84
	School Improvement Grants (I-A)	84.377	3,593,242	10,754,978	268,569	14,616,789	475,269	163,11
	Reading First (I-B-2)	84.357	10,833,909		68,385	10,902,294	533,741	214,27
	Goodling Even Start Family Literacy (I-B-3)	84.213	182,414	1,194,563	6,742	1,383,719	39,109	12,85
	Education of Migratory Children (I-C)	84.011	6,863,429	7,040,258	16,136	13,919,822	186,921	73,72
	Migrant Education Coordination Program (I-C)	84.144	0,000, 120	40.474		40,474		,
	Prev & Intrvn for Neg/Deling/At-Risk Youth (I-D)	84.013	1,971,865	1,376,531		3,348,396	7,173	2,61
	Advanced Placement Test Fee Prog (I-G)	84.330	360,920	.,		360,920		2,01
	Advanced Placement Incentive Prog (I-G)	84.330	1,962		22	1,984		
)	School Dropout Prevention Prog (I-H)	84.360	195,584		2,818	198,401	12,837	2,56
,	TOTAL TITLE I	04.000	130,475,278	310,947,924	625,896	442,049,098	3,003,161	1,105,00
2	TITLE II - PREPARING & TRAINING HIGH Q Improving Teacher Quality (II-A)	UALITY 1 84.367	24,504,697	NCIPALS 48,079,652	43,305	72,627,654	757,633	257,71
					43,305		151,033	257,71
5	Improving Teacher Quality-Partner Grant (II-A) Math & Science Partnerships (II-B)	84.367 84.366	1,663,004	1,282,807	22,333	2,945,811	117,513	41,56
ŀ	Transition to Teaching (II-C-1-B)	84.350	807,584	3,954,015	22,333	8,744,519 1,289,456	165,693	33,17
5	Statewide Data Systems (II, section 208)			481,872			,	
;	Enhancing Ed through Technology (II-D-1)	84.372 84.318	1,344,524	5,064,080	6.250	1,344,524	48,900 98,058	10,26
3	TOTAL TITLE II	04.310	2,080,569 35,168,549	58,862,426	6,350 71,988	7,150,999 94,102,963	1,187,797	37,35
'			55,100,545	30,002,420	71,300	34,102,303	1,107,737	500,01
	English Language Acquisition (III-A)	84.365	14.776.598	24,900,489	10.625	39.687.712	9/1.466	333.8
)	English Language Acquisition (III-A) TITLE IV - 21st CENTURY SCHOOLS	84.365	14,776,598	24,900,489	10,625	39,687,712	971,466	333,80
			14,776,598	3,765,874	76,951	4,005,369	136,399	
)	TITLE IV - 21st CENTURY SCHOOLS				· · · · ·			50,80
	TITLE IV - 21st CENTURY SCHOOLS Safe & Drug Free Schools & Communities (IV-A-	84.186	162,544		· · · · ·	4,005,369	136,399	50,80
	TITLE IV - 21st CENTURY SCHOOLS Safe & Drug Free Schools & Communities (IV-A- Data Infrastructure Project (IV-A-2)	84.186 84.184	162,544 43,811	3,765,874	76,951	4,005,369 43,811	136,399 24,050	50,80 3,61 190,79
)	TITLE IV - 21st CENTURY SCHOOLS Safe & Drug Free Schools & Communities (IV-A- Data Infrastructure Project (IV-A-2) 21st Century Community Learning Ctrs (IV-B) TOTAL TITLE IV	84.186 84.184 84.287	162,544 43,811 18,061,059 18,267,415	3,765,874 20,486,060 24,251,934	76,951	4,005,369 43,811 38,860,068	136,399 24,050 551,988	50,80 3,61 190,79
) 2 3	TITLE IV - 21st CENTURY SCHOOLS Safe & Drug Free Schools & Communities (IV-A- Data Infrastructure Project (IV-A-2) 21st Century Community Learning Ctrs (IV-B) TOTAL TITLE IV TITLE V - PROMOTING INFORMED PARENT	84.186 84.184 84.287	162,544 43,811 18,061,059 18,267,415	3,765,874 20,486,060 24,251,934 /E PROGRAMS	76,951	4,005,369 43,811 38,860,068 42,909,248	136,399 24,050 551,988 712,437	50,80 3,61 190,79 245,21
) 2 3	TITLE IV - 21st CENTURY SCHOOLS Safe & Drug Free Schools & Communities (IV-A- Data Infrastructure Project (IV-A-2) 21st Century Community Learning Ctrs (IV-B) TOTAL TITLE IV TITLE V - PROMOTING INFORMED PARENT Charter Schools Incentive Grant (V-B)	84.186 84.184 84.287 AL CHO 84.282	162,544 43,811 18,061,059 18,267,415 ICE & INNOVATIV	3,765,874 20,486,060 24,251,934	76,951 312,949 389,900	4,005,369 43,811 38,860,068 42,909,248 14,024,105	136,399 24,050 551,988 712,437 67,565	50,80 3,61 190,79 245,21 23,34
	TITLE IV - 21st CENTURY SCHOOLS Safe & Drug Free Schools & Communities (IV-A-Data Infrastructure Project (IV-A-2) 21st Century Community Learning Ctrs (IV-B) TOTAL TITLE IV TITLE V - PROMOTING INFORMED PARENT Charter Schools Incentive Grant (V-B) Innovation Education ProgramsS (V-A)	84.186 84.184 84.287	162,544 43,811 18,061,059 18,267,415 ICE & INNOVATIV 274,644	3,765,874 20,486,060 24,251,934 /E PROGRAMS 14,024,105	76,951 312,949 389,900 28,769	4,005,369 43,811 38,860,068 42,909,248 14,024,105 303,412	136,399 24,050 551,988 712,437 67,565 15,683	50,80 3,61 190,79 245,21 23,34 6,81
) 2 3	TITLE IV - 21st CENTURY SCHOOLS Safe & Drug Free Schools & Communities (IV-A- Data Infrastructure Project (IV-A-2) 21st Century Community Learning Ctrs (IV-B) TOTAL TITLE IV TITLE V - PROMOTING INFORMED PARENT Charter Schools Incentive Grant (V-B)	84.186 84.184 84.287 AL CHO 84.282	162,544 43,811 18,061,059 18,267,415 ICE & INNOVATIV	3,765,874 20,486,060 24,251,934 /E PROGRAMS	76,951 312,949 389,900	4,005,369 43,811 38,860,068 42,909,248 14,024,105	136,399 24,050 551,988 712,437 67,565	50,80 3,61 190,79 245,21 23,34 6,81
0 1 2 3 4 5 6	TITLE IV - 21st CENTURY SCHOOLS Safe & Drug Free Schools & Communities (IV-A- Data Infrastructure Project (IV-A-2) 21st Century Community Learning Ctrs (IV-B) TOTAL TITLE IV TITLE V - PROMOTING INFORMED PARENT Charter Schools Incentive Grant (V-B) Innovation Education ProgramsS (V-A) TOTAL TITLE V TITLE VI- FLEXIBILITY & ACCOUNTABILITY	84.186 84.184 84.287 FAL CHO 84.282 84.298	162,544 43,811 18,061,059 18,267,415 ICE & INNOVATIV 274,644 274,644	3,765,874 20,486,060 24,251,934 /E PROGRAMS 14,024,105 14,024,105	76,951 312,949 389,900 28,769	4,005,369 43,811 38,860,068 42,909,248 14,024,105 303,412 14,327,517	136,399 24,050 551,988 712,437 67,565 15,683 83,248	50,80 3,61 190,79 245,21 23,34 6,81 30,15
	TITLE IV - 21st CENTURY SCHOOLS Safe & Drug Free Schools & Communities (IV-A-Data Infrastructure Project (IV-A-2) 21st Century Community Learning Ctrs (IV-B) TOTAL TITLE IV TITLE V - PROMOTING INFORMED PARENT Charter Schools Incentive Grant (V-B) Innovation Education ProgramsS (V-A) TOTAL TITLE V TITLE VI- FLEXIBILITY & ACCOUNTABILITY Grants for State Assessments (VI-A-1)	84.186 84.184 84.287 84.287 84.282 84.298 84.298 84.369	162,544 43,811 18,061,059 18,267,415 ICE & INNOVATIV 274,644 274,644 12,793,470	3,765,874 20,486,060 24,251,934 /E PROGRAMS 14,024,105	76,951 312,949 389,900 28,769 28,769	4,005,369 43,811 38,860,068 42,909,248 14,024,105 303,412 14,327,517 21,119,851	136,399 24,050 551,988 712,437 67,565 15,683	50,80 3,61 190,79 245,21 23,34 6,81 30,15
	TITLE IV - 21st CENTURY SCHOOLS Safe & Drug Free Schools & Communities (IV-A- Data Infrastructure Project (IV-A-2) 21st Century Community Learning Ctrs (IV-B) TOTAL TITLE IV TITLE V - PROMOTING INFORMED PARENT Charter Schools Incentive Grant (V-B) Innovation Education ProgramsS (V-A) TOTAL TITLE V TITLE VI- FLEXIBILITY & ACCOUNTABILITY	84.186 84.184 84.287 84.287 84.282 84.298 84.298 84.369	162,544 43,811 18,061,059 18,267,415 ICE & INNOVATIV 274,644 274,644 12,793,470 822,193	3,765,874 20,486,060 24,251,934 /E PROGRAMS 14,024,105 14,024,105 8,326,381	76,951 312,949 389,900 28,769 28,769 28,769	4,005,369 43,811 38,860,068 42,909,248 14,024,105 303,412 14,327,517 21,119,851 827,989	136,399 24,050 551,988 712,437 67,565 15,683 83,248 707,028	50,80 3,61 190,79 245,21 23,34 6,81 30,15
0 1 2 3 4 5 6 7 3	TITLE IV - 21st CENTURY SCHOOLS Safe & Drug Free Schools & Communities (IV-A-Data Infrastructure Project (IV-A-2) 21st Century Community Learning Ctrs (IV-B) TOTAL TITLE IV TITLE V - PROMOTING INFORMED PARENT Charter Schools Incentive Grant (V-B) Innovation Education ProgramsS (V-A) TOTAL TITLE V TITLE VI- FLEXIBILITY & ACCOUNTABILITY Grants for State Assessments (VI-A-1)	84.186 84.184 84.287 84.287 84.282 84.298 84.298 84.369	162,544 43,811 18,061,059 18,267,415 ICE & INNOVATIV 274,644 274,644 12,793,470	3,765,874 20,486,060 24,251,934 /E PROGRAMS 14,024,105 14,024,105	76,951 312,949 389,900 28,769 28,769	4,005,369 43,811 38,860,068 42,909,248 14,024,105 303,412 14,327,517 21,119,851	136,399 24,050 551,988 712,437 67,565 15,683 83,248	333,80 50,80 3,61 190,79 245,21 23,34 6,81 30,15 241,79 241,79
0 1 2 3 4 5 6 7 3	TITLE IV - 21st CENTURY SCHOOLS Safe & Drug Free Schools & Communities (IV-A-Data Infrastructure Project (IV-A-2) 21st Century Community Learning Ctrs (IV-B) TOTAL TITLE IV TITLE V - PROMOTING INFORMED PARENT Charter Schools Incentive Grant (V-B) Innovation Education ProgramsS (V-A) TOTAL TITLE V TITLE VI- FLEXIBILITY & ACCOUNTABILITY Grants for State Assessments (VI-A-1) Rural Educ Inity: Rural & Low-Incme Schls (VI-B)	84.186 84.184 84.287 AL CHO 84.282 84.298 84.298 84.369 84.358	162,544 43,811 18,061,059 18,267,415 ICE & INNOVATIV 274,644 274,644 274,644 12,793,470 822,193 13,615,663	3,765,874 20,486,060 24,251,934 /E PROGRAMS 14,024,105 14,024,105 8,326,381	76,951 312,949 389,900 28,769 28,769 28,769	4,005,369 43,811 38,860,068 42,909,248 14,024,105 303,412 14,327,517 21,119,851 827,989	136,399 24,050 551,988 712,437 67,565 15,683 83,248 707,028	50,80 3,61 190,79 245,21 23,34 6,81 30,15 241,79
	TITLE IV - 21st CENTURY SCHOOLS Safe & Drug Free Schools & Communities (IV-A-Data Infrastructure Project (IV-A-2) 21st Century Community Learning Ctrs (IV-B) TOTAL TITLE IV TITLE V - PROMOTING INFORMED PARENT Charter Schools Incentive Grant (V-B) Innovation Education ProgramsS (V-A) TOTAL TITLE V TITLE VI- FLEXIBILITY & ACCOUNTABILITY Grants for State Assessments (VI-A-1) Rural Educ Inity: Rural & Low-Incme Schls (VI-B-TOTAL TITLE VI TITLE X - PART C- MCKINNEY HOMELESS	84.186 84.184 84.287 AL CHO 84.282 84.298 84.369 84.358 EDUCAT	162,544 43,811 18,061,059 18,267,415 ICE & INNOVATIV 274,644 274,644 274,644 12,793,470 822,193 13,615,663 ION	3,765,874 20,486,060 24,251,934 /E PROGRAMS 14,024,105 14,024,105 8,326,381 8,326,381	76,951 312,949 389,900 28,769 28,769 28,769 5,796 5,796	4,005,369 43,811 38,860,068 42,909,248 14,024,105 303,412 14,327,517 21,119,851 827,989 21,947,840	136,399 24,050 551,988 712,437 67,565 15,683 83,248 707,028 707,028	50,80 3,61 190,79 245,21 23,34 6,81 30,15 241,79 241,79
0 1 2 3 4 5 6 7 8 9	TITLE IV - 21st CENTURY SCHOOLS Safe & Drug Free Schools & Communities (IV-A-Data Infrastructure Project (IV-A-2) 21st Century Community Learning Ctrs (IV-B) TOTAL TITLE IV TITLE V - PROMOTING INFORMED PARENT Charter Schools Incentive Grant (V-B) Innovation Education ProgramsS (V-A) TOTAL TITLE V TITLE VI- FLEXIBILITY & ACCOUNTABILITY Grants for State Assessments (VI-A-1) Rural Educ Inity: Rural & Low-Incme Schls (VI-B)	84.186 84.184 84.287 AL CHO 84.282 84.298 84.298 84.369 84.358	162,544 43,811 18,061,059 18,267,415 ICE & INNOVATIV 274,644 274,644 274,644 12,793,470 822,193 13,615,663	3,765,874 20,486,060 24,251,934 /E PROGRAMS 14,024,105 14,024,105 8,326,381	76,951 312,949 389,900 28,769 28,769 28,769	4,005,369 43,811 38,860,068 42,909,248 14,024,105 303,412 14,327,517 21,119,851 827,989	136,399 24,050 551,988 712,437 67,565 15,683 83,248 707,028	50,80 3,61 190,79 245,21 23,34 6,81 30,15 241,79
	TITLE IV - 21st CENTURY SCHOOLS Safe & Drug Free Schools & Communities (IV-A-Data Infrastructure Project (IV-A-2) 21st Century Community Learning Ctrs (IV-B) TOTAL TITLE IV TITLE V - PROMOTING INFORMED PARENT Charter Schools Incentive Grant (V-B) Innovation Education ProgramsS (V-A) TOTAL TITLE V TITLE VI- FLEXIBILITY & ACCOUNTABILITY Grants for State Assessments (VI-A-1) Rural Educ Inity: Rural & Low-Incme Schls (VI-B-TOTAL TITLE VI TITLE X - PART C- MCKINNEY HOMELESS	84.186 84.184 84.287 AL CHO 84.282 84.298 84.369 84.358 EDUCAT	162,544 43,811 18,061,059 18,267,415 ICE & INNOVATIV 274,644 274,644 274,644 12,793,470 822,193 13,615,663 ION	3,765,874 20,486,060 24,251,934 /E PROGRAMS 14,024,105 14,024,105 8,326,381 8,326,381	76,951 312,949 389,900 28,769 28,769 28,769 5,796 5,796	4,005,369 43,811 38,860,068 42,909,248 14,024,105 303,412 14,327,517 21,119,851 827,989 21,947,840	136,399 24,050 551,988 712,437 67,565 15,683 83,248 707,028 707,028	50,80 3,61 190,79 245,21 23,34 6,81 30,15 241,79 241,79
) 2 3 3 4 5 5 5 7 3 9)	TITLE IV - 21st CENTURY SCHOOLS Safe & Drug Free Schools & Communities (IV-A-Data Infrastructure Project (IV-A-2) 21st Century Community Learning Ctrs (IV-B) TOTAL TITLE IV TITLE V - PROMOTING INFORMED PARENT Charter Schools Incentive Grant (V-B) Innovation Education ProgramsS (V-A) TOTAL TITLE V TITLE VI- FLEXIBILITY & ACCOUNTABILITY Grants for State Assessments (VI-A-1) Rural Educ Inity: Rural & Low-Incme Schls (VI-B-TOTAL TITLE VI TITLE X - PART C- MCKINNEY HOMELESS Homeless Children & Youth	84.186 84.184 84.287 AL CHO 84.282 84.298 84.369 84.358 EDUCAT	162,544 43,811 18,061,059 18,267,415 ICE & INNOVATIV 274,644 274,644 274,644 12,793,470 822,193 13,615,663 ION	3,765,874 20,486,060 24,251,934 /E PROGRAMS 14,024,105 14,024,105 8,326,381 8,326,381	76,951 312,949 389,900 28,769 28,769 28,769 5,796 5,796	4,005,369 43,811 38,860,068 42,909,248 14,024,105 303,412 14,327,517 21,119,851 827,989 21,947,840	136,399 24,050 551,988 712,437 67,565 15,683 83,248 707,028 707,028	50,80 3,61 190,79 245,21 23,34 6,81 30,15 241,79 241,79
) 2 3 3 3 3)	TITLE IV - 21st CENTURY SCHOOLS Safe & Drug Free Schools & Communities (IV-A-Data Infrastructure Project (IV-A-2) 21st Century Community Learning Ctrs (IV-B) TOTAL TITLE IV TITLE V - PROMOTING INFORMED PARENT Charter Schools Incentive Grant (V-B) Innovation Education ProgramsS (V-A) TOTAL TITLE V TITLE VI- FLEXIBILITY & ACCOUNTABILITY Grants for State Assessments (VI-A-1) Rural Educ Inity: Rural & Low-Incme Schls (VI-B-TOTAL TITLE VI TITLE X - PART C- MCKINNEY HOMELESS Homeless Children & Youth	84.186 84.184 84.287 84.287 84.282 84.298 84.358 84.358 84.358 84.358	162,544 43,811 18,061,059 18,267,415 ICE & INNOVATIV 274,644 274,644 274,644 12,793,470 822,193 13,615,663 ION 861,903	3,765,874 20,486,060 24,251,934 /E PROGRAMS 14,024,105 14,024,105 8,326,381 8,326,381	76,951 312,949 389,900 28,769 28,769 28,769 28,769 3,427	4,005,369 43,811 38,860,068 42,909,248 14,024,105 303,412 14,327,517 21,119,851 827,989 21,947,840 2,360,316	136,399 24,050 551,988 712,437 67,565 15,683 83,248 707,028 707,028	50,80 3,61 190,79 245,21 23,34 6,81 30,15 241,79 241,79
) 22 33 + 4 5 5 5 5 7 33 9)	TITLE IV - 21st CENTURY SCHOOLS Safe & Drug Free Schools & Communities (IV-A- Data Infrastructure Project (IV-A-2) 21st Century Community Learning Ctrs (IV-B) TOTAL TITLE IV TITLE V - PROMOTING INFORMED PARENT Charter Schools Incentive Grant (V-B) Innovation Education ProgramsS (V-A) TOTAL TITLE V TITLE VI- FLEXIBILITY & ACCOUNTABILITY Grants for State Assessments (VI-A-1) Rural Educ Inity: Rural & Low-Incme Schls (VI-B- TOTAL TITLE VI TITLE X - PART C- MCKINNEY HOMELESS Homeless Children & Youth ARRA, RECOVERY ACT Child Nutrition, Recovery Act Workforce Investment Act, Recovery Act Education Technology Recovery Act	84.186 84.184 84.287 AL CHO 84.282 84.298 84.358 84.358 84.358 EDUCAT 84.196	162,544 43,811 18,061,059 18,267,415 ICE & INNOVATIV 274,644 274,644 274,644 12,793,470 822,193 13,615,663 ION 861,903	3,765,874 20,486,060 24,251,934 /E PROGRAMS 14,024,105 14,024,105 8,326,381 8,326,381 1,494,986	76,951 312,949 389,900 28,769 28,769 28,769 28,769 3,427	4,005,369 43,811 38,860,068 42,909,248 14,024,105 303,412 14,327,517 21,119,851 827,989 21,947,840 2,360,316 2,360,316 2,208,979 555,490 12,454,386	136,399 24,050 551,988 712,437 67,565 15,683 83,248 707,028 707,028	50,80 3,61 190,79 245,21 23,34 6,81 30,15 241,79 241,79 241,79 32,23
) 22 33 4 5 5 5 7 3 9)	TITLE IV - 21st CENTURY SCHOOLS Safe & Drug Free Schools & Communities (IV-A-Data Infrastructure Project (IV-A-2) 21st Century Community Learning Ctrs (IV-B) TOTAL TITLE IV TITLE V - PROMOTING INFORMED PARENT Charter Schools Incentive Grant (V-B) Innovation Education ProgramsS (V-A) TOTAL TITLE V TITLE VI- FLEXIBILITY & ACCOUNTABILITY Grants for State Assessments (VI-A-1) Rural Educ Inity: Rural & Low-Incme Schls (VI-B-TOTAL TITLE VI TITLE X - PART C- MCKINNEY HOMELESS Homeless Children & Youth ARRA, RECOVERY ACT Child Nutrition, Recovery Act	84.186 84.184 84.287 AL CHO 84.282 84.298 84.358 84.358 84.358 84.358 10.579 17.258	162,544 43,811 18,061,059 18,267,415 ICE & INNOVATIV 274,644 274,644 274,644 12,793,470 822,193 13,615,663 ION 861,903	3,765,874 20,486,060 24,251,934 /E PROGRAMS 14,024,105 14,024,105 8,326,381 8,326,381 1,494,986 1,494,986	76,951 312,949 389,900 28,769 28,769 28,769 28,769 3,427	4,005,369 43,811 38,860,068 42,909,248 14,024,105 303,412 14,327,517 21,119,851 827,989 21,947,840 2,360,316 2,360,316	136,399 24,050 551,988 712,437 67,565 15,683 83,248 707,028 707,028 102,665	50,80 3,61 190,79 245,21 23,32 6,81 30,15 241,79 241,79 241,79 241,79
	TITLE IV - 21st CENTURY SCHOOLS Safe & Drug Free Schools & Communities (IV-A- Data Infrastructure Project (IV-A-2) 21st Century Community Learning Ctrs (IV-B) TOTAL TITLE IV TITLE V - PROMOTING INFORMED PARENT Charter Schools Incentive Grant (V-B) Innovation Education ProgramsS (V-A) TOTAL TITLE V TITLE VI- FLEXIBILITY & ACCOUNTABILITY Grants for State Assessments (VI-A-1) Rural Educ Inity: Rural & Low-Incme Schls (VI-B- TOTAL TITLE VI TITLE X - PART C- MCKINNEY HOMELESS Homeless Children & Youth ARRA, RECOVERY ACT Child Nutrition, Recovery Act Workforce Investment Act, Recovery Act Education Technology Recovery Act	84.186 84.184 84.287 84.287 84.282 84.298 84.358 84.358 84.358 84.358 10.579 17.258 84.386	162,544 43,811 18,061,059 18,267,415 ICE & INNOVATIV 274,644 274,644 274,644 12,793,470 822,193 13,615,663 ION 861,903	3,765,874 20,486,060 24,251,934 /E PROGRAMS 14,024,105 14,024,105 8,326,381 8,326,381 1,494,986 1,494,986	76,951 312,949 389,900 28,769 28,769 28,769 28,769 3,427	4,005,369 43,811 38,860,068 42,909,248 14,024,105 303,412 14,327,517 21,119,851 827,989 21,947,840 2,360,316 2,208,979 555,490 12,454,386 1,618,216 59,166,486	136,399 24,050 551,988 712,437 67,565 15,683 83,248 707,028 707,028 102,665	50,80 3,61 190,79 245,21 23,34 6,81 30,15 241,79 241,79 241,79 32,23 32,23
00 1 2 2 3 3 4 4 5 6 6 7 7 8 9 9 0 0 1 2 2 3 4 4 5	TITLE IV - 21st CENTURY SCHOOLS Safe & Drug Free Schools & Communities (IV-A-Data Infrastructure Project (IV-A-2) 21st Century Community Learning Ctrs (IV-B) TOTAL TITLE IV TITLE V - PROMOTING INFORMED PARENT Charter Schools Incentive Grant (V-B) Innovation Education ProgramsS (V-A) TOTAL TITLE V TITLE VI- FLEXIBILITY & ACCOUNTABILITY Grants for State Assessments (VI-A-1) Rural Educ Initv: Rural & Low-Incme Schls (VI-B-TOTAL TITLE VI TITLE X - PART C- MCKINNEY HOMELESS Homeless Children & Youth ARRA, RECOVERY ACT Child Nutrition, Recovery Act Workforce Investment Act, Recovery Act Education Technology Recovery Act Homeless Children, Recovery Act	84.186 84.184 84.287 5 84.287 84.282 84.298 84.358 84.358 84.358 9 84.358 10.579 17.258 84.386 84.387	162,544 43,811 18,061,059 18,267,415 ICE & INNOVATIV 274,644 274,644 274,644 12,793,470 822,193 13,615,663 ION 861,903	3,765,874 20,486,060 24,251,934 /E PROGRAMS 14,024,105 14,024,105 8,326,381 8,326,381 1,494,986 1,494,986 555,490 12,454,386 1,618,216	76,951 312,949 389,900 28,769 28,769 28,769 28,769 3,427	4,005,369 43,811 38,860,068 42,909,248 14,024,105 303,412 14,327,517 21,119,851 827,989 21,947,840 2,360,316 2,360,316 2,208,979 555,490 12,454,386 1,618,216	136,399 24,050 551,988 712,437 67,565 15,683 83,248 707,028 707,028 102,665 102,665	50,80 3,61 190,79 245,21 23,34 6,81 30,15 241,79 241,79 241,79 32,23 32,23 32,23 40,87
0 1 2 3 3 4 5 5 6 7 7 3 9 0 0 1 2 2 3 4 5 5 5	TITLE IV - 21st CENTURY SCHOOLS Safe & Drug Free Schools & Communities (IV-A- Data Infrastructure Project (IV-A-2) 21st Century Community Learning Ctrs (IV-B) TOTAL TITLE IV TITLE V - PROMOTING INFORMED PARENT Charter Schools Incentive Grant (V-B) Innovation Education ProgramsS (V-A) TOTAL TITLE V TITLE VI- FLEXIBILITY & ACCOUNTABILITY Grants for State Assessments (VI-A-1) Rural Educ Inity: Rural & Low-Incme Schls (VI-B- TOTAL TITLE VI TITLE X - PART C- MCKINNEY HOMELESS Homeless Children & Youth ARRA, RECOVERY ACT Child Nutrition, Recovery Act Education Technology Recovery Act Homeless Children, Recovery Act School Improvement, Recovery Act	84.186 84.184 84.287 84.287 84.282 84.298 84.358 84.358 84.358 10.579 17.258 84.386 84.388	162,544 43,811 18,061,059 18,267,415 ICE & INNOVATIV 274,644 274,644 274,644 12,793,470 822,193 13,615,663 ION 861,903	3,765,874 20,486,060 24,251,934 /E PROGRAMS 14,024,105 14,024,105 8,326,381 8,326,381 1,494,986 1,494,986 555,490 12,454,386 1,618,216	76,951 312,949 389,900 28,769 28,769 28,769 28,769 3,427	4,005,369 43,811 38,860,068 42,909,248 14,024,105 303,412 14,327,517 21,119,851 827,989 21,947,840 2,360,316 2,208,979 555,490 12,454,386 1,618,216 59,166,486	136,399 24,050 551,988 712,437 67,565 15,683 83,248 707,028 707,028 102,665 102,665 178,459 116,951	50,80 3,61 190,79 245,21 23,34 6,81 30,15 241,79 241,79 241,79 32,23 32,23 32,23 40,87
) 1 2 3 3 4 5 5 6 7 3 9 1 2 3 4 5 5 7 3 9 1 2 3 1 1 5 5 6 7 7 3 9 9 1 1 1 1 1 1 1 1 1 1 1 1 1	TITLE IV - 21st CENTURY SCHOOLS Safe & Drug Free Schools & Communities (IV-A-Data Infrastructure Project (IV-A-2) 21st Century Community Learning Ctrs (IV-B) TOTAL TITLE IV TITLE V - PROMOTING INFORMED PARENT Charter Schools Incentive Grant (V-B) Innovation Education ProgramsS (V-A) TOTAL TITLE V TITLE VI- FLEXIBILITY & ACCOUNTABILITY Grants for State Assessments (VI-A-1) Rural Educ Inity: Rural & Low-Incme Schls (VI-B-TOTAL TITLE VI TITLE X - PART C- MCKINNEY HOMELESS Homeless Children & Youth ARRA, RECOVERY ACT Child Nutrition, Recovery Act Workforce Investment Act, Recovery Act Homeless Children, Recovery Act School Improvement, Recovery Act School Improvement, Recovery Act (I-A)	84.186 84.184 84.287 84.287 84.282 84.282 84.298 84.358 84.358 84.358 10.579 17.258 84.386 84.388 84.388	162,544 43,811 18,061,059 18,267,415 ICE & INNOVATIV 274,644 274,644 274,644 12,793,470 822,193 13,615,663 ION 861,903 2,208,964 2,208,964	3,765,874 20,486,060 24,251,934 /E PROGRAMS 14,024,105 14,024,105 8,326,381 8,326,381 1,494,986 1,494,986 555,490 12,454,386 1,618,216	76,951 312,949 389,900 28,769 28,769 28,769 28,769 3,427	4,005,369 43,811 38,860,068 42,909,248 14,024,105 303,412 14,327,517 21,119,851 827,989 21,947,840 2,360,316 2,360,316 2,208,979 555,490 12,454,386 1,618,216 59,166,486 195,087,321	136,399 24,050 551,988 712,437 67,565 15,683 83,248 707,028 707,028 102,665 102,665 178,459 116,951	50,80 3,61 190,79 245,21 23,34 6,81 30,15 241,79 241,79 241,79 32,23 32,23 32,23 40,87
7 8 9	TITLE IV - 21st CENTURY SCHOOLS Safe & Drug Free Schools & Communities (IV-A-Data Infrastructure Project (IV-A-2) 21st Century Community Learning Ctrs (IV-B) TOTAL TITLE IV TITLE V - PROMOTING INFORMED PARENT Charter Schools Incentive Grant (V-B) Innovation Education ProgramsS (V-A) TOTAL TITLE V TITLE VI- FLEXIBILITY & ACCOUNTABILITY Grants for State Assessments (VI-A-1) Rural & Low-Incme Schls (VI-B-TOTAL TITLE VI TITLE X - PART C- MCKINNEY HOMELESS Homeless Children & Youth ARRA, RECOVERY ACT Child Nutrition, Recovery Act Workforce Investment Act, Recovery Act Homeless Children, Recovery Act Bchool Improvement, Recovery Act School Improvement, Recovery Act School Improvement, Recovery Act School Improvement, Recovery Act Bchool Improvement, Recovery Act	84.186 84.184 84.287 84.282 84.282 84.282 84.282 84.369 84.358 84.358 84.358 10.579 17.258 84.386 84.388 84.389 84.389	162,544 43,811 18,061,059 18,267,415 ICE & INNOVATIV 274,644 274,644 274,644 12,793,470 822,193 13,615,663 ION 861,903 2,208,964 195,087,321 178,476,064	3,765,874 20,486,060 24,251,934 /E PROGRAMS 14,024,105 14,024,105 8,326,381 8,326,381 1,494,986 1,494,986 555,490 12,454,386 1,618,216	76,951 312,949 389,900 28,769 28,769 28,769 28,769 3,427	4,005,369 43,811 38,860,068 42,909,248 14,024,105 303,412 14,327,517 21,119,851 827,989 21,947,840 2,360,316 2,208,979 555,490 12,454,386 1,618,216 59,166,486 195,087,321 178,476,064	136,399 24,050 551,988 712,437 67,565 15,683 83,248 707,028 707,028 102,665 102,665 178,459 116,951	50,80 3,61 190,79 245,21 23,34 6,81 30,15 241,79 241,79

se State 870 17,613 366 1,004 990 6,657 226 133 020 30,605 87 51 338 2,877	116,900 232,950 11,035 174,246 40,474	Software	Individuals 270,575,247 3,203,551 7,443,297 897,120 5,228,096 1,453,294	Expenditures 274,084,650 3,961,459 8,557,027 961,448 5,936,387 40,474 1,465,625	Funds	Balance 123,191,649 10,655,330 2,345,267 422,271 7,983,435
366 1,004 990 6,657 226 133 020 30,605 87 51 338 2,877	116,900 232,950 11,035 174,246 40,474		3,203,551 7,443,297 897,120 5,228,096 1,453,294	3,961,459 8,557,027 961,448 5,936,387 40,474		10,655,330 2,345,267 422,271 7,983,435
366 1,004 990 6,657 226 133 020 30,605 87 51 338 2,877	116,900 232,950 11,035 174,246 40,474		3,203,551 7,443,297 897,120 5,228,096 1,453,294	3,961,459 8,557,027 961,448 5,936,387 40,474		10,655,330 2,345,267 422,271 7,983,435
990 6,657 226 133 020 30,605 87 51 338 2,877	232,950 11,035 174,246 40,474		7,443,297 897,120 5,228,096 1,453,294	8,557,027 961,448 5,936,387 40,474		2,345,267 422,271 7,983,435
226 133 020 30,605 87 51 338 2,877	11,035 174,246 40,474		897,120 5,228,096 1,453,294	961,448 5,936,387 40,474		422,271 7,983,435
020 30,605 87 51 338 2,877	5 174,246 40,474		5,228,096 1,453,294	5,936,387 40,474		7,983,435
87 51	40,474		1,453,294	40,474		, ,
338 2,877					-	C
338 2,877	2,301					4 000 770
	+	1 I	260 020	360,920		1,882,772
			360,920 1,984	1,984		
	19,621	·	116,783	198,401		
2061 52 0/1		0	289,280,292	295,568,375	0	146,480,723
896 58,941	1,400,804	0	209,200,292	293,300,373	0	140,400,720
377 19.182	824.272		36.907.483	39.075.170		33,552,484
						943,722
110 6.719	70.116					4,844,154
						733,906
			1,002	,		100,000
			4,392.085			2,585,944
		0			0	42,660,211
	<u> </u>		i		I	
469 10.362	366.606		19.945.338	21.681.767		18,005,945
		I	-,,	,,-		-,,
813 421	47,420		3,464,011	3,706,221		299,148
783 2,630	12,735			43,811		C
619 10,670	249,497		18,073,910	19,168,042		19,692,026
214 13,721	309,651	0	21,537,921	22,918,074	0	19,991,174
	-		1,283,975	1,406,311		12,617,794
203 1,699	26,364		249,775	303,412		C
255 7,533	51,906	0	1,533,750	1,709,724	0	12,617,794
<u>883 9,521</u>						15,253,025
602 0.501						134,390
683 9,521	361,589	693,378	0	6,560,424	0	15,387,416
	107,169	·	1,230,883	1,486,791	0	873,525
, , , , , , , , , , , , , , , , , , , ,	,110 6,719 ,620 3,856 ,013 957 957 2,548 ,077 32,305 ,469 10,362 ,813 421 783 2,630 ,619 10,670 ,214 13,721 52 5,835 ,203 1,699 ,255 7,533 ,683 9,521 ,683 9,521	,110 6,719 70,116 ,620 3,856 74,608 ,013 1,280,407 957 2,548 32,440 ,077 32,305 2,281,842 ,469 10,362 366,606 813 421 47,420 783 2,630 12,735 ,619 10,670 249,497 ,214 13,721 309,651 52 5,835 25,542 ,203 1,699 26,364 ,255 7,533 51,906 ,683 9,521 361,368 221 361,589	110 6,719 70,116 ,620 3,856 74,608 ,013 1,280,407 957 2,548 32,440 ,077 32,305 2,281,842 0 ,469 10,362 366,606 ,813 421 47,420 ,83 2,630 12,735 ,619 10,670 249,497 ,214 13,721 309,651 0 52 5,835 25,542 ,203 1,699 26,364 ,255 7,533 51,906 0 ,683 9,521 361,368 ,683 9,521 361,589 693,378	2,002,089 ,110 6,719 70,116 3,536,078 ,620 3,856 74,608 4,082 ,013 1,280,407 957 2,548 32,440 4,392,085 ,077 32,305 2,281,842 0 46,841,818 ,469 10,362 366,606 19,945,338 813 421 47,420 3,464,011 783 2,630 12,735	2.002,089 2.002,089 2.002,089 110 6,719 70,116 3,536,078 3,900,365 620 3,856 74,608 4,082 555,549 013 1,280,407 1,344,524 957 2,548 32,440 4,392,085 4,565,056 ,077 32,305 2,281,842 0 46,841,818 51,442,753 ,469 10,362 366,606 19,945,338 21,681,767 813 421 47,420 3,464,011 3,706,221 783 2,630 12,735 43,811 ,619 10,670 249,497 18,073,910 19,168,042 ,214 13,721 309,651 0 21,537,921 22,918,074 52 5,835 25,542 1,283,975 1,406,311 ,203 1,699 26,364 249,775 303,412 ,255 7,533 51,906 0 1,533,750 1,709,724 ,683 9,521 361,368 5,866,826 69	2 2 2 2 0 2 0

	FEDERAL FUNDS	CFDA	Beginning	Grants & Projects	Refunds & Misc.	Total	Personal	Employee
		#	Balance	Awarded	Revenue	Available	Services	Related
	OCATIONAL & ADULT EDUCATION Adult Education	84.002	2,429,702	11,091,153		13,520,855	691,196	266,8
		94.002	1 1		40.405	, ,	,	
	Learn & Serve America		129,848	362,213	10,465	502,526	27,517	7,3
	Vocational Education Basic Grant	84.048	11,992,712	25,047,298	207,502	37,247,512	1,070,535	360,5
	Vocational Education Tech-Prep Education	84.243	981,163	1,880,272	1,040	2,862,475	100 111	50.0
_	Workforce Investment Act	17.255	7,828	359,050		366,878	132,444	50,6
	Workforce Investment Act-Incentive Grants	17.267	1,051,485	4 005		1,051,485		
	Youth Farm Loan		436,738	4,995	040.007	441,733	1 001 000	
	TOTAL VOCATIONAL & ADULT EDUCATION		17,029,475	38,744,981	219,007	55,993,463	1,921,692	685,3
~-								
-	PECIAL EDUCATION AND REHABILITATIC IDEA-Children With Disabilities	84.027	46,383,429	184,310,869	314,428	231,008,726	4,622,884	1,646,9
	Navajo Preschool Special Education	84.027	46,383,429	315,000	<u> </u>	415,775	4,022,004	1,040,9
	,					,	442.040	400.4
	Preschool Grant Special Education-Program Improvement	84.173	1,334,335	5,259,797	7,445	6,601,577	413,048 96,726	123,4 25,7
		84.323	126,478	962,000	7,952	1,096,430		
	TOTAL SPECIAL EDUCATION		47,944,352	190,847,666	330,491	239,122,508	5,132,658	1,796,1
		40.500	4 054 000	4 000 000		F 000 700	4 707 000	700
	State Administration	10.560	1,851,800	4,068,968		5,920,768	1,787,393	726,4
	Child and Adult Care Food Program	10.558	7,288,478	51,498,921		58,787,398		
	CCFP-Agency Audits	10.558	232,665	654,286		886,951	189,824	88,7
	School Breakfast	10.553	4,421,159	57,917,193		62,338,353		
	School Lunch Program	10.555	34,784,425	214,094,662		248,879,087		
	Special Milk	10.556	19,191	250,736		269,927		
	Summer Food Program	10.559	45,664	6,295,813		6,341,478	40,934	9,4
	Team Nutrition Programs	10.574	55,630			55,630	21,955	10,8
	Fresh Fruits & Vegetables	10.582	21,780	1,450,038		1,471,818	26,861	15,3
	Food Distribution		270,586	147,229		417,815	60,352	33,6
	TOTAL CHILD NUTRITION		48,991,376	336,377,847	0	385,369,224	2,127,321	884,4
0	THER FEDERAL FUNDS							
	Byrd Scholarship Program	84.185	54,771	877,500		932,271		
	CAAVES	84.368	94,598			94,598	32,032	
	CMAADI	84.373	457,124			457,124	39,398	13,5
	Head Start Program	93.600		175,000		175,000		
	Indian Education-Johnson - O'Malley Program	15.130	435,015		29,591	464,606	10,430	3,5
	National Center for Education Statistics		213,747	297,380		511,127	72,185	27,5
	Refugee School Impact	93.576	227,047	500,000	7,708	734,755	49,083	10,2
	Schl Health Prog to Prev Serious Health Problem	93.938	269,221	1,087,466		1,356,687	170,893	55,7
_	TOTAL OTHER FEDERAL FUNDS		1,751,523	2,937,346	37,299	4,726,168	374,021	110,7
-		· ·						
	RAND TOTAL FEDERAL FUNDS		710,631,985	1,606,202,782	1,723,212	2,318,557,980	16,768,584	5,985,9

rofessional	Travel	Travel	Other	Capital	Assistance			
& Outside	In	Out of	Operating	Equip. &	Ed. Insts. &	Total	Reverted	Account
Services	State	State	Expenses	Software	Individuals	Expenditures	Funds	Balance
323,824	8,775	7,767	465,821		8,740,796	10,504,995		3,015,860
18,450	756	2,925	46,460		311,788	415,280		87,245
31,093	118,504	24,939	668,382	3,088	23,519,596	25,796,657		11,450,855
					1,837,011	1,837,011		1,025,464
	3,845	1,316	109,423			297,671		69,206
					1,021,230	1,021,230		30,255
						0		441,733
373,367	131,880	36,946	1,290,087	3,088	35,430,421	39,872,844	0	16,120,619
1,843,090	226,499	27,955	2,139,846		160,937,444	171,444,642		59,564,084
					158,492	158,492		257,283
	5,430	10,635	135,973		3,914,280	4,602,803		1,998,774
190,824	419	777	46,166		194,054	554,717		541,713
2,033,914	232,347	39,367	2,321,985	0	165,204,270	176,760,654	0	62,361,854
101,138	49,326	28,549	1,065,088			3,757,952		2,162,816
	.0,020	20,010	.,000,000		46,315,918	46,315,918		12,471,480
232,330	14,179	432	83,046		10,010,010	608,537		278,414
202,000	, e	.02	00,010		62,338,353	62,338,353		0
					224,311,042	224,311,042		24,568,045
					63,235	63,235		206,692
	1,323		73,904		3,315,781	3,441,381		2,900,097
4,904	10,076		7,805		-,,,	55,630		0
.,	110		7,287		1,230,347	1,279,911		191,907
	610	278	5,580		34,786	135,277		282,538
338,372	75,624	29,260	1,242,711	0	337,609,462	342,307,235	0	43,061,988
					900,750	900,750		31,521
37,022		8,026	17,519			94,598		0
993	81	2,793	2,279			59,096		398,028
		-197	57			-140		175,140
	145		7,079		300,320	321,532		143,074
	1,184	18,018	178,734			297,716		213,411
135	1,076	7,406	15,385		302,112	385,438		349,317
145,663	5,633	4,643	242,650		85,936	711,210		645,477
183,813	8,119	40,689	463,702	0	1,589,118	2,770,199	0	1,955,969
r								
8,803,536	693,157	283,117	10,539,156	696,466	1,618,064,945	1,661,834,892	0	656,723,087

					Refunds			
	OTHER FUNDS	FUND	Beginning	Grant	& Misc.	Total	Personal	Employee
		#	Balance	Awarded	Revenue	Available	Services	Related
1	Arizona Career Information System	2025		40,000		40,000		
2	Arts Education Census	2025	528			528	260	53
3	Education Program for Schools	2025		35,150		35,150		
4	History Teacher of the Year	2025	1			1		
5	Intel Corporation Grant	2025		20,000		20,000		
6	Intel Teach Affiliate Program	2025	39,508			39,508		
7	National Board Teacher Certification	2025	1,483	10,000		11,483		
8	Qwest Foundation Spirit of Service	2025		50,000		50,000		
9	Robert H. Sekvens Trust Fund	2025	382,720	4,454		387,175		
10	U.S. Senate Youth Program	2025	30	1,000		1,030		
11	Wallace Grant	2025	171	-6,142		-5,971		
12	AZ Leads	2500	227,500	197,500		425,000		
13	Comprehensive Teen Pregnancy Prevention	2500	6,873	-6,873		0		
14	First Things First	2500		1,149,985		1,149,985	6,327	2,050
15	GED Testing Services	2500	22,419	31,216		53,635		
16	GED Testing Services- CCA	2500		30,642		30,642		
17	K-12 Pandemic Preparedness	2500	196,319	157,000		353,319	137,734	43,710
18	Steps to a Healthier Arizona	2500	2,706	-2,706		0		
19	Adult Ed-GED Diploma Fees	4209	91,595	411,577		503,172	68,945	27,877
20	Attorney General Settlement	4209	108,759	3,000		111,759		
21	Conferences & Workshops	4209	339,401	2,520,949		2,860,350		78
22	Desktop Software & Network Maintenance	4209	160,534	679,979		840,513	38,878	18,095
23	Employee Recognition	4209	6,527			6,527		
24	Postage & Delivery	4209	51,528	112,611		164,139		
25	Publications Revolving Fund	4209	51,828	8,239		60,067		
26	Stock Purchase	4209	7,182	8,473		15,655		
27	Copier Fund	4211	406,797	147,399		554,196	98,954	44,652
28	Print Shop	4211	677,123	1,039,220		1,716,343	292,579	103,628
29	Indirect Cost Allocation	9000	788,767	4,375,994		5,164,761	2,819,287	1,125,475
30	TOTAL OTHER FUNDS		3,570,300	11,018,667	0	14,588,967	3,462,964	1,365,619

			Assistance	Capital	Other	Travel	Travel	Professional
Fund	Reverted	Total	Ed. Insts. &	Equip. &	Operating	Out of	In	& Outside
Balance	Funds	Expenditures	Individuals	Software	Expenses	State	State	Services
0		40,000	40,000					
0		528			44			171
20,220		14,930						14,930
0		1			1			
15,000		5,000	5,000					
0		39,508	39,508					
0		11,483			1			11,481
0		50,000	50,000					
387,175		0						
392		637			637			
0		-5,971	-5,971					
32,892		392,108			3,170	664		388,274
0		0						
0		1,149,985	1,140,813		398		397	
327		53,308			1			53,307
13,710		16,932						16,932
136,563		216,756			30,488			4,824
0		0						
68,598		434,574			18,115	2,149	775	316,713
53,245		58,513			58,513			
232,118		2,628,232			1,667,449		58	960,646
76,560		763,953			705,372		184	1,424
1,217		5,310			5,310			
33,806		130,333			130,333			
3,135		56,932			56,932			
930		14,725			14,725			
152,717		401,480			257,874			
296,730		1,419,613			1,020,158		2,473	775
352,980		4,811,782			857,628	980	8,412	
1,878,315	0	12,710,652	1,269,350	0	4,827,148	3,793	12,299	1,769,480

		Α	PACHE	COCHISE		
I.	COUNTY SCHOOL OFFICE ADMINISTRATION					
A	County Funds Appropriated	\$	347,216	\$	320,540	
	Expenditures:	¢	220 020	¢	265 110	
	Salaries and Benefits Supplies and Expenses	<u>\$</u> \$	<u>328,930</u> 18,285	\$ \$	<u>265,118</u> 24,022	
	Capital Outlay	φ	10,200	<u>ֆ</u> \$		
	Total Expenditures from County Funds for Administration	\$	347,216	\$	289,140	
	Balance of County Funds Reverted June 30, 2010	\$	3,056	\$	31,400	
B	Indirect Cost	<u> </u>	0,000	Ψ	01,100	
D.	County School Office Admin Bal Fwd July 1, 2009	\$	52,467	\$	_	
	Federal Receipts for County Office Administration	Ψ \$	36,692	\$	73,171	
	Total Funds Available for Indirect Cost	\$ \$	89,159	\$	73,171	
	Expenditures:	<u> </u>	00,100	Ψ	10,111	
	Salaries and Benefits			\$	73,171	
	Supplies and Expenses	\$	62,028	\$	-	
	Capital Outlay		-	\$	_	
	Total Expenditures from Indirect Cost	\$ \$	62,028	\$	73,171	
	Balance at June 30, 2010	\$	27,131	\$	-	
П.	COUNTY SCHOOL FUND			Ŧ		
	Balance Forward July 1, 2009	\$	_	\$	19,775	
	Receipts (Pursuant to A.R.S. §15-1000)	\$	-	\$	6,124	
	Forest Reserve Funds	\$	-	\$	263,155	
	Other (Specify)		-	\$	100,331	
	Transfers from Special County Reserve Fund	\$	-	\$		
	Total Available	\$	-	\$	389,385	
	Total Expenditures	\$	-	\$	-	
	Transfers Out	\$ \$ \$ \$ \$ \$ \$	-	\$	304,989	
	Total Expenditures and Transfers Out	\$	-	\$	304,989	
	Balance at June 30, 2010	\$	-	\$	84,396	
III.	SPECIAL COUNTY SCHOOL RESERVE FUND OPERATIONS					
	Balance Forward July 1, 2009	\$	-	\$	78,273	
	Appropriation by Board of Supervisors (Pursuant to A.R.S. §15-1001)	\$ \$	-	\$	-	
	State Aid for Transportation	\$ \$	-	\$	6,494	
	District Service Program Fund (Pursuant to A.R.S. §15-365.A)	\$	-	\$	1,625	
	Small District Service Program Fund (Pursuant to A.R.S. §15-365)	\$	-	\$	131,466	
	County Jails Program	\$	-	\$	35,886	
	County Juvenile Detention Program	\$	-	\$	108,654	
	Transfers In	\$	-	\$	-	
	Other (Specify)	\$	-	\$	2,545	
	Total Available	\$	-	\$	364,943	
	Expenditures:					
	Pupil Transportation (Pursuant to A.R.S. §15-1002)			<u>۴</u>		
	\$10 / Month per Pupil Payments (Pursuant to A.R.S. §15-826) Supp Paymnt: Maint 1 & 2 Room School Dist	\$ \$	-	\$ \$		
	Small School Service Pgm (Pursuant to A.R.S. §15-1002.A.7)	\$	-	\$	177,979	
	County Jails Program	\$	-	\$	26,566	
	County Juvenile Detention Program	\$		\$	108,654	
	Other (Specify)	\$		\$	- 100,004	
	Total Expenditures	\$		\$	313,199	
	Transfers to Accomm Schools from Spec. Receipts	Ψ	_	Ψ	510,100	
	Transfers to County School Fund	\$	_	\$		
	Total Expenditures and Transfers	\$	-	\$	313,199	
	Balance at June 30, 2010	\$	-	\$	51,744	
		Ψ		*	,	

со	CONINO		GILA		GRAHAM	C	BREENLEE	REENLEE LA PAZ MA		MARICOPA	
\$	484,589	\$	425,789	\$	201,569	\$	202,626	\$	206,519	\$	2,413,954
\$	346,848	\$	356,138	\$	201,151	\$	190,719	\$	193,333	\$	1,440,392
<u>\$</u> \$	69,504	\$	76,911	\$	-	\$	6,514	\$	13,410	\$	860,623
	·	\$	15,000			\$	-	\$	-	\$	11,931
\$ \$	416,352	\$	448,049	\$	201,151	\$	197,233	\$	206,743	\$	2,312,946
\$	68,237	\$	(22,260)	\$	418	\$	5,393	\$	(224)	\$	101,008
\$	55,653	\$	55,558	\$	15,765	\$	18,197	\$	66,479	\$	2,038,650
<u>\$</u> \$	88,281	\$ \$	192,743	\$ \$	41,688	\$ \$	16,879	\$ \$	40,549	\$ \$	857,224
Þ	143,934	Ф	248,301	Ф	57,453	Ф	35,076	Þ	107,028	Þ	2,895,874
\$	31,601	\$	74,656			\$	10,285	\$	-	\$	510,309
\$	7,909	\$	2,225	\$	18,932	\$	12,387	\$	9,994	\$	170,928
\$	-	\$	-	\$	-	\$	-	\$	1,493	\$	-
\$	39,510	\$	76,881	\$	18,932	\$	22,672	\$	11,488	\$	681,237
\$	104,424	\$	171,420	\$	38,522	\$	12,404	\$	95,541	\$	2,214,637
\$	-	\$	31,015	\$	50,086	\$	-	\$	(16,617)	\$	-
\$	-	\$	-	\$	21,839	\$	-	\$	-	\$	-
\$ \$	30,000	\$ \$	-	\$ \$	-	\$	-	\$	-	\$ \$	-
<u>Ф</u>	-	Ф	238	<u>ֆ</u> \$	-	\$ \$	-	\$ \$	221,992	<u>ֆ</u> \$	
\$ \$	30,000	\$	31,253	\$	71,924	\$		\$	205,375	\$	
\$	30,000	\$		\$	20,669	\$	_	\$	221,582	\$	-
\$ \$	-	\$	-		-,	\$	-	\$	4,292	\$	-
\$	30,000	\$	31,000	\$	20,669	\$	-	\$	225,874	\$	-
\$	-	\$	253	\$	51,255	\$	-	\$	(20,499)	\$	-
\$	24,038	\$	522,430	\$	355,995	\$	-	\$	136,114	\$	384,613
\$ \$ \$	-	\$	15,000	\$	-	\$	-	\$	-	\$	-
\$	-	\$	-	\$	-	\$	-	\$	-	\$	221,046
	-	\$	-	\$	176,189	\$	-	\$	6,807	\$	-
\$	61,592	\$	54,087	\$	95,063		-	\$	78,633		111,619
\$	-	\$	33,499	\$	25,205	\$	-	\$	14,448		-
\$	-	\$	81,996	\$	144,470	\$	-	\$	3,396	\$	-
<u>ф</u>	-	\$ \$	-	\$ \$	-	<u>\$</u> \$	-	\$ \$	-	<u>\$</u> \$	
\$ \$ \$ \$ \$	85,630		707,012		796,922		-	\$	239,398	\$	717,278
<u> </u>	00,000	Ŧ	,	Ŷ	,	¥		Ŷ	_00,000	Ŷ	,
				\$	-	\$	-	\$	-	\$	369,342
\$	-	\$	290	\$	-	\$	-	\$	-	\$	-
\$	-	\$	-	\$	-	\$	-	\$	-	\$	-
<u>\$</u>	66,192	\$	18,910	\$	58,649	\$	-	\$	75,018		243,401
\$	-	\$	36,184	\$	18,221	\$	-	\$	4,599	\$	-
\$ \$	-	\$	74,326	\$ \$	172,628	\$ \$	-	\$ \$	3,396	\$ ¢	-
\$ \$ \$ \$ \$ \$ \$ \$ \$ \$ \$ \$ \$ \$ \$ \$ \$ \$ \$	66,192	\$	129,710	<u>ֆ</u> \$	<u>119,768</u> 369,266	⊅ \$	-	<u></u> \$	83,013	\$ \$	612,743
\$		Ψ	120,110	\$		\$	_	\$		\$	-
\$	-	\$	14,710	\$	-	\$	-	\$	-	\$	-
<u>\$</u>	66,192	\$	144,420	\$	369,266	\$		\$	83,013	\$	612,743
\$ \$	19,438	\$	562,592	\$	427,656	\$	-	\$	156,385	\$	104,535

Image: Country School OFFICE ADMINISTRATION 3 A. County Funds Appropriated Expanditures: Salaries and Benefits Supplies and Expanses Capital Outlay 3 462,821 3 327,592 Total Expenditures from County Funds for Administration Balance of County Funds for Administration County School Office Admin Bal Fwd July 1, 2009 5 12,887 3 3,82,225 322,2658 Balance of County Funds Reverted June 30, 2010 3 30,226 4,833 3 47,146 Brederal Receipts for County Office Administration 3 148,442 \$ 117,374 5 33,030 \$ 1,562 Total Funds Available for Indirect Cost 3 3,030 \$ 1,562 33,000 \$ 1,662 Total Expenditures irom Indirect Cost 3 3,030 \$ 1,562 3,000 \$ 3,000 \$ 3,000 \$ 2,5268 Balance at June 30, 2010 3,000 \$ 3,000 \$ 3,2251 \$ 3,000 \$ 3,251 Itot Expenditures \$ 3,5268 \$ 3,5268 \$ 3,5268 \$ 3,5268 Receipts (Pursuant to A, R.S. §15-1000) \$ 5 \$ 3,000 \$ 5 \$ 3,251 Total Expenditures and Transfers Out <th></th> <th></th> <th></th> <th>UNAVE</th> <th>AVAJU</th>				UNAVE	AVAJU
Expenditures: \$ 385,500 \$ 316,934 Supplies and Expenses Capital Outlay \$ 385,500 \$ 316,934 \$ 34,138 \$ 5.725 Capital Outlay Total Expenditures from County Funds for Administration Balance of County Funds Reverted June 30, 2010 \$ 432,525 \$ 322,658 B. Indirect Cost County School Office Admin Bal Fwd July 1, 2009 \$ - \$ 30,296 \$ 4,933 B. Indirect Cost County School Office Admin Bal Fwd July 1, 2009 \$ - \$ 31,188 Federal Receipts for County Office Administration \$ 148,442 \$ \$ 31,17 Supplies and Expenses \$ 38,137 \$ 47,146 \$ 31,562 Supplies and Expenses \$ 38,137 \$ 47,146 \$ 43,339 County School From Indirect Cost \$ 43,339 \$ 1,562 Total Expenditures \$ 3,000 \$ 2,225 Balance Forward July 1, 2009 \$ - \$ - Total Expenditures	I.	COUNTY SCHOOL OFFICE ADMINISTRATION			
Salaries and Benefits \$ 385,500 \$ 316,934 Supplies and Expenses \$ 34,138 \$ 5,725 Capital Outlay \$ 12,887 \$ Total Expenditures from County Funds for Administration \$ 432,525 \$ 322,658 Balance of County Funds Reverted June 30, 2010 \$ 30,296 \$ 4,933 B. Indirect Cost \$ 148,442 \$ 66,168 County School Office Admin Bal Fwd July 1, 2009 \$ - \$ 31,188 \$ 442, \$ 86,186 Total Funds Available for Indirect Cost \$ 148,442 \$ 117,374 Expenditures: \$ 38,137 \$ 47,146 Supplies and Expenses \$ 63,915 \$ 36,6141 Capital Outlay \$ 148,442 \$ 117,374 Balance forward July 1, 2009 \$ -\$ \$ 31,188 Balance forward July 1, 2009 \$ -\$ \$ 35,268 Receipts (Pursuant to A.R.S. §15-1000) \$ -\$ \$ -\$ \$ 402 Transfers from Special County Reserve Fund \$ -\$ \$ -\$ \$ 402 Transfers from Special County Reserve Fund \$ -\$ \$ -\$ \$ \$ 402 Transfers Out \$ -\$ \$ \$ -\$ \$ \$ \$ \$ \$ \$ \$ \$ \$ \$ \$ \$ \$ \$	Α	. County Funds Appropriated	\$	462,821	\$ 327,592
Supplies and Expenses Capital Outlay \$ 34,138 \$ 5.725 (2a) 12,867 Total Expenditures from County Funds for Administration Balance of County Funds Reverted June 30, 2010 \$ 432,825 \$ 322,658 Balance of County Funds Reverted June 30, 2010 \$ 30,296 \$ 4,933 B. Indirect Cost County School Office Admin Bal Fwd July 1, 2009 \$ - \$ 31,188 Federal Receipts for County Office Administration \$ 148,442 \$ 86,186 Total Funds Available for Indirect Cost \$ 148,442 \$ 117,374 Expenditures: Salaries and Benefits \$ 38,137 \$ 47,146 Supplies and Expenses \$ 63,915 \$ 36,414 Capital Outlay \$ 33,390 \$ 1.562 Total Expenditures from Indirect Cost \$ 145,442 \$ 85,123 Balance Forward July 1, 2009 \$ - \$ 32,268 \$ 3,000 \$ 2,2251 II COUNTY SCHOOL FUND \$ - \$ 32,268 \$ - \$ 0,016 \$ - \$ 0,013 Forest Reserve Funds \$ - \$ 32,268 \$ - \$ 0,0143 \$ - \$ - \$ 0,0143 Forest Reserve Funds \$ - \$ - \$ 0,013 \$ - \$ - \$ 0,016,033 \$ - \$ - \$ 0,0143 Total Expenditures and Transfers Out \$ - \$ - \$ 0,016,033 <td></td> <td>Expenditures:</td> <td></td> <td></td> <td></td>		Expenditures:			
B. Indirect Cost County School Office Admin Bal Fwd July 1, 2009 \$ - \$ 31,188 Federal Receipts for County Office Administration \$ 148,442 \$ 86,186 Total Funds Available for Indirect Cost \$ 148,442 \$ 117,374 Expenditures: \$ 38,137 \$ 47,146 Supplies and Expenses \$ 63,915 \$ 36,414 Capital Outlay \$ 43,390 \$ 1,562 Total Expenditures from Indirect Cost \$ 145,442 \$ 85,123 Balance at June 30, 2010 \$ 33,000 \$ 32,251 II. COUNTY SCHOOL FUND \$ - \$ 70,413 Forest Reserve Funds \$ - \$ 402 Transfers from Special County Reserve Fund \$ - \$ 402 Transfers form Special County Reserve Fund \$ - \$ 402 Total Expenditures \$ - \$ 29,928 Transfers Out \$ - \$ 29,928 Total Expenditures \$ - \$ 29,928 Total Expenditures \$ - \$ 29,928 Transfers Out \$ - \$ - \$ 29,928 State Aid for Transportation			\$		316,934
B. Indirect Cost County School Office Admin Bal Fwd July 1, 2009 \$ - \$ 31,188 Federal Receipts for County Office Administration \$ 148,442 \$ 86,186 Total Funds Available for Indirect Cost \$ 148,442 \$ 117,374 Expenditures: \$ 38,137 \$ 47,146 Supplies and Expenses \$ 63,915 \$ 36,414 Capital Outlay \$ 43,390 \$ 1,562 Total Expenditures from Indirect Cost \$ 145,442 \$ 85,123 Balance at June 30, 2010 \$ 33,000 \$ 32,251 II. COUNTY SCHOOL FUND \$ - \$ 70,413 Forest Reserve Funds \$ - \$ 402 Transfers from Special County Reserve Fund \$ - \$ 402 Transfers form Special County Reserve Fund \$ - \$ 402 Total Expenditures \$ - \$ 29,928 Transfers Out \$ - \$ 29,928 Total Expenditures \$ - \$ 29,928 Total Expenditures \$ - \$ 29,928 Transfers Out \$ - \$ - \$ 29,928 State Aid for Transportation			\$		5,725
B. Indirect Cost County School Office Admin Bal Fwd July 1, 2009 \$ - \$ 31,188 Federal Receipts for County Office Administration \$ 148,442 \$ 86,186 Total Funds Available for Indirect Cost \$ 148,442 \$ 117,374 Expenditures: \$ 38,137 \$ 47,146 Supplies and Expenses \$ 63,915 \$ 36,414 Capital Outlay \$ 43,390 \$ 1,562 Total Expenditures from Indirect Cost \$ 145,442 \$ 85,123 Balance at June 30, 2010 \$ 33,000 \$ 32,251 II. COUNTY SCHOOL FUND \$ - \$ 70,413 Forest Reserve Funds \$ - \$ 402 Transfers from Special County Reserve Fund \$ - \$ 402 Transfers form Special County Reserve Fund \$ - \$ 402 Total Expenditures \$ - \$ 29,928 Transfers Out \$ - \$ 29,928 Total Expenditures \$ - \$ 29,928 Total Expenditures \$ - \$ 29,928 Transfers Out \$ - \$ - \$ 29,928 State Aid for Transportation			<u>\$</u>		-
B. Indirect Cost County School Office Admin Bal Fwd July 1, 2009 \$ - \$ 31,188 Federal Receipts for County Office Administration \$ 148,442 \$ 86,186 Total Funds Available for Indirect Cost \$ 148,442 \$ 117,374 Expenditures: \$ 38,137 \$ 47,146 Supplies and Expenses \$ 63,915 \$ 36,414 Capital Outlay \$ 43,390 \$ 1,562 Total Expenditures from Indirect Cost \$ 145,442 \$ 85,123 Balance at June 30, 2010 \$ 33,000 \$ 32,251 II. COUNTY SCHOOL FUND \$ - \$ 70,413 Forest Reserve Funds \$ - \$ 402 Transfers from Special County Reserve Fund \$ - \$ 402 Transfers form Special County Reserve Fund \$ - \$ 402 Total Expenditures \$ - \$ 29,928 Transfers Out \$ - \$ 29,928 Total Expenditures \$ - \$ 29,928 Total Expenditures \$ - \$ 29,928 Transfers Out \$ - \$ - \$ 29,928 State Aid for Transportation			\$		
County School Office Admin Bal Fwd July 1, 2009 \$ - \$ 31,188 Federal Receipts for County Office Administration \$ 148,442 \$ 86,186 Total Funds Available for Indirect Cost \$ 148,442 \$ 117,374 Expenditures: \$ 38,137 \$ 47,146 Supplies and Expenses \$ 63,915 \$ 36,414 Capital Outlay \$ 30,915 \$ 36,414 Capital Outlay \$ 33,000 \$ 1,562 Total Expenditures from Indirect Cost \$ 145,442 \$ 85,123 Balance at June 30, 2010 \$ 3,000 \$ 32,251 II. COUNTY SCHOOL FUND Balance Forward July 1, 2009 \$ - \$ 70,413 Forest Reserve Funds \$ - \$ - \$ 402 Total Expenditures \$ - \$ - \$ 402 Transfers from Special County Reserve Fund \$ - \$ - \$ 402 Total Available \$ - \$ - \$ 106,083 Total Expenditures \$ - \$ - \$ 106,083 Total Expenditures and Transfers Out \$ - \$ 29,928 Balance at June 30, 2010 \$ - \$ - \$ - \$ 106,083 Total Expenditures and Transfers Out \$ - \$ - \$ 106,083 Total Expenditures \$ - \$ - \$ 106,083 Total Expenditures \$ - \$ - \$ 106,083 <		-	\$	30,296	\$ 4,933
Federal Receipts for County Office Administration \$ 148,442 \$ 86,186 Total Funds Available for Indirect Cost \$ 148,442 \$ 117,374 Expenditures: \$ 38,137 \$ 47,146 Supplies and Expenses \$ 63,915 \$ 36,414 Capital Outlay \$ 43,390 \$ 1,562 Total Expenditures from Indirect Cost \$ 148,442 \$ 85,123 Balance at June 30, 2010 \$ 3,000 \$ 32,251 II. COUNTY SCHOOL FUND Balance Forward July 1, 2009 \$ - \$ 70,413 Forest Reserve Funds \$ - \$ 70,413 Forest Reserve Funds \$ - \$ 402 Other (Specify) \$ - \$ 402 Total Expenditures \$ - \$ 402 Total Available \$ - \$ - Total Expenditures \$ - \$ 402 Total Available \$ - \$ - Total Expenditures \$ - \$ 29,928 Transfers Out \$ - \$ 29,928 Transfers Out \$ - \$ 29,928 Balance at June 30, 2010 \$ - \$ 20,928 State Aid for Transportation \$ - \$ 161,015 District Service Program Fund (Pursuant to A.R.S. \$15-365.A) \$ - \$ - Small District Service Program Fund (Pursuant to A.R.S. \$15-365.A) \$ - \$ -\$ -	В				
Expenditures: Salaries and Benefits \$ 38,137 \$ 47,146 Supplies and Expenses \$ 63,915 \$ 36,414 Capital Outlay \$ 43,390 \$ 145,442 \$ 85,123 Balance at June 30, 2010 \$ 145,442 \$ 85,123 Balance at June 30, 2010 \$ 3,000 \$ 32,251 II COUNTY SCHOOL FUND \$ - \$ 70,413 Balance Forward July 1, 2009 \$ - \$ 5 - \$ 70,413 Forest Reserve Funds \$ - \$ 70,413 Forest Reserve Funds \$ - \$ 402 Transfers from Special County Reserve Fund \$ - \$ 402 Transfers from Special County Reserve Fund \$ - \$ -\$ 106,083 Total Expenditures \$ - \$ 106,083 Total Expenditures and Transfers Out \$ - \$ 29,928 Balance at June 30, 2010 \$ - \$ 2. \$ 2. \$ 2. \$ 2. \$ 2.928 Balance Forward July 1, 2009 \$ - \$ 2. \$ 76,154 III. SPECIAL COUNTY SCHOOL RESERVE FUND OPERATIONS Balance Forward July 1, 2009 \$ - \$ 5 - \$ 5. \$ 1061,015 State Aid for Transportation \$ - \$ 5. \$ -\$ \$ 5. \$ 5. \$ 5. \$ 5. \$ 5. \$			\$	-	
Expenditures: Salaries and Benefits \$ 38,137 \$ 47,146 Supplies and Expenses \$ 63,915 \$ 36,414 Capital Outlay \$ 43,390 \$ 145,442 \$ 85,123 Balance at June 30, 2010 \$ 145,442 \$ 85,123 Balance at June 30, 2010 \$ 3,000 \$ 32,251 II COUNTY SCHOOL FUND \$ - \$ 70,413 Balance Forward July 1, 2009 \$ - \$ 5 - \$ 70,413 Forest Reserve Funds \$ - \$ 70,413 Forest Reserve Funds \$ - \$ 402 Transfers from Special County Reserve Fund \$ - \$ 402 Transfers from Special County Reserve Fund \$ - \$ -\$ 106,083 Total Expenditures \$ - \$ 106,083 Total Expenditures and Transfers Out \$ - \$ 29,928 Balance at June 30, 2010 \$ - \$ 2. \$ 2. \$ 2. \$ 2. \$ 2.928 Balance Forward July 1, 2009 \$ - \$ 2. \$ 76,154 III. SPECIAL COUNTY SCHOOL RESERVE FUND OPERATIONS Balance Forward July 1, 2009 \$ - \$ 5 - \$ 5. \$ 1061,015 State Aid for Transportation \$ - \$ 5. \$ -\$ \$ 5. \$ 5. \$ 5. \$ 5. \$ 5. \$			\$,
Salaries and Benefits \$ 38,137 \$ 47,146 Supplies and Expenses \$ 63,915 \$ 36,141 Capital Outlay \$ 43,390 \$ 1,562 Total Expenditures from Indirect Cost \$ 145,442 \$ 85,123 Balance at June 30, 2010 \$ 3,000 \$ 32,251 II. COUNTY SCHOOL FUND \$ - \$ 35,268 Receipts (Pursuant to A.R.S. \$15-1000) \$ - \$ 70,413 Forest Reserve Funds \$ - \$ 402 Transfers from Special County Reserve Fund \$ - \$ 402 Transfers from Special County Reserve Fund \$ - \$ - Total Expenditures \$ - \$ 106,083 Total Expenditures and Transfers Out \$ - \$ 29,928 Balance at June 30, 2010 \$ - \$ 70,413 III. SPECIAL COUNTY SCHOOL RESERVE FUND OPERATIONS \$ - \$ 29,928 Balance at June 30, 2010 \$ - \$ 3,76,154 III. SPECIAL COUNTY SCHOOL RESERVE FUND OPERATIONS \$ - \$ 161,015 Balance Forward July 1, 2009 \$ 6,696 \$ 233,151 Appropriation by Board of Supervisors (Pursuant to A.R.S. \$15-1001) \$ - \$ 161,015 State Aid for Transportation \$ - \$ 161,015 \$ - \$ \$ 161,015 <t< td=""><td></td><td></td><td>\$</td><td>148,442</td><td>\$ 117,374</td></t<>			\$	148,442	\$ 117,374
Supplies and Expenses Capital Outlay \$ 63,915 \$ 36,414 Capital Outlay \$ 43,390 \$ 1,562 Total Expenditures from Indirect Cost Balance at June 30, 2010 \$ 145,442 \$ 85,123 II. COUNTY SCHOOL FUND \$ 3,000 \$ 32,251 Balance Forward July 1, 2009 \$ - \$ 35,268 \$ - \$ 70,413 Forest Reserve Funds \$ - \$ 402 \$ - \$ 402 Other (Specify) \$ - \$ 402 \$ - \$ 402 Transfers from Special County Reserve Fund \$ - \$ 402 Total Expenditures \$ - \$ 402 Total Expenditures \$ - \$ 402 Total Available \$ - \$ 106,083 Total Expenditures \$ - \$ 29,928 Transfers Out \$ - \$ 29,928 Transfers Out \$ - \$ 29,928 Balance at June 30, 2010 \$ - \$ 29,928 Balance Forward July 1, 2009 \$ 6,696 Appropriation by Board of Supervisors (Pursuant to A.R.S. \$15-1001) \$ - \$ - State Aid for Transportation \$ - \$ - District Service Program Fund (Pursuant to A.R.S. \$15-365) \$ 60,586 \$ 52,102 County Jails Program		•			
II. COUNTY SCHOOL FUND Balance Forward July 1, 2009 \$ - \$ 35,268 Receipts (Pursuant to A.R.S. §15-1000) \$ - \$ 70,413 Forest Reserve Funds \$ - \$ - \$ 402 Transfers from Special County Reserve Fund \$ - \$			<u>\$</u>		
II. COUNTY SCHOOL FUND Balance Forward July 1, 2009 \$ - \$ 35,268 Receipts (Pursuant to A.R.S. §15-1000) \$ - \$ 70,413 Forest Reserve Funds \$ - \$ - \$ 402 Transfers from Special County Reserve Fund \$ - \$			<u>\$</u>		
II. COUNTY SCHOOL FUND Balance Forward July 1, 2009 \$ - \$ 35,268 Receipts (Pursuant to A.R.S. §15-1000) \$ - \$ 70,413 Forest Reserve Funds \$ - \$ - \$ - Other (Specify) \$ - <			<u>\$</u>		
II. COUNTY SCHOOL FUND Balance Forward July 1, 2009 \$ - \$ 35,268 Receipts (Pursuant to A.R.S. §15-1000) \$ - \$ 70,413 Forest Reserve Funds \$ - \$ - \$ 402 Transfers from Special County Reserve Fund \$ - \$			\$		
Balance Forward July 1, 2009 \$ - \$ 35,268 Receipts (Pursuant to A.R.S. §15-1000) \$ - \$ 70,413 Forest Reserve Funds \$ - \$ - Other (Specify) \$ - \$ 402 Transfers from Special County Reserve Fund \$ - \$ 402 Total Available \$ - \$ 106,083 Total Expenditures \$ - \$ 29,928 Transfers Out \$ - \$ 29,928 Balance at June 30, 2010 \$ - \$ 76,154 III. SPECIAL COUNTY SCHOOL RESERVE FUND OPERATIONS \$ - \$ 161,015 Balance Forward July 1, 2009 \$ 6,696 \$ 233,151 Appropriation by Board of Supervisors (Pursuant to A.R.S. §15-1001) \$ - \$ 161,015 State Aid for Transportation \$ - \$ 161,015 District Service Program Fund (Pursuant to A.R.S. §15-365.A) \$ - \$ -\$ Small District Service Program Fund (Pursuant to A.R.S. §15-365.A) \$ - \$ -\$ Small District Service Program Fund (Pursuant to A.R.S. §15-365.A) \$ - \$ -\$ County Juvenile Detention Program \$ 10,21 \$ 59,651 Transfers In \$ - \$ -\$ Other (Specify) \$ - \$ -\$ Total Available \$ 237,047 \$ 528,235 Expenditures: \$ 237,047 \$ 528,235			\$	3,000	\$ 32,251
Receipts (Pursuant to A.R.S. §15-1000) \$	II.	COUNTY SCHOOL FUND			
III.SPECIAL COUNTY SCHOOL RESERVE FUND OPERATIONSBalance Forward July 1, 2009 Appropriation by Board of Supervisors (Pursuant to A.R.S. §15-1001)\$ 6,696 \$ 233,151 \$ - \$ - \$ 161,015State Aid for Transportation District Service Program Fund (Pursuant to A.R.S. §15-365.A) Small District Service Program Fund (Pursuant to A.R.S. §15-365) County Jails Program County Juvenile Detention Program Transfers In Other (Specify)\$ 6,696 \$ 233,151 \$ - \$ - \$ 161,015Total Available Expenditures:\$ 10,251 \$ 59,651 \$ - \$ 1,518		Balance Forward July 1, 2009	\$	-	\$ 35,268
III.SPECIAL COUNTY SCHOOL RESERVE FUND OPERATIONSBalance Forward July 1, 2009 Appropriation by Board of Supervisors (Pursuant to A.R.S. §15-1001)\$ 6,696 \$ 233,151 \$ - \$ - \$ 161,015State Aid for Transportation District Service Program Fund (Pursuant to A.R.S. §15-365.A) Small District Service Program Fund (Pursuant to A.R.S. §15-365) County Jails Program County Juvenile Detention Program Transfers In Other (Specify)\$ 6,696 \$ 233,151 \$ - \$ - \$ 161,015Total Available Expenditures:\$ 10,251 \$ 59,651 \$ - \$ 1,518		Receipts (Pursuant to A.R.S. §15-1000)	\$	-	\$ 70,413
III.SPECIAL COUNTY SCHOOL RESERVE FUND OPERATIONSBalance Forward July 1, 2009 Appropriation by Board of Supervisors (Pursuant to A.R.S. §15-1001)\$ 6,696 \$ 233,151 \$ - \$ - \$ 161,015State Aid for Transportation 		Forest Reserve Funds	\$	-	\$ -
III.SPECIAL COUNTY SCHOOL RESERVE FUND OPERATIONSBalance Forward July 1, 2009 Appropriation by Board of Supervisors (Pursuant to A.R.S. §15-1001)\$ 6,696 \$ 233,151 \$ - \$ - \$ 161,015State Aid for Transportation 		Other (Specify)	\$	-	\$ 402
III.SPECIAL COUNTY SCHOOL RESERVE FUND OPERATIONSBalance Forward July 1, 2009 Appropriation by Board of Supervisors (Pursuant to A.R.S. §15-1001)\$ 6,696 \$ 233,151 \$ - \$ - \$ 161,015State Aid for Transportation 		Transfers from Special County Reserve Fund	\$	-	-
III.SPECIAL COUNTY SCHOOL RESERVE FUND OPERATIONSBalance Forward July 1, 2009 Appropriation by Board of Supervisors (Pursuant to A.R.S. §15-1001)\$ 6,696 \$ 233,151 \$ - \$ - \$ 161,015State Aid for Transportation District Service Program Fund (Pursuant to A.R.S. §15-365.A) Small District Service Program Fund (Pursuant to A.R.S. §15-365) County Jails Program County Juvenile Detention Program Transfers In Other (Specify)\$ 6,696 \$ 233,151 \$ - \$ - \$ 161,015Total Available Expenditures:\$ 10,251 \$ 59,651 \$ - \$ 1,518		Total Available	\$	-	\$ 106,083
III.SPECIAL COUNTY SCHOOL RESERVE FUND OPERATIONSBalance Forward July 1, 2009 Appropriation by Board of Supervisors (Pursuant to A.R.S. §15-1001)\$ 6,696 \$ 233,151 \$ - \$ - \$ 161,015State Aid for Transportation 		Total Expenditures	\$	-	\$ 29,928
III.SPECIAL COUNTY SCHOOL RESERVE FUND OPERATIONSBalance Forward July 1, 2009 Appropriation by Board of Supervisors (Pursuant to A.R.S. §15-1001)\$ 6,696 \$ 233,151 \$ - \$ - \$ 161,015State Aid for Transportation 			\$	-	-
III.SPECIAL COUNTY SCHOOL RESERVE FUND OPERATIONSBalance Forward July 1, 2009 Appropriation by Board of Supervisors (Pursuant to A.R.S. §15-1001)\$ 6,696 \$ 233,151 \$ - \$ - \$ 161,015State Aid for Transportation District Service Program Fund (Pursuant to A.R.S. §15-365.A) Small District Service Program Fund (Pursuant to A.R.S. §15-365) County Jails Program County Juvenile Detention Program Transfers In Other (Specify)\$ 6,696 \$ 233,151 \$ - \$ - \$ 161,015Total Available Expenditures:\$ 10,251 \$ 59,651 \$ - \$ 1,518		•	\$	-	29,928
Balance Forward July 1, 2009 \$ 6,696 \$ 233,151 Appropriation by Board of Supervisors (Pursuant to A.R.S. §15-1001) \$ - \$ - State Aid for Transportation \$ 161,015 District Service Program Fund (Pursuant to A.R.S. §15-365.A) \$ - \$ - Small District Service Program Fund (Pursuant to A.R.S. §15-365) \$ 60,586 \$ 52,102 County Jails Program \$ 59,514 \$ 20,798 County Juvenile Detention Program \$ 110,251 \$ 59,651 Transfers In \$ - \$ - Other (Specify) \$ - \$ - Total Available \$ 237,047 \$ 528,235		Balance at June 30, 2010	\$	-	\$ 76,154
Appropriation by Board of Supervisors (Pursuant to A.R.S. §15-1001)\$-\$State Aid for Transportation\$-\$-District Service Program Fund (Pursuant to A.R.S. §15-365.A)\$-\$-Small District Service Program Fund (Pursuant to A.R.S. §15-365)\$60,586\$52,102County Jails Program\$59,514\$20,798County Juvenile Detention Program\$110,251\$59,651Transfers In\$-\$-Other (Specify)\$-\$-Total Available\$237,047\$528,235	III.	SPECIAL COUNTY SCHOOL RESERVE FUND OPERATIONS			
Appropriation by Board of Supervisors (Pursuant to A.R.S. §15-1001)\$-\$-State Aid for Transportation\$-\$161,015District Service Program Fund (Pursuant to A.R.S. §15-365.A)\$-\$-Small District Service Program Fund (Pursuant to A.R.S. §15-365)\$60,586\$52,102County Jails Program\$59,514\$20,798County Juvenile Detention Program\$110,251\$59,651Transfers In\$-\$-Other (Specify)\$-\$-Total Available\$237,047\$528,235Expenditures:\$-\$-		Balance Forward July 1, 2009	\$	6,696	\$ 233,151
District Service Program Fund (Pursuant to A.R.S. §15-365.A) \$ - \$ - Small District Service Program Fund (Pursuant to A.R.S. §15-365) \$ 60,586 \$ 52,102 County Jails Program \$ 59,514 \$ 20,798 County Juvenile Detention Program \$ 110,251 \$ 59,651 Transfers In \$ - \$ - Other (Specify) \$ - \$ - Total Available \$ 237,047 \$ 528,235		Appropriation by Board of Supervisors (Pursuant to A.R.S. §15-1001)	\$	-	\$ -
District Service Program Fund (Pursuant to A.R.S. §15-365.A) \$ - \$ - Small District Service Program Fund (Pursuant to A.R.S. §15-365) \$ 60,586 \$ 52,102 County Jails Program \$ 59,514 \$ 20,798 County Juvenile Detention Program \$ 110,251 \$ 59,651 Transfers In \$ - \$ - Other (Specify) \$ - \$ - Total Available \$ 237,047 \$ 528,235		State Aid for Transportation	\$	-	\$ 161,015
Small District Service Program Fund (Pursuant to A.R.S. §15-365) \$ 60,586 \$ 52,102 County Jails Program \$ 59,514 \$ 20,798 County Juvenile Detention Program \$ 110,251 \$ 59,651 Transfers In \$ - \$ - Other (Specify) \$ 1,518 Total Available \$ 237,047 \$ 528,235 Expenditures: \$ 237,047 \$ 528,235		District Service Program Fund (Pursuant to A.R.S. §15-365.A)	\$	-	\$ -
Expenditures:		Small District Service Program Fund (Pursuant to A.R.S. §15-365)	\$	60,586	\$ 52,102
Expenditures:		County Jails Program	\$	59,514	\$ 20,798
Expenditures:			\$	110,251	\$ 59,651
Expenditures:			\$	-	\$ -
Expenditures:			\$	-	
			\$	237,047	\$ 528,235
Pupil Transportation (Pursuant to A.R.S. §15-1002) \$ - \$ 132,551 \$10 / Month per Pupil Payments (Pursuant to A.R.S. §15-826) \$ - \$ - Supp Paymnt: Maint 1 & 2 Room School Dist \$ - \$ - Small School Service Pgm (Pursuant to A.R.S. §15-1002.A.7) \$ 61,186 \$ 34,222 County Jails Program \$ 65,210 \$ 24,390 County Juvenile Detention Program \$ 110,251 \$ 77,417 Other (Specify) \$ - \$ 4 Total Expenditures \$ 236,647 \$ 268,583 Transfers to Accomm School Fund \$ - \$ - Total Expenditures and Transfers \$ 236,647 \$ 268,583 Balance at June 30, 2010 \$ 400 \$ 259,653					
\$10 / Month per Pupil Payments (Pursuant to A.R.S. §15-826) \$ - \$ - Supp Paymnt: Maint 1 & 2 Room School Dist \$ - \$ - Small School Service Pgm (Pursuant to A.R.S. §15-1002.A.7) \$ 61,186 \$ 34,222 County Jails Program \$ 65,210 \$ 24,390 County Juvenile Detention Program \$ 110,251 \$ 77,417 Other (Specify) \$ - \$ 4 Total Expenditures \$ 236,647 \$ 268,583 Transfers to Accomm Schools from Spec. Receipts \$ - \$ - Total Expenditures and Transfers \$ 236,647 \$ 268,583 Balance at June 30, 2010 \$ 400 \$ 259,653			\$	-	132,551
Supp Paymnt: Maint 1 & 2 Room School Dist \$ - \$ - Small School Service Pgm (Pursuant to A.R.S. §15-1002.A.7) \$ 61,186 \$ 34,222 County Jails Program \$ 65,210 \$ 24,390 County Juvenile Detention Program \$ 110,251 \$ 77,417 Other (Specify) \$ - \$ 4 Total Expenditures \$ 236,647 \$ 268,583 Transfers to Accomm Schools from Spec. Receipts \$ - \$ Total Expenditures and Transfers \$ 236,647 \$ 268,583 Balance at June 30, 2010 \$ 400 \$ 259,653			\$	-	-
Small School Service Pgm (Pursuant to A.R.S. §15-1002.A.7) \$ 61,186 \$ 34,222 County Jails Program \$ 65,210 \$ 24,390 County Juvenile Detention Program \$ 110,251 \$ 77,417 Other (Specify) \$ - \$ 4 Total Expenditures \$ 236,647 \$ 268,583 Transfers to Accomm Schools from Spec. Receipts \$ - \$ - Total Expenditures and Transfers \$ 236,647 \$ 268,583 Balance at June 30, 2010 \$ 400 \$ 259,653			<u>\$</u>	-	-
County Jails Program \$ 65,210 \$ 24,390 County Juvenile Detention Program \$ 110,251 \$ 77,417 Other (Specify) \$ - \$ 4 Total Expenditures \$ 236,647 \$ 268,583 Transfers to Accomm Schools from Spec. Receipts \$ - \$ - Total Expenditures and Transfers \$ 236,647 \$ 268,583 Total Expenditures and Transfers \$ 236,647 \$ 268,583 Balance at June 30, 2010 \$ 400 \$ 259,653			<u>\$</u>		
County Juvenile Detention Program\$110,251\$77,417Other (Specify)\$-\$4Total Expenditures\$236,647\$268,583Transfers to Accomm Schools from Spec. Receipts\$-\$-Total Expenditures and Transfers\$-\$-Total Expenditures and Transfers\$236,647\$268,583Balance at June 30, 2010\$400\$259,653			<u>\$</u>		
Other (Specify)\$-\$4Total Expenditures\$236,647\$268,583Transfers to Accomm Schools from Spec. Receipts\$-\$-Transfers to County School Fund\$-\$-Total Expenditures and Transfers\$236,647\$268,583Balance at June 30, 2010\$400\$259,653		· · ·	<u>\$</u>	110,251	77,417
Total Expenditures\$236,647\$268,583Transfers to Accomm Schools from Spec. Receipts\$-\$-Transfers to County School Fund\$-\$-Total Expenditures and Transfers\$236,647\$268,583Balance at June 30, 2010\$400\$259,653			5	-	4
I ransfers to Accomm Schools from Spec. Receipts\$-\$-Transfers to County School Fund\$-\$-Total Expenditures and Transfers\$236,647\$268,583Balance at June 30, 2010\$400\$259,653		•	<u>></u>		268,583
I ransfers to County School Fund \$ - \$ - Total Expenditures and Transfers \$ 236,647 \$ 268,583 Balance at June 30, 2010 \$ 400 \$ 259,653			5		-
State \$ 236,647 \$ 268,583 Balance at June 30, 2010 \$ 400 \$ 259,653			<u></u>		-
$\frac{5}{400} \frac{400}{5} \frac{259,653}{259,653}$			<u>م</u>		
		Data to \mathcal{L} at suffer subscription of the second secon	\$	400	\$ 209,653

MOHAVE

NAVAJO

	PIMA		PINAL	SA	ANTA CRUZ	Y	AVAPAI		YUMA	S	STATEWIDE TOTAL
\$	1,536,616	\$	756,793	\$	2,033,011	\$	658,537	\$	365,151	\$	10,743,322
\$	901,974	\$	612,488	\$	259,905	\$	587,998	\$	304,324	\$	6,691,751
\$	489,048	\$	129,247	\$	1,506,201	\$	38,271	\$	33,363	\$	3,305,262
\$	4,339	\$	-	\$	-	\$	-	\$	-	\$	44,157
-	1,395,361	\$	741,735	\$	1,766,106	\$	626,269	\$	337,687	\$	10,041,170
\$	141,255	\$	15,058	\$	266,905	\$	32,268	\$	27,464	\$	705,208
\$	305,469	\$	64,660	\$	15,497	\$	326,626	\$	(117,066)	\$	2,929,143
\$	210,493	\$	300,611	\$	-	\$	159,007	\$	83,873	\$	2,335,839
\$	515,961	\$	365,271	\$	15,497	\$	485,633	\$	(33,193)	\$	5,264,982
\$	119,198	\$	_	\$	13,415	\$	-	\$	_	\$	917,919
\$	45,354	\$	175,924	\$		\$	56,820	\$	(43,700)	\$	619,131
\$	7,966	\$	35,849	\$	-	\$	2,938	\$	-	\$	93,199
\$ \$	172,518	\$	211,773	\$	13,415	\$	59,758	\$	(43,700)	\$	1,630,249
\$	343,443	\$	153,498	\$	2,082	\$	425,875	\$	10,506	\$	3,634,734
										Ŧ	
\$ \$ \$ \$ \$	-	\$	176,783	\$	659,386		1,133,646	\$	-	\$	2,089,341
\$	-	\$	4,079	\$	-	\$	-	\$	-	\$	102,454
\$	73,213	\$	-	\$	671,872	\$	723,779	\$	-	\$	1,762,019
\$	-	\$	-	\$	20,653	\$	8,974	\$	-	\$	352,591
\$	-	\$	200,000	\$	-	\$	-	\$	-	\$	200,000
\$	73,213	\$	380,862	\$	1,351,911		1,866,399	\$	-	\$	4,506,405
		\$	51,490	\$	567,700	\$	-	\$	-	\$	921,369
\$ \$ \$	73,213			\$	7,500	\$	166,667	\$	-	\$	556,661
\$	73,213	\$	51,490	\$	575,200	\$	166,667	\$	-	\$ \$	1,509,030
\$	-	\$	329,372	\$	776,711	\$	1,699,733	\$	-	\$	2,997,375
¢		¢	1,148,443	\$	404,493	¢	1,204,053	\$	604,629	\$	E 102 029
\$ \$	-		3,688,490	<u>э</u> \$	404,493	ֆ \$	1,204,000	э \$	004,029	э \$	<u>5,102,928</u> 3,703,490
э \$	67,502			¢		\$		¢	-	\$	456,057
<u>ф</u>	152,501	ب \$	104,204	<u></u> \$	-	ب \$	-	<u></u> \$	298,550	<u>ب</u> \$	739,876
φ \$	275,489	<u> </u>	104,204	<u>φ</u> \$	57,555	\$	817,496	 \$	48,736	\$	1,844,424
<u>Ψ</u> \$	- 273,403	\$	-	\$		\$	14,400	\$	56,272	\$	260,022
\$	-	\$	220,043	\$	74,283	\$	338,255	\$	394,693	\$	1,535,692
\$	-	\$	- 220,040	\$	10,634	\$	29,945	\$		\$	40,579
\$	-	\$	852,799	\$	1,608	\$	8,411	\$	-	\$	866,880
\$ \$ \$ \$ \$ \$ \$ \$ \$ \$ \$ \$ \$ \$ \$ \$ \$ \$ \$	495,492		6,013,979	\$	548,573		2,412,560	\$	1,402,880	\$	14,549,949
\$	134,909	\$	-	\$	-	\$	-	\$	-	\$	636,802
	-	\$	-	\$	-	\$	-	\$	-	\$	290
\$	-	\$	-	\$	-	\$	-	\$	-	\$	-
\$	143,098	\$	376,479	\$	-	\$	716,092	\$	269,650	\$	2,240,875
\$	-	\$	-	\$	670	\$	-	\$	54,082	\$	229,921
\$ \$ \$ \$ \$ \$ \$ \$ \$ \$ \$ \$ \$ \$ \$ \$ \$ \$ \$	-	\$	217,685	\$	98,176	\$	101,506	\$	394,693	\$	1,358,733
\$	447,885	\$	569,617	\$	76,730	\$	-	\$	-	\$	1,214,003
\$	725,891	\$	1,163,781	\$	175,576	\$	817,598	\$	718,425	\$	5,680,625
\$	-	\$	3,681,769	\$	-	\$	-	\$	-	\$	3,681,769
\$	-	\$	200,000	\$	-	\$	-	\$	-	\$	214,710
\$	725,891	\$	5,045,550	\$	175,576	\$	817,598	\$	718,425	\$	9,577,104
\$	(230,399)	\$	968,429	\$	372,997	\$	1,594,962	\$	684,455	\$	4,972,846

Instituional Vouchers Payment Summary by Disability Category ASDB and ASH

I. Arizona School for the Deaf and Blind (ASDB)

Special Education Category	D	aily Rate	Instructional Days	Calculated ADM	Total Paid
Hearing Impaired (HI)	\$	105.60	157,498.00	874.99	\$ 16,631,805.72
Multiple Disabilities (MD)	\$	124.88	19,442.00	108.01	\$ 2,427,909.35
Multiple Disabilities Severe Sensory	\$	163.26	17,308.00	96.16	\$ 2,825,655.88
Visually Impaired (VI)	\$	106.24	43,037.00	239.09	\$ 4,572,057.23
Grand Tota	1		237,285.00	1,318.25	\$ 26,457,428.18

II. Arizona State Hospital (ASH)

Special Education Category	Da	aily Rate	Instructional Days	Calculated ADM	Total Paid
Autism (A)	\$	124.88	51.00	0.28	\$ 6,368.86
Emotional Disabled-Private Placement (EDP)	\$	106.53	1,063.00	5.91	\$ 113,237.01
Grand Total			1,114.00	6.19	\$ 119,605.87

ASDB Summary of Financial Data Arizona School for the Deaf and Blind (ASDB)

	Beginning	Actual		Ending
Fund/Program	Fund Balance	Revenues	Expenditures	Fund Balance
Special Education			\$29,373,057	
Pupil Transportation			\$2,441,051	
Maintenance and Operation Total	\$499,829	\$31,608,156	\$31,814,108	\$293,877
Classroom Site Funds	\$859,188	\$1,300,530	\$1,226,664	\$933,054
Instructional Improvement	\$231,508	\$58,318	\$18,668	\$271,158
Unrestricted Capital Outlay	\$0	\$3,721,206	\$3,721,206	\$0
Federal Projects	\$307,621	\$3,873,075	\$3,806,888	\$373,808
State Projects	\$0	\$0	\$0	\$0
Structured English Immersion	\$0	\$0	\$0	\$0
Grants and Gifts to Teachers	\$11,464	\$27,903	\$24,529	\$14,838
Intergovernmental Agreements	\$4,810,086	\$15,765,528	\$15,518,015	\$5,057,599
Other Funds	\$106,735	\$156,672	\$108,615	\$154,792

Residential Vouchers State Aid Payment Summary by Disability Category

	F	Residential	Treatment Cente	r (RTC) Totals, (10 F	RTC'	s were paid)
			Total Days of	Total Calculated		
Special Education Category	Da	aily Rate	Instruction	ADM		Total Paid
Autism (A)	\$	130.58	407.00	2.26	\$	53,145.89
Emotional Disabled (ED)	\$	37.98	13,034.00	72.41	\$	494,980.48
Emotional Disabled-Private	\$	37.98	-	-	\$	-
Placement (EDP)	\$	110.23	5,785.00	32.14	\$	637,674.80
	\$	112.23	12,578.00	69.88	\$	1,411,577.33
Hearing Impaired (HI)	\$	109.30	220.00	1.22	\$	24,046.68
Mild Mental Retardation (MIMR)	\$	37.98	995.00	5.53	\$	37,786.21
Moderate Mental Retardation (MOMR)	\$	104.95	183.00	1.02	\$	19,205.16
Multiple Disabilities (MD)	\$	130.58	172.00	0.96	\$	22,459.69
Non Special Education (NSE)	\$	37.98	65,162.00	362.01	\$	2,474,598.64
Other Health Impairments (OHI)	\$	37.98	4,318.00	23.99	\$	163,980.77
Specific Learning Disability (SLD)	\$	37.98	13,841.00	76.89	\$	525,627.19
Speech/Language Impairment (SLI)	\$	37.98	415.00	2.31	\$	15,760.07
Orthopedic Impairment (OI)	\$	147.64	105.00	0.58	\$	15,502.66
Visually Impaired (VI)	\$	111.94	104.00	0.58	\$	11,641.29
Grand Total	•		117,319.00	651.77	\$	5,907,986.86

Food Service Program Information

	ME	EALS SERV	ED		Value of Donated	Food Services Expeditures Funds 001, 610
		Breakfasts	Lunches	Totals	Commodities	and 625
Apache Co	unty					
	Districts					
010224000	Chinle Unified District	401,811	605,580	1,007,391	\$11,388	\$247,900
010306000	Concho Elementary District	16,080	25,546	41,626	\$469	\$3,111
010220000	Ganado Unified School District	168,259	247,491	415,750	\$0	\$59,367
010323000	Mcnary Elementary District	6,387	19,896	26,283	\$831	\$29,120
010227000	Red Mesa Unified District	75,141	145,770	220,911	\$27,518	\$11,664
010210000	Round Valley Unified District	15,394	124,508	139,902	\$23,815	\$42,000
010218000	Sanders Unified District	89,483	148,685	238,168	\$37,195	\$68,817
010201000	St Johns Unified District	21,234	88,170	109,404	\$4,829	\$3,510
010309000	Vernon Elementary District	7,070	0	7,070	\$0	\$16,215
010208000	Window Rock Unified District	104,020	256,977	360,997	\$418	\$134,504
	District Totals	904,879	1,662,623	2,567,502	\$106,463	\$616,208
	Charters					
018759000	Kin Dah Lichii Olta, Inc.	26,870	37,089	63,959	\$0	\$11,679
018760000	Nazlini Community School, Inc.	14,013	24,971	38,984	\$0	\$7,600
	Charter Totals	40,883	62,060	102,943	\$0	\$19,279
	Apache County Totals	945,762	1,724,683	2,670,445	\$106,463	\$635,487

					Value of Donated	Expeditures Funds 001, 610
		Breakfasts	Lunches	Totals	Commodities	and 625
Cochise Co	ounty					
	Districts					
020453000		5,288	5,502	10,790	\$2,464	\$43,497
	Ash Creek Elementary District					
020209000 020202000	Benson Unified School District Bisbee Unified District	18,159	115,080	133,239	\$50,301	\$37,059
020202000	Bowie Unified District	68,177 4,887	77,252	145,429 14,463	\$131,460 ©	\$48,176
			9,576		\$0	\$7,841
020326000	Cochise Elementary District	0	14,508	14,508	\$0	\$33,650
020227000	Douglas Unified District	189,947	576,340	766,287	\$66,782	\$20,715
020412000	Elfrida Elementary District	15,054	18,151	33,205	\$11,437	\$8,458
020100000	Fort Huachuca Accommodation District	0	97,765	97,765	\$1,973	\$71,516
020355000	McNeal Elementary District	7,906	7,839	15,745	\$0	\$27,696
020323000	Naco Elementary District	0	0	0	\$0	\$15,443
020349000	Palominas Elementary District	4,948	139,102	144,050	\$17,728	\$14,570
020422000	Pearce Elementary District	5,184	11,451	16,635	\$254	\$26,905
020364000	Pomerene Elementary District	0	19,965	19,965	\$329	\$29,263
020218000	San Simon Unified District	12,383	12,169	24,552	\$29	\$15,621
020268000	Sierra Vista Unified District	3,093	596,441	599,534	\$0	\$222,053
020221000	St David Unified District	0	42,515	42,515	\$0	\$0
020201000	Tombstone Unified District	44,179	115,798	159,977	\$29,559	\$10,473
020522000	Valley Union High School District	2,480	7,132	9,612	\$5,829	\$40,874
020213000	Willcox Unified District	47,782	140,533	188,315	\$0	\$12,607
	District Totals	429,467	2,007,119	2,436,586	\$318,145	\$686,417
	Charters					
028750000	Center for Academic Success, Inc.	112,453	151,462	263,915	\$50,237	\$29,472
028751000	Omega Alpha Academy	30,516	76,689	107,205	\$16,219	\$87,135
	Charter Totals	142,969	228,151	371,120	\$66,456	\$116,607
	Or shine County Totale	E70 400				1
	Cochise County Totals	572,436	2,235,270	2,807,706	\$384,601	\$803,024
Coconino (County					
	Districts					
030201000	Flagstaff Unified District	200,416	694,892	895,308	\$0	\$95,343
030206000	Fredonia-Moccasin Unified District	22,053	33,019	55,072	\$22,303	\$34,352
030204000	Grand Canyon Unified District	7,608	23,405	31,013	\$0	\$5,274
030310000	Maine Consolidated School District	4,377	11,826	16,203	\$5,061	\$64,941
030208000	Page Unified District	124,344	334,027	458,371	\$8,526	\$52,179
	V 11 11 1	,	,	,	÷-,	+ ,

038753000 038702000	Charters Painted Desert Demonstration Projects, In PEAK School Inc., The	10,783 0	20,634 9,904	31,417 9,904	\$0 \$0	\$11,363 \$2,833
038753000		10,783	20,634	31,417	\$0	\$11,363
	Charters					
	District Totals	501,944	1,430,871	1,932,815	\$140,389	\$395,342
030202000	Williams Unified District	19,050	75,817	94,867	\$0	\$6,443
030215000	Tuba City Unified District	124,096	257,885	381,981	\$104,499	\$136,809
030206000	Page Unified District	124,344	334,027	458,371	\$8,526	\$52,179
030208000						

Coconino County Totals

512,727 1,461,409 1,974,136

Food Services

Food Service Program Information

Breakfasts Lunches Totals Commodities and 625 Gila County Districts 640201000 Globe Unified District 66,572 178,191 244,763 \$3,328 \$429 040201000 Hayden-Winkelman Unified District 60,572 178,191 244,763 \$3,328 \$10,566 040240000 Hayden-Winkelman Unified District 69,943 137,306 187,224 \$26,488 \$13,138 040210000 Payson Unified District 108,089 209,473 317,562 \$37,793 \$00 040320000 San Carlos Unified District 100,106 12,436 22,542 \$614 \$40,172 040230000 San Carlos Unified District 108,089 209,473 317,562 \$37,973 \$00 04033000 Tonts Basin Elementary District 108,080 867,813 1,270,981 \$212,529 \$179,474 Charters 048701000 Desting School, Inc. 18,200 41,527 59,727 \$0 \$64,072 Gila County Totals 421,368 <		MEALS SERVED					Food Services Expeditures Funds 001, 610	
Districts 040201000 Globe Unified District 66,572 178,191 244,763 \$3,328 \$429 040241000 Hayden-Winkelman Unified District 60,240 51,032 111,272 \$8,536 \$10,556 040240000 Payson Unified District 95,776 254,242 350,018 \$86,459 \$33,138 040210000 Sin Carlos Unified District 108,069 209,473 317,562 \$97,933 \$50 04033000 Sin Carlos Unified District 108,069 209,473 317,562 \$97,933 \$50 04033000 Tonto Basin Elementary District 101,016 12,436 22,524 \$61,44 \$40,81 \$9,201 \$26,255 \$212,529 \$179,474 Charters 048701000 Destrict Totals 421,368 909,340 1,330,708 \$212,529 \$243,546 Graham County Gila County Totals 421,368 909,340 1,330,708 \$212,529 \$243,546 So2020000 Fina Unified District 57,129 79,583 136,712<			Breakfasts	Lunches	Totals	Donated Commodities		
040201000 Globe Unified District 66.572 178.191 244.763 \$3.328 \$429 040240000 Hayden-Winkelman Unified District 60.240 51.032 111.272 \$8.5.36 \$10.566 040240000 Payson Unified District 49.943 137.306 187.249 \$26.458 \$13.138 040312000 Payson Unified District 95.776 254.242 350.018 \$66.459 \$38.196 040320000 San Carlos Unified District 108.092 29.73 317.562 \$97.933 \$0 04033000 Tom Basin Elementary District 6.197 8.484 14.881 \$9.201 \$26.255 District Totals 403.168 867.813 1.270.981 \$212.529 \$179.474 Charters	Gila Count	y						
040241000 Hayden-Winkelman Unified District 60,240 51,032 111,272 \$85,536 \$10,566 040240000 Miami Unified District 49,943 137,306 187,249 \$26,458 \$13,138 040210000 Payson Unified District 95,776 254,242 350,018 \$66,459 \$50,718 040320000 San Carlos Unified District 108,089 209,473 317,562 \$97,933 \$50 040330000 Tonto Basin Elementary District 10,106 12,438 22,642 \$814 \$40,172 040330000 Young Elementary District 6,197 8,484 14,681 \$92,01 \$26,255 District Totals 403,168 867,813 1,270,981 \$212,529 \$179,474 Charters 61a County Totals 421,368 909,340 1,330,708 \$212,529 \$243,546 Graham County 57,129 79,583 136,712 \$0 \$40,938 050207000 Fit Thomas Unified District 27,129 79,583 <		Districts						
0420000 Miami Unified District 49.943 137.306 187.249 \$26.458 \$13.138 040210000 Payson Unified District 95.776 254.242 350.018 \$66.459 \$33.138 040312000 San Carlos Unified District 108.089 209.473 317.562 \$97.933 \$0 040333000 Son Carlos Unified District 10.106 12.436 22.542 \$61.4 \$40,172 04033000 Young Elementary District 10.106 12.436 22.542 \$61.4 \$40,172 040305000 Young Elementary District 6.197 8.484 14.681 \$9.201 \$26.2625 048701000 Destiny School, Inc. 18.200 41.527 59.727 \$0 \$64.072 Charter Totals 18.200 41.527 59.727 \$0 \$64.072 Gila County Totals 421,368 909,340 1,330,708 \$212,529 \$243,546 Gostance 0 \$16,572 79,583 136.712 \$0 \$40,938	040201000	Globe Unified District	66,572	178,191	244,763	\$3,328	\$429	
040210000 Payson Unified District 95,776 254,242 350,018 \$66,459 \$38,196 040312000 Pine Strawberry Elementary District 106,089 220,844 \$00 \$50,718 040220000 San Carlos Unified District 108,089 209,473 317,562 \$97,933 \$00 04033000 Tonto Basin Elementary District 10,106 12,436 22,542 \$614 \$40,172 040305000 Young Elementary District 6,197 8,484 14,681 \$9,201 \$26,275 048701000 Destiny School, Inc. 18,200 41,527 59,727 \$00 \$64,072 Charters 048701000 Destiny School, Inc. 18,200 41,527 59,727 \$00 \$64,072 Charter Totals 421,368 909,340 1,330,708 \$212,529 \$243,546 Graham County Solo \$00 Solo \$00 050207000 Fit momas Unified District 57,129 79,683 1	040241000	Hayden-Winkelman Unified District	60,240	51,032	111,272	\$8,536	\$10,566	
040312000 Pine Strawberry Elementary District 6,245 16,649 22,894 \$0 \$50,718 040220000 San Carlos Unified District 100,069 209,473 317,662 \$97,933 \$0 040330000 Young Elementary District 10,106 12,436 22,542 \$814 \$40,172 040305000 Young Elementary District 6,197 8,484 14,681 \$9,201 \$26,255 District Totals 403,168 867,813 1,270,981 \$212,529 \$179,474 Charter Totals 18,200 41,527 59,727 \$0 \$64,072 Charter Totals 18,200 41,527 59,727 \$0 \$64,072 Gila County Totals 421,368 909,340 1,330,708 \$212,529 \$243,546 Graham County District 57,129 79,583 136,712 \$0 \$105,872 050200000 Bonta Elementary District 57,129 79,583 136,712 \$0 \$105,872 0502010000 Safford Unified District	040240000	Miami Unified District	49,943	137,306	187,249	\$26,458	\$13,138	
040220000 San Carlos Unified District 108,089 209,473 317,562 \$97,933 \$0 040333000 Tonto Basin Elementary District 10,106 12,436 22,542 \$614 \$40,172 040305000 Young Elementary District 6,197 8,484 14,681 \$9,201 \$26,255 District Totals 403,168 867,813 1,270,981 \$212,529 \$179,474 Charters 048701000 Destiny School, Inc. 18,200 41,527 59,727 \$0 \$64,072 Gila County Totals 421,368 909,340 1,330,708 \$212,529 \$243,546 Graham County Districts 41,527 59,727 \$0 \$64,072 050207000 Fit Thomas Unified District 57,129 79,583 136,712 \$0 \$40,938 050207000 Fit Thomas Unified District 29,919 77,604 107,523 \$1,597 \$26,175 050204000 Safford Unified District 6,523 14,971 21,433 \$742 \$49,613	040210000	Payson Unified District	95,776	254,242	350,018	\$66,459	\$38,196	
040333000 Tonto Basin Elementary District 10,106 12,436 22,542 \$614 \$40,172 040305000 Young Elementary District 6,197 8,484 14,681 \$9,201 \$26,255 District Totals 403,168 867,813 1,270,981 \$212,529 \$179,474 Charters 048701000 Destiny School, Inc. 18,200 41,527 59,727 \$0 \$64,072 Charter Totals 18,200 41,527 59,727 \$0 \$64,072 Gila County Totals 421,368 909,340 1,330,708 \$212,529 \$243,546 Graham County Districts 050316000 Bonita Elementary District 57,129 79,583 136,712 \$0 \$105,872 \$050206000 Fit Thomas Unified District 29,919 77,604 107,523 \$1,597 \$26,175 050201000 Saford Unified District 10,443 372,418 472,861 \$0 \$0 \$0 \$0 \$0 \$50305000 \$500,571	040312000	Pine Strawberry Elementary District	6,245	16,649	22,894	\$0	\$50,718	
040305000 Young Elementary District 6,197 8,484 14,681 \$9,201 \$26,255 District Totals 403,168 867,813 1,270,981 \$212,529 \$179,474 Charters 048701000 Destiny School, Inc. 18,200 41,527 59,727 \$0 \$64,072 Charter Totals 18,200 41,527 59,727 \$0 \$64,072 Gila County Totals 421,368 909,340 1,330,708 \$212,529 \$243,546 Graham County District 050316000 Bonita Elementary District 4,130 8,631 12,761 \$0 \$40,938 050207000 Ft Thomas Unified District 29,919 77,604 107,523 \$1,597 \$26,175 050201000 Salford Unified District 100,443 372,418 472,861 \$0 \$0 050204000 Thatcher Unified District 14,601 111,922 126,523 \$23,600 \$72,791 050204000 District Totals	040220000	San Carlos Unified District	108,089	209,473	317,562	\$97,933	\$0	
District Totals 403,168 867,813 1,270,981 \$212,529 \$179,474 Charters	040333000	Tonto Basin Elementary District	10,106	12,436	22,542	\$614	\$40,172	
Charters 048701000 Destiny School, Inc. 18,200 41,527 59,727 \$0 \$64,072 Charter Totals 18,200 41,527 59,727 \$0 \$64,072 Gila County Totals 421,368 909,340 1,330,708 \$212,529 \$243,546 Graham County Districts 0 \$66,072 \$0 \$64,072 050316000 Bonita Elementary District 4,130 8,631 1,2,761 \$0 \$40,938 050207000 Ft Thomas Unified District 57,129 79,863 138,712 \$0 \$64,072 050305000 Salmon Lified District 100,443 372,418 472,861 \$0 \$0 050305000 Solmonn Elementary District 100,443 372,418 472,861 \$0 \$0 050305000 Solmonn Elementary District 14,601 111,922 12,623 \$23,600 \$72,791 District Totals 212,745 665,068 877,813 \$25,999 \$295,389 Charter S 0	040305000	Young Elementary District	6,197	8,484	14,681	\$9,201	\$26,255	
048701000 Destiny School, Inc. 18,200 41,527 59,727 \$0 \$64,072 Charter Totals 18,200 41,527 59,727 \$0 \$64,072 Gila County Totals 421,368 909,340 1,330,708 \$212,529 \$243,546 Graham County Districts 0 50,0727 \$0 \$40,938 050316000 Bonita Elementary District 4,130 8,631 12,761 \$0 \$40,938 050207000 Ft Thomas Unified District 57,129 79,583 136,712 \$0 \$40,938 050201000 Safford Unified District 29,919 77,604 107,523 \$1,597 \$26,175 050204000 Fit Thomas Unified District 100,443 372,418 472,861 \$0 \$0 050305000 Solomon Elementary District 6,523 14,910 21,433 \$742 \$49,613 050204000 Thatcher Unified District 14,601 111,922 126,523 \$23,660 \$72,791 District Solomon Discovery Plus Aca		District Totals	403,168	867,813	1,270,981	\$212,529	\$179,474	
Charter Totals 18,200 41,527 59,727 \$0 \$64,072 Gila County Totals 421,368 909,340 1,330,708 \$212,529 \$243,546 Graham County Districts 050316000 Bonita Elementary District 4,130 8,631 12,761 \$0 \$40,938 050207000 Ft Thomas Unified District 57,129 79,583 136,712 \$0 \$105,872 050206000 Pima Unified District 29,919 77,604 107,523 \$1,597 \$28,175 050201000 Safford Unified District 100,443 372,418 472,661 \$00 \$0 050305000 Solomon Elementary District 6,523 14,910 21,433 \$742 \$49,613 050204000 Thatcher Unified District 14,601 111,922 126,523 \$23,660 \$77,791 05305000 Discovery Plus Academy 3,019 11,952 14,971 \$3,398 \$116,660 058701000 Gita Educational Group dba Gila Preparat 0 0 0 \$3,053 </td <td></td> <td>Charters</td> <td></td> <td></td> <td></td> <td></td> <td></td>		Charters						
Charter Totals 18,200 41,527 59,727 \$0 \$64,072 Gila County Totals 421,368 909,340 1,330,708 \$212,529 \$243,546 Graham County Districts 050316000 Bonita Elementary District 4,130 8,631 12,761 \$0 \$40,938 050207000 Ft Thomas Unified District 57,129 79,583 136,712 \$0 \$105,872 050206000 Pima Unified District 29,919 77,604 107,523 \$1,597 \$28,175 050201000 Safford Unified District 100,443 372,418 472,661 \$00 \$0 050305000 Solomon Elementary District 6,523 14,910 21,433 \$742 \$49,613 050204000 Thatcher Unified District 14,601 111,922 126,523 \$23,660 \$77,791 05305000 Discovery Plus Academy 3,019 11,952 14,971 \$3,398 \$116,660 058701000 Gita Educational Group dba Gila Preparat 0 0 0 \$3,053 </td <td>048701000</td> <td>Destiny School, Inc.</td> <td>18,200</td> <td>41,527</td> <td>59,727</td> <td>\$0</td> <td>\$64,072</td>	048701000	Destiny School, Inc.	18,200	41,527	59,727	\$0	\$64,072	
Graham County Districts 050316000 Bonita Elementary District 4,130 8,631 12,761 \$0 \$40,938 050207000 Ft Thomas Unified District 57,129 79,583 136,712 \$0 \$105,872 05020000 Pima Unified District 29,919 77,604 107,523 \$1,597 \$26,175 050201000 Safford Unified District 100,443 372,418 472,861 \$0 \$0 050305000 Solomon Elementary District 6,523 14,910 21,433 \$742 \$49,613 050204000 Thatcher Unified District 14,601 111,922 126,523 \$23,660 \$72,791 District Totals 212,745 665,068 877,813 \$25,999 \$295,389 Charters 058703000 Discovery Plus Academy 3,019 11,952 14,971 \$3,398 \$16,653 058701000 Gila Educational Group dba Gila Preparat 0 0 0 \$3,693 Charter Totals		Charter Totals						
Districts 050316000 Bonita Elementary District 4,130 8,631 12,761 \$0 \$40,938 050207000 Ft Thomas Unified District 57,129 79,583 136,712 \$0 \$105,872 050206000 Pima Unified District 29,919 77,604 107,523 \$1,597 \$26,175 050201000 Safford Unified District 100,443 372,418 472,861 \$0 \$0 \$0 050201000 Salford Unified District 14,601 111,922 126,523 \$23,660 \$72,791 District Totals 212,745 665,068 877,813 \$25,999 \$295,389 Charters 058703000 Discovery Plus Academy 3,019 11,952 14,971 \$3,398 \$12,660 058701000 Gila Educational Group dba Gila Preparat 0 0 0 \$3,693 Charter Totals 3,019 11,952 14,971 \$3,398 \$16,553 Greenlee County Greenlee County 5113 11,148 16,261		Gila County Totals	421,368	909,340	1,330,708	\$212,529	\$243,546	
Districts 050316000 Bonita Elementary District 4,130 8,631 12,761 \$0 \$40,938 050207000 Ft Thomas Unified District 57,129 79,583 136,712 \$0 \$105,872 050206000 Pima Unified District 29,919 77,604 107,523 \$1,597 \$26,175 050201000 Safford Unified District 100,443 372,418 472,861 \$0 \$0 \$0 050201000 Salford Unified District 14,601 111,922 126,523 \$23,660 \$72,791 District Totals 212,745 665,068 877,813 \$25,999 \$295,389 Charters 058703000 Discovery Plus Academy 3,019 11,952 14,971 \$3,398 \$12,660 058701000 Gila Educational Group dba Gila Preparat 0 0 0 \$3,693 Charter Totals 3,019 11,952 14,971 \$3,398 \$16,553 Greenlee County Greenlee County 5113 11,148 16,261	Graham Co	punty						
050316000 Bonita Elementary District 4,130 8,631 12,761 \$0 \$40,938 050207000 Ft Thomas Unified District 57,129 79,583 136,712 \$0 \$105,872 050206000 Pima Unified District 29,919 77,604 107,523 \$1,597 \$26,175 050201000 Safford Unified District 100,443 372,418 472,861 \$0 \$0 050305000 Solomon Elementary District 6,523 14,910 21,433 \$742 \$49,613 050204000 Thatcher Unified District 14,601 111,922 126,523 \$23,660 \$72,791 District Totals 212,745 665,068 877,813 \$25,999 \$295,389 Charters C 0 0 0 \$3,398 \$12,660 058703000 Discovery Plus Academy 3,019 11,952 14,971 \$3,398 \$16,353 Graham County Totals 215,764 677,020 892,784 \$29,397 \$311,742 Greenlee County Distric		-						
050207000 Ft Thomas Unified District 57,129 79,583 136,712 \$0 \$105,872 050206000 Pima Unified District 29,919 77,604 107,523 \$1,597 \$26,175 050201000 Safford Unified District 100,443 372,418 472,861 \$0 \$0 050305000 Solomon Elementary District 6,523 14,910 21,433 \$742 \$49,613 050204000 Thatcher Unified District 14,601 111,922 126,523 \$23,660 \$72,791 District Totals 212,745 665,068 877,813 \$25,999 \$295,389 Charters 058703000 Discovery Plus Academy 3,019 11,952 14,971 \$3,398 \$16,353 Charter Totals 3,019 11,952 14,971 \$3,398 \$16,353 Graham County Totals 215,764 677,020 892,784 \$29,397 \$311,742 Greenlee County 060203000 Clifton Unified District 5,113 11,148	050040000		1.100	0.004	40 704		¢ 40,000	
050206000 Pima Unified District 29,919 77,604 107,523 \$1,597 \$26,175 050201000 Safford Unified District 100,443 372,418 472,861 \$0 \$0 050305000 Solomon Elementary District 6,523 14,910 21,433 \$742 \$49,613 050204000 Thatcher Unified District 14,601 111,922 126,523 \$23,660 \$72,791 District Totals 212,745 665,068 877,813 \$25,999 \$295,389 Charters 0 0 0 0 \$3,398 \$12,660 058703000 Discovery Plus Academy 3,019 11,952 14,971 \$3,398 \$12,660 058701000 Gila Educational Group dba Gila Preparat 0 0 0 \$3,398 \$12,660 058701000 Gila Educational Group dba Gila Preparat 0 0 0 \$3,398 \$12,660 058701000 Gila Educational Group dba Gila Preparat 0 0 \$892,784 \$29,397 \$311,742 <t< td=""><td></td><td></td><td>,</td><td></td><td></td><td></td><td></td></t<>			,					
050201000 Safford Unified District 100,443 372,418 472,861 \$0 \$0 050305000 Solomon Elementary District 6,523 14,910 21,433 \$742 \$49,613 050204000 Thatcher Unified District 14,601 111,922 126,523 \$23,660 \$72,791 District Totals 212,745 665,068 877,813 \$25,999 \$295,389 Charters 0 0 0 0 0 \$3,398 \$12,660 058703000 Discovery Plus Academy 3,019 11,952 14,971 \$3,398 \$12,660 058701000 Gila Educational Group dba Gila Preparat 0 0 0 \$3,693 Charter Totals 3,019 11,952 14,971 \$3,398 \$16,353 Greenlee County Graham County Totals 215,764 677,020 892,784 \$29,397 \$311,742 Districts Districts 0 5,113 11,148 16,261 \$512 \$62,015 060203000 Clifton Unified						Ŧ -		
050305000 Solomon Elementary District 6,523 14,910 21,433 \$742 \$49,613 050204000 Thatcher Unified District 14,601 111,922 126,523 \$23,660 \$72,791 District Totals 212,745 665,068 877,813 \$25,999 \$295,389 Charters 0 0 0 \$3,398 \$12,660 058703000 Discovery Plus Academy 3,019 11,952 14,971 \$3,398 \$12,660 058701000 Gila Educational Group dba Gila Preparat 0 0 0 \$3,398 \$12,660 058701000 Gila Educational Group dba Gila Preparat 0 0 0 \$3,398 \$12,660 058701000 Gila Educational Group dba Gila Preparat 0 0 0 \$3,398 \$12,660 058701000 Gila Educational Group dba Gila Preparat 0 0 0 \$3,398 \$16,353 Greenlee County Greenlee County Districts 0 5,113 11,148 16,261 \$512 \$62,015 <td></td> <td></td> <td></td> <td></td> <td></td> <td></td> <td></td>								
050204000 Thatcher Unified District 14,601 111,922 126,523 \$23,660 \$72,791 District Totals 212,745 665,068 877,813 \$25,999 \$295,389 Charters 058703000 Discovery Plus Academy 3,019 11,952 14,971 \$3,398 \$12,660 058701000 Gila Educational Group dba Gila Preparat 0 0 0 \$3,693 Charter Totals 3,019 11,952 14,971 \$3,398 \$16,353 Graham County Totals 215,764 677,020 892,784 \$29,397 \$311,742 Greenlee County Districts 215,764 677,020 892,784 \$29,397 \$311,742 D60203000 Clifton Unified District 5,113 11,148 16,261 \$512 \$62,015 060220000 Duncan Unified District 5,113 11,148 16,261 \$512 \$62,015 060218000 Morenci Unified District 0 59,700 \$52,700 \$20,540 \$24,335 060218000 Morenci Unified District								
District Totals 212,745 665,068 877,813 \$25,999 \$295,389 Charters Charters Charters Charters Charter State of the								
Charters 058703000 Discovery Plus Academy 3,019 11,952 14,971 \$3,398 \$12,660 058701000 Gila Educational Group dba Gila Preparat 0 0 0 \$0 \$3,693 Charter Totals 3,019 11,952 14,971 \$3,398 \$16,353 Graham County Totals 215,764 677,020 892,784 \$29,397 \$311,742 Greenlee County Districts 215,764 677,020 892,784 \$29,397 \$311,742 060203000 Clifton Unified District 5,113 11,148 16,261 \$512 \$62,015 060202000 Duncan Unified District 0 55,700 \$20,540 \$24,335 060218000 Morenci Unified District 0 99,739 \$9,485 \$94,938	050204000							
058703000 Discovery Plus Academy 3,019 11,952 14,971 \$3,398 \$12,660 058701000 Gila Educational Group dba Gila Preparat 0 0 0 \$0 \$3,693 Charter Totals 3,019 11,952 14,971 \$3,398 \$12,660 Graham County Totals 3,019 11,952 14,971 \$3,398 \$16,353 Greenlee County 215,764 677,020 892,784 \$29,397 \$311,742 Districts Districts 215,764 677,020 892,784 \$29,397 \$311,742 060203000 Clifton Unified District 5,113 11,148 16,261 \$512 \$62,015 060202000 Duncan Unified District 0 55,700 \$20,540 \$24,335 060218000 Morenci Unified District 0 99,739 99,739 \$9,485 \$94,938		District Totals	212,745	005,008	011,013	\$Z0,999	\$295,369	
058701000 Gila Educational Group dba Gila Preparat 0 0 0 \$0 \$3,693 Charter Totals 3,019 11,952 14,971 \$3,398 \$16,353 Graham County Totals 215,764 677,020 892,784 \$29,397 \$311,742 Greenlee County Districts 2 11,148 16,261 \$512 \$62,015 060203000 Clifton Unified District 5,113 11,148 16,261 \$512 \$62,015 060202000 Duncan Unified District 0 99,739 99,739 \$94,835 \$94,938		Charters						
Charter Totals 3,019 11,952 14,971 \$3,398 \$16,353 Graham County Totals 215,764 677,020 892,784 \$29,397 \$311,742 Greenlee County Districts 215,764 677,020 892,784 \$29,397 \$311,742 D60203000 Clifton Unified District 5,113 11,148 16,261 \$512 \$62,015 060202000 Duncan Unified District 0 55,700 \$52,700 \$20,540 \$24,335 060218000 Morenci Unified District 0 99,739 \$99,485 \$94,938	058703000	Discovery Plus Academy	3,019	11,952	14,971	\$3,398	\$12,660	
Graham County Totals 215,764 677,020 892,784 \$29,397 \$311,742 Greenlee County Districts 2000000000000000000000000000000000000	058701000	Gila Educational Group dba Gila Preparat	0	0	0	\$0	\$3,693	
Greenlee County Districts 060203000 Clifton Unified District 5,113 11,148 16,261 \$512 \$62,015 060202000 Duncan Unified District 0 55,700 \$52,540 \$24,335 060218000 Morenci Unified District 0 99,739 99,739 \$94,835		Charter Totals	3,019	11,952	14,971	\$3,398	\$16,353	
Districts 060203000 Clifton Unified District 5,113 11,148 16,261 \$512 \$62,015 060202000 Duncan Unified District 0 55,700 \$50,540 \$24,335 060218000 Morenci Unified District 0 99,739 99,485 \$94,938		Graham County Totals	215,764	677,020	892,784	\$29,397	\$311,742	
060203000 Clifton Unified District 5,113 11,148 16,261 \$512 \$62,015 060202000 Duncan Unified District 0 55,700 \$50,700 \$20,540 \$24,335 060218000 Morenci Unified District 0 99,739 99,739 \$94,835	Greenlee C	ounty						
060202000 Duncan Unified District 0 55,700 \$20,540 \$24,335 060218000 Morenci Unified District 0 99,739 99,739 \$94,855 \$94,938		Districts						
060218000 Morenci Unified District 0 99,739 99,739 \$9,485 \$94,938	060203000	Clifton Unified District	5,113	11,148	16,261	\$512	\$62,015	
060218000 Morenci Unified District 0 99,739 99,739 \$9,485 \$94,938	060202000	Duncan Unified District	0					
	060218000	Morenci Unified District	0	99,739	99,739	\$9,485		
		District Totals	5,113	166,587	171,700	\$30,537	\$181,288	

Greenlee County Totals

36

5,113

166,587

171,700

\$30,537

\$181,288

Food Service Program Information

	ME		Value of	Food Services Expeditures Funds 001, 610		
La Paz Cou	inty	Breakfasts	Lunches	Totals	Donated Commodities	and 625
	Districts					
150576000	Bicentennial Union High School District	15,211	19,056	34,267	\$668	\$2,208
150426000	Bouse Elementary District	6,241	5,813	12,054	\$312	\$31,938
150227000	Parker Unified School District	72,779	239,972	312,751	\$3,123	\$55,501
150404000	Quartzsite Elementary District	27,168	40,468	67,636	\$12,315	\$32,209
150430000	Salome Consolidated Elementary District	13,478	15,707	29,185	\$517	\$59,713
150419000	Wenden Elementary District	13,659	15,149	28,808	\$9,353	\$91,904
	District Totals	148,536	336,165	484,701	\$26,288	\$273,473
	La Paz County Totals	148,536	336,165	484,701	\$26,288	\$273,473

Breakfasts

Lunches

Value of Donated Totals Commodities Food Services Expeditures Funds 001, 610 and 625

Maricopa County

	Districts					
070516000	Agua Fria Union High School District	90,045	309,799	399,844	\$6,437	\$21,907
070363000	Aguila Elementary District	14,970	25,628	40,598	\$338	(\$7,421)
070468000	Alhambra Elementary District	911,515	2,455,254	3,366,769	\$317,747	\$362,908
070447000	Arlington Elementary District	25,083	44,322	69,405	\$0	\$33,304
070444000	Avondale Elementary District	296,979	887,912	1,184,891	\$144,946	\$400,707
070431000	Balsz Elementary District	455,016	536,792	991,808	\$0	\$79,380
070433000	Buckeye Elementary District	122,498	570,405	692,903	\$97,680	\$280,927
070501000	Buckeye Union High School District	52,207	195,668	247,875	\$2,468	\$20,488
070483000	Cartwright Elementary District	710,788	2,847,861	3,558,649	\$569,503	\$254,345
070293000	Cave Creek Unified District	31,119	388,787	419,906	\$99,793	\$26,972
070280000	Chandler Unified District	562,114	2,981,630	3,543,744	\$180,453	\$585,330
070414000	Creighton Elementary District	918,663	1,095,619	2,014,282	\$156,867	\$101,910
070297000	Deer Valley Unified District	564,338	3,385,676	3,950,014	\$0	\$362,857
070289000	Dysart Unified District	970,213	2,802,864	3,773,077	\$844,864	\$236,880
070298000	Fountain Hills Unified District	21,411	146,336	167,747	\$0	\$36,600
070445000	Fowler Elementary District	350,380	752,311	1,102,691	\$4,121	\$65,884
070224000	Gila Bend Unified District	63,889	61,629	125,518	\$0	\$33,785
070241000	Gilbert Unified District	543,740	3,452,363	3,996,103	\$266,480	\$271,274
070440000	Glendale Elementary District	897,769	2,151,123	3,048,892	\$274,281	\$0
070505000	Glendale Union High School District	358,469	1,313,949	1,672,418	\$117,910	\$105,838
070260000	Higley Unified School District	29,400	1,038,773	1,068,173	\$143,538	\$185,701
070405000	Isaac Elementary District	521,075	1,385,860	1,906,935	\$11,176	\$122,733
070428000	Kyrene Elementary District	173,835	1,761,737	1,935,572	\$287,351	\$126,912
070459000	Laveen Elementary District	270,629	697,546	968,175	\$83,433	\$58,819
070425000	Liberty Elementary District	68,707	378,289	446,996	\$308,379	\$28,706
070479000	Litchfield Elementary District	426,232	1,982,268	2,408,500	\$606,013	\$128,484
070465000	Littleton Elementary District	570,545	759,906	1,330,451	\$94,986	\$93,920
070438000	Madison Elementary District	324,693	689,317	1,014,010	\$85,448	\$48,347
070204000	Mesa Unified District	3,309,195	7,843,250	11,152,445	\$272,569	\$629,325
070386000	Mobile Elementary District	1,744	3,534	5,278	\$100	\$40,673
070375000	Morristown Elementary District	6,959	23,123	30,082	\$14,052	\$46,036
070421000	Murphy Elementary District	183,643	401,713	585,356	\$225,235	\$103,208
070381000	Nadaburg Unified School District	42,269	131,382	173,651	\$21,341	\$9,133
070408000	Osborn Elementary District	257,984	544,583	802,567	\$82,773	\$70,054
070449000	Palo Verde Elementary District	19,413	77,883	97,296	\$23,055	\$11,921
070394000	Paloma School District	11,833	14,143	25,976	\$1,124	\$41,424
070269000	Paradise Valley Unified District	914,621	2,323,719	3,238,340	\$182,692	\$163,575
070492000	Pendergast Elementary District	678,346	1,493,059	2,171,405	\$298,890	\$220,655
070211000	Peoria Unified School District	748,128	3,261,116	4,009,244	\$743,790	\$284,793
070401000	Phoenix Elementary District	570,955	1,391,117	1,962,072	\$128,564	\$0
070510000	Phoenix Union High School District	947,354	2,725,129	3,672,483	\$179,841	\$200,184
070295000	Queen Creek Unified District	91,466	600,769	692,235	\$52,571	\$75,938
070402000	Riverside Elementary District	84,835	117,881	202,716	\$31,996	\$0
070466000	Roosevelt Elementary District	1,631,195	1,799,628	3,430,823	\$357,224	\$0
070290000	Saddle Mountain Unified School District	81,803	186,531	268,334	\$0	\$36,597
070248000	Scottsdale Unified District	684,656	1,937,470	2,622,126	\$416,148	\$121,380
070371000	Sentinel Elementary District	4,483	5,820	10,303	\$0	\$35,970
070403000	Tempe School District	526,807	1,729,908	2,256,715	\$382,572	\$580,332

Breakfasts

Lunches

Totals

Food ServicesValue ofExpedituresDonatedFunds 001, 610Commoditiesand 625

Maricopa County

	Districts					
070513000	Tempe Union High School District	6,535	62,952	69,487	\$0	\$56,363
070417000	Tolleson Elementary District	400,253	444,120	844,373	\$0 \$0	\$00,303
070514000	Tolleson Union High School District	261,173	723,915	985,088	\$75,175	\$44,891
070462000	Union Elementary District	201,173	266,666	493,737	\$75,175 \$0	\$23,279
				,		
070406000	Washington Elementary School District	2,525,476	3,692,946	6,218,422	\$269,378	\$307,294
070209000	Wickenburg Unified District	56,174	160,422	216,596	\$66,091	\$19,541
070407000	Wilson Elementary District	94,231	238,575	332,806	\$50,084	\$22,321
	District Totals	24,714,924	67,300,978	92,015,902	\$8,579,477	\$7,212,384
	Charters					
078604000	Academy Of Excellence, Inc.	9,462	13,582	23,044	\$0	\$1,148
078701000	Acclaim Charter School	5,554	43,970	49,524	\$0	\$50,025
078501000	Ahwatukee Foothills Prep, Inc.	0	31,662	31,662	\$0	\$23,229
078967000	All Aboard Charter School	6,823	14,786	21,609	\$0	\$40,964
078989000	American Basic Schools LLC	0	106,020	106,020	\$0	\$13,665
078950000	American Charter Schools Foundation d.b.	0	27,163	27,163	\$0	\$32,325
078948000	American Charter Schools Foundation d.b.	0	40,379	40,379	\$0	\$6,536
078951000	American Charter Schools Foundation d.b.	0	25,619	25,619	\$0	\$7,804
078983000	American Charter Schools Foundation d.b.	11,674	47,575	59,249	\$0	\$9,557
078517000	American Charter Schools Foundation d.b.	0	36,158	36,158	\$0	\$1,316
078956000	American Charter Schools Foundation d.b.	6,102	44,018	50,120	\$0	\$3,743
078665000	Arizona Academy of Science And Technol	0	14,363	14,363	\$0	\$12,027
078988000	Ball Charter Schools (Dobson)	0	44,803	44,803	\$0	\$21,427
078987000	Ball Charter Schools (Hearn)	0	49,433	49,433	\$0	\$15,214
078972000	Bell Canyon Charter School, Inc	4,945	22,166	27,111	\$3,467	\$0
078613000	Boys & Girls Clubs of the East Valley dba	8,404	34,110	42,514	\$0	\$3,103
078565000	CAFA, Inc. dba Learning Foundation and	0	10,967	10,967	\$0	\$15,000
078564000	CAFA, Inc. dba Learning Foundation and	0	14,643	14,643	\$0	\$25,000
098749000	CAFA, Inc. dba Learning Foundation Perfo	0	13,496	13,496	\$0	\$25,000
078959000	Camelback Education, Inc	10,963	51,652	62,615	\$0	\$40,000
078902000	Carden Traditional School of Glendale, Inc	0	14,068	14,068	\$0	\$858
078909000	Carden Traditional School of Surprise, Inc.	0	44,534	44,534	\$0	\$2,470
078550000	Challenge Foundation Academies of Arizo	2,230	10,546	12,776	\$0	\$0
078772000	Challenge School, Inc.	5,096	43,258	48,354	\$0	\$118,680
078549000	Choice Academies, Inc.	0	5,126	5,126	\$11,868	\$1,273
078744000	Choice Education & Development Corp	1,350	6,472	7,822	\$0	\$1,191
078916000	Choice Education and Development Corpo	5,501	13,126	18,627	\$0	\$65,036
078915000	Choice Education and Development Corpo	22,508	83,411	105,919	\$0	\$50,516
078917000	Choice Education and Development Corpo	0	25,918	25,918	\$0	\$25,477
078971000	Choice Education and Development Corpo	0	15,856	15,856	\$0	\$5,576
078995000	Cholla Academy	0	26,489	26,489	\$0	\$17,401
078530000	Concordia Charter School, Inc.	8,581	8,756	17,337	\$0	\$5,727
078975000	Cortez Park Charter Middle School, Inc.	6,435	24,229	30,664	\$1,787	\$12,953
078569000	Daisy Education Corporation dba Sonoran	0	6,524	6,524	\$0	\$0
	DCS Partner, Inc. dba Destiny Community	0	11,777	11,777	\$0	\$0
078509000	East Mesa Charter Elementary School, Inc	12,227	58,414	70,641	\$4,301	\$113,827
078990000	E-cademie, A Charter School	0	0	0	\$0	\$2,547
078740000	Edkey, Inc Redwood Academy	4,291	8,951	13,242	\$0 \$0	\$8,704

Breakfasts

ts Lunches

Value of Donated Totals Commodities Food Services Expeditures Funds 001, 610 and 625

Maricopa County

	Charters					
078541000	Educational Enterprises, Inc.	0	22,877	22,877	\$0	\$23,934
078718000	El Dorado Public Charter High School	0	13,153	13,153	\$0	\$1,834
078664000	Employ-Ability Unlimited, Inc.	0	22,966	22,966	\$0	\$7,414
078505000	Esperanza Community Collegial Academy	0	4,400	4,400	\$0	\$9
078711000	Espiritu Community Development Corp.	110,572	112,526	223,098	\$15,087	\$0
078901000	Excalibur Charter School Inc	15,237	41,358	56,595	\$80,085	\$0
078608000	Florence Crittenton Services of Arizona, In	21,065	33,042	54,107	\$34,228	\$32,008
078570000	Gilbert Arts Academy Public Charter Elem	0	14,402	14,402	\$0	\$0
078998000	Happy Valley School, Inc.	0	53,766	53,766	\$0	\$12,366
078519000	Imagine Charter Elementary at Camelback	28,656	53,289	81,945	\$0	\$55,192
078520000	Imagine Charter Elementary at Desert We	21,803	78,093	99,896	\$3,066	\$90,714
078535000	Imagine Elementary at Avondale, LLC	18,045	49,341	67,386	\$5,277	\$0
078536000	Imagine Elementary at Coolidge, LLC	16,605	43,970	60,575	\$5,154	\$58,759
078523000	Imagine Elementary at Tempe, Inc.	15,887	38,358	54,245	\$1,472	\$43,457
078553000	Imagine Middle at Avondale, LLC	1,113	5,784	6,897	\$931	\$0
078531000	Imagine Middle at Camelback, LLC	7,209	16,153	23,362	\$0	\$32,324
078547000	Imagine Middle at Coolidge, LLC	2,898	10,639	13,537	\$0	\$25,544
078532000	Imagine Middle at Desert West, LLC	6,329	26,380	32,709	\$0	\$27,671
078521000	Imagine Middle at East Mesa, Inc.	1,416	7,099	8,515	\$0	\$10,878
078552000	Imagine Middle at Superstition, LLC	856	5,513	6,369	\$0	\$11,443
078522000	Imagine Middle at Surprise, Inc.	1,744	14,960	16,704	\$0	\$0
078537000	Imagine Preparatory at Superstition, LLC	3,737	11,254	14,991	\$2,323	\$20,345
078538000	Imagine Preparatory High School at Surpri	919	9,270	10,189	\$0	\$0
078751000	Integrity Education Incorporated	7,080	9,128	16,208	\$0	\$641
078928000	James Sandoval Preparatory High School	0	17,936	17,936	\$0	\$4,785
078968000	LEAD Charter Schools	0	20,634	20,634	\$0	\$1,275
078507000	Legacy Education Group	0	9,720	9,720	\$2,197	\$29,129
078685000	Legacy Schools	0	34,250	34,250	\$8,784	\$20,666
078571000	Liberty Arts Academy Public Charter Elem	0	14,558	14,558	\$0	\$24,623
078647000	Maricopa County Community College Distr	0	11,421	11,421	\$0	\$0
078949000	Maya Public Charter High School	0	38,512	38,512	\$0	\$1,818
078976000	Midtown Primary School	0	12,430	12,430	\$0	\$561
078904000	Mission Charter School, Inc.	0	7,725	7,725	\$0	\$630
078982000	Montezuma Public Charter Middle School	149	1,987	2,136	\$0	\$854
078556000	Morrison Education Group, Inc.	1,637	11,413	13,050	\$0	\$0
078555000	New Destiny Leadership Charter School	2,631	3,067	5,698	\$0	\$2,055
078771000	New Horizon School for the Performing Art	0	18,239	18,239	\$0	\$1,557
078930000	Noah Webster Basic School	0	80,393	80,393	\$0	\$92,099
078603000	OMEGA SCHOOLS d.b.a. Omega Acade	22,036	58,275	80,311	\$0	\$41,137
078940000	Pan-American Elementary Charter	26,284	57,623	83,907	\$0	\$9,267
078544000	Paragon Education Corporation	0	12,731	12,731	\$0	\$0
078912000	Paragon Management, Inc.	0	122,194	122,194	\$24,292	\$0
078905000	Paramount Education Studies Inc	0	22,059	22,059	\$0	\$0
078621000	Partnership with Parents, Inc.	6,660	58,632	65,292	\$0	\$21,421
078792000	Pathfinder Charter School Foundation	46,586	77,776	124,362	\$0	\$33,271
078714000	Phoenix Advantage Charter School, Inc.	36,275	94,133	130,408	\$0	\$24,195
078716000	Phoenix Education Management, LLC,	14,041	71,706	85,747	\$0	\$76,962
078670000	Precision Academy Systems, Inc	10,340	43,861	54,201	\$8,944	\$32,036

Breakfasts

Lunches

Value of Donated Totals Commodities

Food Services Expeditures Funds 001, 610 and 625

Maricopa County

	Charters					
078560000	Research Based Education Corporation	7,881	8,699	16,580	\$0	\$10,232
078508000	Rosefield Charter Elementary School, Inc.	4,872	27,696	32,568	\$4,005	\$0
078656000	Salt River Pima-Maricopa Community Sch	71,151	118,923	190,074	\$0	\$0
078973000	Sierra Vista Charter School, Inc.	10,408	46,320	56,728	\$3,159	\$113,871
078914000	Skyline Schools, Inc.	14,054	31,918	45,972	\$0	\$107,747
078999000	South Pointe Public Charter Elementary S	33,812	63,035	96,847	\$0	\$57,272
078765000	South Pointe Public Charter Junior High S	8,018	29,750	37,768	\$0	\$28,945
078924000	Success School	9,853	38,624	48,477	\$0	\$12,290
078952000	Summit Public Charter High School	4,303	25,143	29,446	\$0	\$275
078551000	Teleos Preparatory Academy	7,571	23,667	31,238	\$0	\$0
078954000	Tempe Accelerated Public Charter High S	1,978	18,997	20,975	\$0	\$5,796
078747000	Tertulia	0	32,855	32,855	\$0	\$21,225
078757000	Victory High School, Inc.	0	1,776	1,776	\$0	\$580
078567000	Vista Grove Preparatory Academy Public	8,639	19,074	27,713	\$0	\$2,683
078946000	Vista Grove Preparatory Academy Public	857	3,261	4,118	\$0	\$933
078935000	West Gilbert Charter Elementary School, I	0	48,841	48,841	\$4,497	\$97,765
078974000	West Gilbert Charter Middle School, Inc.	0	10,240	10,240	\$1,116	\$22,911
078548000	West Valley Arts and Technology Academ	6,133	39,223	45,356	\$0	\$13,886
078933000	Youngtown Public Charter School	10,680	19,160	29,840	\$1,191	\$20,000
	Charter Totals	780,166	3,300,218	4,080,384	\$227,232	\$2,168,603

Maricopa County Totals

25,495,090 70,601,196 96,096,286 \$8,806,710 \$9,380,986

Mohave County

	Districts					
080415000	Bullhead City School District	127,499	444,937	572,436	\$9,130	\$30,000
080214000	Colorado City Unified District	0	37,045	37,045	\$0	\$7,769
080502000	Colorado River Union High School District	28,123	217,797	245,920	\$11,238	\$12,352
080303000	Hackberry School District	3,376	4,392	7,768	\$2,137	\$0
080220000	Kingman Unified School District	187,501	651,537	839,038	\$57,131	\$69,549
080201000	Lake Havasu Unified District	188,278	668,896	857,174	\$0	\$65,650
080416000	Mohave Valley Elementary District	64,605	234,047	298,652	\$31,717	\$0
080306000	Owens-Whitney Elementary District	1,534	3,470	5,004	\$930	\$0
080208000	Peach Springs Unified District	19,237	24,738	43,975	\$868	\$0
080313000	Yucca Elementary District	0	3,643	3,643	\$0	\$11,159
	District Totals	620,153	2,290,502	2,910,655	\$113,151	\$196,479
	Charters					
088750000	Lake Havasu Charter School, Inc.	2,059	12,263	14,322	\$0	\$8,526
088702000	Telesis Center for Learning, Inc.	11,874	23,350	35,224	\$0	\$44,568
	Charter Totals	13,933	35,613	49,546	\$0	\$53,094
	Mohave County Totals	634,086	2,326,115	2,960,201	\$113,151	\$249,573

Food Service Program Information

	ME	NEALS SERVED			Value of Donated	Food Services Expeditures Funds 001, 610
		Breakfasts	Lunches	Totals	Commodities	and 625
Navajo Cou	unty					
	Districts					
090232000	Blue Ridge Unified District	56,744	179,978	236,722	\$5,407	\$57,145
090225000	Cedar Unified District	53,250	56,610	109,860	\$0	\$15,092
090206000	Heber-Overgaard Unified District	10,727	51,663	62,390	\$20,923	\$38,843
090203000	Holbrook Unified District	98,233	211,206	309,439	\$58,613	\$72,915
090202000	Joseph City Unified District	10,007	34,793	44,800	\$0	\$100,889
090227000	Kayenta Unified District	134,822	279,047	413,869	\$73,379	\$159,249
090204000	Pinon Unified District	117,892	185,475	303,367	\$95,175	\$98,416
090210000	Show Low Unified District	76,388	233,268	309,656	\$315	\$17,545
090205000	Snowflake Unified District	43,670	186,663	230,333	\$0	\$91,348
090220000	Whiteriver Unified District	181,481	322,302	503,783	\$0	\$543,145
090201000	Winslow Unified District	43,310	215,807	259,117	\$0	\$1,145
	District Totals	826,524	1,956,812	2,783,336	\$253,812	\$1,195,732
	Charters					
098745000	Career Development, Inc.	0	1,198	1,198	\$0	\$2,400
098750000	Founding Fathers Academies, Inc	0	22,411	22,411	\$8,076	\$17,267
098748000	Little Singer Community School Board Inc.	13,900	19,443	33,343	\$0	\$8,196
098747000	Shonto Governing Board of Education, In	40,260	72,720	112,980	\$0	\$0
098746000	Shonto Governing Board of Education, Inc.	8,115	16,083	24,198	\$0	\$38,831
	Charter Totals	62,275	131,855	194,130	\$8,076	\$66,694
	Navajo County Totals	888,799	2,088,667	2,977,466	\$261,888	\$1,262,426

Breakfasts

Lunches

Value of Donated Commodities

Totals

Food Services Expeditures Funds 001, 610 and 625

Pima County

	Districts					
100215000	Ajo Unified District	14,859	23,715	38,574	\$787	\$0
100351000	Altar Valley Elementary District	43,298	106,464	149,762	\$26,388	\$0
100210000	Amphitheater Unified District	309,154	1,340,510	1,649,664	\$151,171	\$191,098
100216000	Catalina Foothills Unified District	9,323	278,066	287,389	\$0	\$21,672
100339000	Continental Elementary District	20,392	65,360	85,752	\$2,269	\$36,056
100208000	Flowing Wells Unified District	187,550	658,910	846,460	\$237,053	\$45,000
100240000	Indian Oasis-Baboquivari Unified District	41,751	115,282	157,033	\$0	\$76,697
100206000	Marana Unified District	580,787	1,192,761	1,773,548	\$21,766	\$78,791
100230000	Sahuarita Unified District	118,936	513,479	632,415	\$162,867	\$287,861
100212000	Sunnyside Unified District	699,223	2,316,270	3,015,493	\$0	\$576,218
100213000	Tanque Verde Unified District	11,212	119,367	130,579	\$60,898	\$19,252
100201000	Tucson Unified District	1,597,067	6,026,036	7,623,103	\$0	\$451,508
100220000	Vail Unified District	105,918	851,510	957,428	\$195,945	\$61,746
	District Totals	3,739,470	13,607,730	17,347,200	\$859,144	\$1,845,899
	Charters					
108713000	Academy of Math and Science, Inc.	0	27,585	27,585	\$4,848	\$11,928
108716000	Allsport Academy	517	773	1,290	\$0	\$4
108785000	Aprender Tucson	0	44,619	44,619	\$0	\$13,032
108733000	Arizona Academy of Leadership, Inc.	21,036	43,029	64,065	\$66,667	\$0
108709000	Arizona Community Development Corpora	68,616	38,913	107,529	\$0	\$60,000
108727000	CPLC Community Schools dba Calli Ollin	0	6,034	6,034	\$0	\$1,990
108505000	CPLC Community Schools dba Hiaki High	0	7,893	7,893	\$0	\$4,096
108793000	CPLC Community Schools dba Toltecalli H	0	14,090	14,090	\$0	\$7,736
108502000	Daisy Education Corporation dba Sonoran	26,700	26,756	53,456	\$0	\$0
108789000	Griffin Foundation, Inc. The	0	22,485	22,485	\$0	\$20,343
108726000	Ha:san Educational Services	6,858	11,543	18,401	\$2,741	\$36,335
108730000	Ha:san Educational Services	0	4,682	4,682	\$0	\$15,611
108702000	Luz Academy of Tucson, Inc	810	28,152	28,962	\$0	\$45,000
108798000	Math and Science Success Academy, Inc.	0	15,654	15,654	\$2,602	\$10,180
108799000	Pima Prevention Partnership dba Pima Pa	3,100	7,140	10,240	\$3,634	\$13,504
108711000	Pima Prevention Partnership dba Pima Pa	6,187	14,239	20,426	\$3,318	\$13,603
108744000	Portable Practical Educational Preparation	0	5,662	5,662	\$0	\$5,447
108778000	Presidio School	9,027	27,675	36,702	\$0	\$83,263
108503000	Sonoran Science Academy - Broadway	0	18,226	18,226	\$0	\$0
108504000	Sonoran Science Academy - Davis Month	0	7,115	7,115	\$0	\$0
108772000	Southern Arizona Community Academy, In	5,938	17,286	23,224	\$14,208	\$33,650
108779000	Southgate Academy, Inc.	100,765	118,423	219,188	\$8,574	\$142,209
108714000	Tucson International Academy, Inc.	17,700	43,755	61,455	\$0	\$0
108720000	Tucson Small School Project	0	7,454	7,454	\$0	\$4,281
108729000	Wildcat Secondary School	4,758	12,643	17,401	\$0	\$7,727
	Charter Totals	272,012	571,826	843,838	\$106,591	\$529,938

Pima County Totals

4,011,482 14,179,556 18,191,038 \$965,735 \$2,375,838

Food Services

Value of Expeditures Funds 001, 610 Donated Breakfasts Lunches Totals Commodities and 625 **Pinal County** Districts 110243000 Apache Junction Unified District 119.798 457,010 576.808 \$35.000 \$55.624 110404000 Casa Grande Elementary District 340,247 1,373,206 \$58,270 \$77,670 1,032,959 110502000 Casa Grande Union High School District 57,297 167,827 225,124 \$0 \$34,595 110221000 Coolidge Unified District 159.567 483.238 642.805 \$7,232 \$22.938 110411000 Eloy Elementary District 179,313 196,470 375,783 \$21,209 \$42,257 110201000 Florence Unified School District 187,543 799,531 987,074 \$16,501 \$110,000 110244000 J O Combs Unified School District 80,458 395,482 475,940 \$41,921 \$0 110208000 Mammoth-San Manuel Unified District 59,507 156,260 215,767 \$58,973 \$38,247 110220000 Maricopa Unified School District 341,257 755,862 1,097,119 \$0 \$0 110100000 Mary C O'Brien Accommodation District \$75,109 21,071 31,822 52,893 \$12,513 110302000 **Oracle Elementary District** 17,905 67,950 85,855 \$15,489 \$0 110433000 Picacho Elementary District 0 \$11,524 0 0 \$0 Ray Unified District 21,467 58,806 80,273 110203000 \$0 \$5,000 Red Rock Elementary District 110405000 0 39,826 39,826 \$0 \$15,715 110418000 Sacaton Elementary District 72,184 81,509 153,693 \$10,306 \$85,968 110540000 Santa Cruz Valley Union High School Distr 8,446 \$57,250 30,609 39,055 \$54,979 110424000 Stanfield Elementary District 117,770 179,148 \$24,869 \$41,777 61,378 110215000 Superior Unified School District 27,369 54,708 82,077 \$13,762 \$0 110422000 Toltec Elementary District 120,252 151,329 271,581 \$205,232 \$56,528 **District Totals** 1,875,059 5,078,968 6,954,027 \$557,230 \$749,227

	Pinal County Totals	1,946,748	5,191,458	7,138,206	\$557,230	\$815,566
	Charter Totals	71,689	112,490	184,179	\$0	\$66,339
118702000	Ira H. Hayes Memorial Applied Learning C	3,603	6,518	10,121	\$0	\$26,339
118706000	Akimel O'Otham Pee Posh Charter School	34,043	52,986	87,029	\$0	\$20,000
118705000	Akimel O Otham Pee Posh Charter School	34,043	52,986	87,029	\$0	\$20,000
	Charters					

Santa Cruz County

	Districts					
120201000	Nogales Unified District	280,519	751,815	1,032,334	\$0	\$174,373
120406000	Patagonia Elementary District	0	0	0	\$0	\$5,000
120520000	Patagonia Union High School District	11,555	19,820	31,375	\$6,865	\$5,000
120328000	Santa Cruz Elementary District	7,566	27,114	34,680	\$0	\$19,711
120235000	Santa Cruz Valley Unified District	136,863	478,899	615,762	\$106,885	\$39,877
120425000	Sonoita Elementary District	3,950	14,269	18,219	\$0	\$0
	District Totals	440,453	1,291,917	1,732,370	\$113,750	\$243,961
	Charters					
128703000	Mexicayotl Academy, Inc.	14,318	25,514	39,832	\$0	\$4,800
	Charter Totals	14,318	25,514	39,832	\$0	\$4,800
	Santa Cruz County Totals	454,771	1,317,431	1,772,202	\$113,750	\$248,761

MEALS SERVED

					Value of Donated	Expeditures Funds 001, 610
		Breakfasts	Lunches	Totals	Commodities	and 625
Yavapai Co	punty					
	Districts					
130231000	Ash Fork Joint Unified District	21,086	38,113	59,199	\$10,205	\$111,500
130220000	Bagdad Unified District	0	35,097	35,097	\$0	\$38,123
130326000	Beaver Creek Elementary District	13,326	41,007	54,333	\$53,059	\$0
130228000	Camp Verde Unified District	49,342	111,171	160,513	\$16,677	\$10,893
130350000	Canon Elementary District	20,890	30,142	51,032	\$346	\$55,827
130403000	Clarkdale-Jerome Elementary District	11,296	46,361	57,657	\$12,664	\$4,113
130317000	Congress Elementary District	7,134	13,692	20,826	\$19,034	\$24,318
130406000	Cottonwood-Oak Creek Elementary Distric	371,305	375,920	747,225	\$0	\$31,499
130222000	Humboldt Unified District	213,487	691,619	905,106	\$26,153	\$48,734
130323000	Kirkland Elementary District	0	6,748	6,748	\$2,316	\$31,100
130243000	Mayer Unified School District	29,259	57,292	86,551	\$14,977	\$6,116
130201000	Prescott Unified District	2,233	235,008	237,241	\$73,129	\$427,008
130209000	Sedona-Oak Creek JUSD #9	17,360	106,778	124,138	\$0	\$8,714
130240000	Seligman Unified District	8,538	17,096	25,634	\$312	\$0
130315000	Skull Valley Elementary District	0	3,188	3,188	\$0	\$45,396
130352000	Yarnell Elementary District	6,207	9,197	15,404	\$6,718	\$27,755
	District Totals	771,463	1,818,429	2,589,892	\$235,590	\$871,096
	Charters					
138760000	Acorn Montessori Charter School	37,139	54,721	91,860	\$0	\$146,332
138705000	Edkey, Inc Sequoia Ranch School	73,398	96,484	169,882	\$0	\$65,467
138712000	Mingus Springs Charter School	0	14,978	14,978	\$5,647	\$11,031
<u> </u>	Charter Totals	110,537	166,183	276,720	\$5,647	\$222,830
	Yavapai County Totals	882,000	1,984,612	2,866,612	\$241,237	\$1,093,926
Yuma Cour	nty					
	Districts					
140550000	Antelope Union High School District	15,005	43,656	58,661	\$12,075	\$83,050
140413000	Crane Elementary District	380,183	930,677	1,310,860	\$123,688	\$92,455
140432000	Gadsden Elementary District	323 730	804 780	1 128 510	\$210 290	\$75 235

148760000	Charters Harvest Power Community Development	75,435	138,642	214,077	\$0	\$60,000
		2,003,200	5,165,207	7,040,413	φ1,021,210	\$ 550,742
	District Totals	2,663,208	5,185,207	7,848,415	\$1,021,216	\$590,742
140570000	Yuma Union High School District	877,374	1,238,943	2,116,317	\$173,023	\$95,467
140401000	Yuma Elementary District	781,586	1,590,895	2,372,481	\$385,126	\$178,248
140424000	Wellton Elementary District	17,247	62,083	79,330	\$508	\$0
140411000	Somerton Elementary District	232,336	459,400	691,736	\$115,932	\$40,844
140417000	Mohawk Valley Elementary District	13,105	26,469	39,574	\$569	\$5,770
140416000	Hyder Elementary District	22,642	28,304	50,946	\$6	\$19,673
140432000	Gadsden Elementary District	323,730	804,780	1,128,510	\$210,290	\$75,235
140413000	Crane Elementary District	380,183	930,677	1,310,860	\$123,688	\$92,455
140550000	Antelope Union High School District	15,005	43,656	58,661	\$12,075	\$83,050

		-				
	Charter Totals	81,462	203,329	284,791	\$0	\$119,272
148758000	Yuma Private Industry Council, Inc.	6,027	12,271	18,298	\$0	\$7,426
148759000	Juniper Tree Academy	0	52,416	52,416	\$0	\$51,846
148760000	Harvest Power Community Development	75,435	138,642	214,077	\$0	\$60,000

Yuma County Totals

2,744,670

5,388,536 8,133,206 \$1,021,216 \$710,014

Food Services

M	MEALS SER	/ED Lunches	Totals	Value of Donated Commodities	Food Services Expeditures Funds 001, 610 and 625
State Totals	39,879,352	110,588,045	150,467,397	\$13,011,123	\$18,995,187

Arizona School Districts State Summary of Financial Data

				r	v					
Finances by Fund	July 1, 2009 Balance	Revenues	Transfe	rs	Budg		ditures	tual		30, 2010 alance
Maintenance & Operations (M&O)	\$192,649,619	\$5,795,268,490	(\$59,25		\$5,696,			1,612,682	2 \$3	07,049,969
Clsrm St-CSF & Ins Imp Funds-IIF	\$97,571,563	\$269,642,991	(\$00,20	\$0		215,114		4,556,34		62,658,213
Unrestricted Capital Outlay	\$314,077,884	\$230,344,398	\$85.54	\$85,544,477		069,933		3,181,688		66,785,07
Soft Capital Allocation	\$142,721,069	\$160,725,664	(\$29,30	î		069,684		8,733,46		15,404,859
Emergency Deficiencies Correction	\$0	\$1,402,089	(\$20,00	\$0	<u></u>			1,293,51		\$108,57
Building Renewal	\$38,026,902	\$1,153,914		\$0	\$45	767,217		6,104,624		23,076,192
New School Facilities	\$21,146,055	\$9,058,641		\$0 \$0		581,747		2,884,498		17,320,198
Adjacent Ways	\$93,428,430	\$56,011,066	(\$1,30			572,419		7,222,68		
			<u>`</u>	5,000) 51,939						90,916,80
Debt Service	\$446,089,202	\$787,630,800				473,793		4,080,32		41,301,61
School Plant	\$48,600,271	\$11,136,092		6,151)		242,832		7,866,49		51,833,72
Federal Projects	\$74,106,430	\$768,584,040	(\$3,43		\$1,098,			3,313,23		95,938,19
State Projects	\$11,678,583	\$34,431,517	(* 1 = 0.0	\$0		760,895		5,744,03		10,366,062
Food Services	\$51,588,115	\$381,906,899	(\$15,06			741,262		0,426,472		68,001,74
Other	\$358,757,027	\$397,106,259		97,473		226,224		5,914,72		87,946,033
Total	\$1,890,441,150	\$8,904,402,861	(\$13,20		\$10,278,			2,934,78		38,707,25
Bond Building	\$720,195,902	\$220,875,912	\$140,40			800,571		0,982,402	_	90,492,342
Intergovernmental Agreements	\$6,627,578	\$23,573,428		4,438)		913,098		2,419,16		\$7,767,40
Indirect Costs	\$38,976,736	\$5,699,407	\$31,82	27,256	\$42,	112,311	1 \$2	6,112,78	3 \$	50,390,61
Revenues Received By	Source	Local	Count	/	Sta	te	Fed	deral	To	tal Rev
M&O , CSF, & IIF		\$2,303,680,504	\$225,71		\$2,997,			0,116,15		67,000,08
Unrestricted Capital Outlay		\$148,088,840		8,772		976,786	Ŷ	\$917,13		31,261,53
Soft Capital Outlay		\$58,295,036		23,615		507,013	Ŷ	\$13,14		60,738,80
		\$00,200,000	ψ0,02	\$0		212,555	\$	\$10,14		10,212,55
School Facilities				· .	Φ 10,					
Adjacent Ways		\$56,011,066		\$0		\$0		\$(-	56,011,06
Debt Service		\$786,860,852		\$0			\$0 \$769,948			
Other: See Definitions for Descriptio	n	\$504,194,721		\$0 \$46,114,766				Э \$1,5	94,566,897	
Total By Source		\$3,857,131,019	\$240,91	3,156	\$3,223,	303,773	8 \$1,58	6,073,78	9 \$8,9	07,421,738
Percentage Of Total Revenues		43.30%		2.70%		36.19%	þ	17.81%	6	100.00%
Special Education Expenditures	Budget	Actual			Gifted Pr	ogram	Duplicate	ed Count	s	
Autism	\$45,585,651	\$47,018,815	KG	1	2	3	4	5	6	7
Emotional Disability	\$69,635,482	\$65,626,127	664	2,035	5 3,135	5,790	7,456	8,493	9,22	6 11,178
Hearing Impairments	\$17,579,034	\$15,519,311	8	K-8	9	10	11	12	9-12	K-12
Other Health Impairments	\$22,935,053	\$21,335,899	11,340	59,317	16,641	16,535	1		62,27	_
Specific Learning Disability	\$223,002,421	\$208,194,049	Gifted Pr			,		ax Rates		luation
Mild, Mod, Sev Mental Retardation	\$99,466,006	\$102,084,007		enditur		Drimor			-	
Multiple Disabilities	\$35,746,532	\$31,433,754				Primar			-	92,630,88
Multiple Disabilities with SSI	\$12,300,202				6,200,624	Secon			-	95,961,57
Orthopedic Impairment	\$20,691,319	\$19,529,551	9-12	\$10	0,830,038	5.R.P.	and/or G	PLEI	\$2,2	96,736,160
Preschool Severe Delay						1				
Developmental Delay	¢10 521 017		Avg Dail	/	Total	Atte	nding	Other	r	Total
Developmental Delay	\$19,534,017	\$17,770,304	Avg Daily Membersh		Total esident		nding ident	Otheı Attendi		Total Attending
Dresshool Moderate Dalay	\$18,773,883	\$17,770,304 \$17,364,993		ip R		Res	• • ·		ng A	ttending
Preschool Moderate Delay	\$18,773,883 \$0	\$17,770,304 \$17,364,993 \$0	Membersh	ip R 1 65	esident	Res 0 656,	ident	Attendi	ng A	ttending 57,983.720
Speech/Language Impairment	\$18,773,883 \$0 \$122,213,757	\$17,770,304 \$17,364,993 \$0 \$108,779,869	Membersh 07-08 Elem 07-08 HS	ip R 1 65 29	esident 57,883.090 92,865.720	Res 0 656, 0 289,	ident 708.040 220.628	Attendi 1,275	ng A 5.680 6 3.760 2	Attending 57,983.72 92,819.38
Speech/Language Impairment Traumatic Brain Injury	\$18,773,883 \$0 \$122,213,757 \$1,932,947	\$17,770,304 \$17,364,993 \$0 \$108,779,869 \$2,336,231	Membersh 07-08 Elem 07-08 HS 07-08 Tota	ip R 1 65 29 I 95	esident 57,883.090 92,865.720 5 0,748.81 0	Res) 656,) 289,) 945,	ident 708.040 220.628 928.668	Attendi 1,275 3,598 4,874	ng A 5.680 6 3.760 2 I.440 9	ttending 57,983.72 92,819.38 50,803.10
Speech/Language Impairment Traumatic Brain Injury Visual Impairment	\$18,773,883 \$0 \$122,213,757 \$1,932,947 \$9,615,800	\$17,770,304 \$17,364,993 \$0 \$108,779,869 \$2,336,231 \$9,825,702	Membersh 07-08 Elem 07-08 HS 07-08 Tota 08-09 Elem	ip R 65 29 1 95 1 65	esident 57,883.090 92,865.720 50,748.810 50,153.76 ⁻	Res 656, 289, 945, 649,	ident 708.040 220.628 928.668 005.351	Attendi 1,275 3,598 4,874 3,968	ng A 5.680 6 3.760 2 J.440 9 3.891 6	Attending 57,983.720 92,819.388 50,803.10 52,974.242
Speech/Language Impairment Traumatic Brain Injury Visual Impairment Subtotal	\$18,773,883 \$0 \$122,213,757 \$1,932,947 \$9,615,800 \$719,012,104	\$17,770,304 \$17,364,993 \$0 \$108,779,869 \$2,336,231 \$9,825,702 \$679,386,015	Membersh 07-08 Elem 07-08 HS 07-08 Tota 08-09 Elem 08-09 HS	ip R 65 29 1 95 1 65 29 1 29	esident 57,883.090 92,865.720 50,748.810 50,153.76 94,526.103	Res 0 656, 0 289, 0 945, 1 649, 3 290,	ident 708.040 220.628 928.668 005.351 839.063	Attendi 1,275 3,598 4,874 3,968 3,535	ng A 5.680 6 3.760 2 1.440 9 3.891 6 5.510 2	Attending 57,983.720 92,819.388 50,803.10 52,974.242 94,374.57
Speech/Language Impairment Traumatic Brain Injury Visual Impairment Subtotal Gifted	\$18,773,883 \$0 \$122,213,757 \$1,932,947 \$9,615,800 \$719,012,104 \$38,879,637	\$17,770,304 \$17,364,993 \$0 \$108,779,869 \$2,336,231 \$9,825,702 \$679,386,015 \$36,999,037	Membersh 07-08 Elem 07-08 HS 07-08 Tota 08-09 Elem 08-09 HS 08-09 Tota	ip R 65 29 1 95 1 65 29 1 94	esident 57,883.09(92,865.72(50,748.81(50,153.76 94,526.10(14,679.864	Res 656, 289, 945, 649, 290, 939,	ident 708.040 220.628 928.668 005.351 839.063 844.414	Attendi 1,275 3,598 4,874 3,968 3,535 7,504	ng A 5.680 6 3.760 2 1.440 9 3.891 6 5.510 2 1.401 9	Attending 57,983.720 92,819.388 50,803.108 52,974.242 94,374.573 47,348.81
Speech/Language Impairment Traumatic Brain Injury Visual Impairment Subtotal Gifted ELL Prog (Inc. Costs/Comp. Ins.)	\$18,773,883 \$0 \$122,213,757 \$1,932,947 \$9,615,800 \$719,012,104 \$38,879,637 \$47,544,864	\$17,770,304 \$17,364,993 \$0 \$108,779,869 \$2,336,231 \$9,825,702 \$679,386,015 \$36,999,037 \$42,650,041	Membersh 07-08 Elem 07-08 HS 07-08 Tota 08-09 Elem 08-09 HS 08-09 Tota 09-10 Elem	ip R 1 65 29 29 1 95 1 65 29 29 1 65 29 29 1 65 1 94 1 63	esident 57,883.090 92,865.720 50,748.810 50,153.76 94,526.100 14,679.864 39,938.658	Res 0 656, 0 289, 0 945, 0 649, 3 290, 4 939, 3 638,	ident 708.040 220.628 928.668 005.351 839.063 844.414 912.558	Attendi 1,275 3,598 4,874 3,968 3,535 7,504 3,948	ng A 5.680 6 3.760 2 1.440 9 3.891 6 5.510 2 1.401 9 3.969 6	attending 57,983.720 92,819.380 50,803.100 52,974.242 94,374.573 47,348.813 42,861.522
Speech/Language Impairment Traumatic Brain Injury Visual Impairment Subtotal Gifted ELL Prog (Inc. Costs/Comp. Ins.) Remedial Education	\$18,773,883 \$0 \$122,213,757 \$1,932,947 \$9,615,800 \$719,012,104 \$38,879,637 \$47,544,864 \$5,578,127	\$17,770,304 \$17,364,993 \$0 \$108,779,869 \$2,336,231 \$9,825,702 \$679,386,015 \$36,999,037 \$42,650,041 \$2,618,870	Membersh 07-08 Elem 07-08 HS 07-08 Tota 08-09 Elem 08-09 HS 08-09 Tota 09-10 Elem 09-10 HS	ip R 1 655 2 2 1 95 1 95 1 25 1 95 1 95 1 95 1 94 1 63 30 30	esident 57,883.090 92,865.720 50,748.810 50,153.76 94,526.100 44,679.86 89,938.658 00,465.390	Res 656, 289, 945, 649, 290, 939, 638, 290, 939, 290, 939, 290,	ident 708.040 220.628 928.668 005.351 839.063 844.414 912.558 011.335	Attendi 1,275 3,598 4,874 3,968 3,535 7,504 3,948 3,557	ng A 5.680 6 3.760 2 1.440 9 3.891 6 5.510 2 1.401 9 3.969 6 7.908 3	attending 57,983.72 92,819.38 50,803.10 52,974.24 94,374.57 47,348.81 42,861.52 00,569.24
Speech/Language Impairment Traumatic Brain Injury Visual Impairment Subtotal Gifted ELL Prog (Inc. Costs/Comp. Ins.) Remedial Education Vocational Tech Ed	\$18,773,883 \$0 \$122,213,757 \$1,932,947 \$9,615,800 \$719,012,104 \$38,879,637 \$47,544,864 \$5,578,127 \$119,462,471	\$17,770,304 \$17,364,993 \$0 \$108,779,869 \$2,336,231 \$9,825,702 \$679,386,015 \$36,999,037 \$42,650,041 \$2,618,870 \$101,355,552	Membersh 07-08 Elem 07-08 HS 07-08 Tota 08-09 Elem 08-09 HS 08-09 Tota 09-10 Elem 09-10 HS 09-10 Tota	ip R 65 29 1 95 1 95 1 95 1 94 1 94 1 94 1 94 1 94	esident 57,883.090 92,865.720 50,748.810 50,153.76 94,526.100 44,526.100 44,679.864 39,938.658 90,465.390 40,405.390	Res 656, 289, 945, 649, 290, 939, 638, 297, 935, 935,	ident 708.040 220.628 928.668 005.351 839.063 844.414 912.558 011.335 923.893	Attendi 1,275 3,598 4,874 3,968 3,535 7,504 3,948 3,557 7,504	ng A 5.680 6 3.760 2 1.440 9 3.891 6 5.510 2 1.401 9 3.969 6 7.908 3 3.876 9	attending 57,983.72 92,819.38 50,803.10 52,974.24 94,374.57 47,348.81 42,861.52 00,569.24 43,430.76
Speech/Language Impairment Traumatic Brain Injury Visual Impairment Subtotal Gifted ELL Prog (Inc. Costs/Comp. Ins.) Remedial Education	\$18,773,883 \$0 \$122,213,757 \$1,932,947 \$9,615,800 \$719,012,104 \$38,879,637 \$47,544,864 \$5,578,127	\$17,770,304 \$17,364,993 \$0 \$108,779,869 \$2,336,231 \$9,825,702 \$679,386,015 \$36,999,037 \$42,650,041 \$2,618,870	Membersh 07-08 Elem 07-08 HS 07-08 Tota 08-09 Elem 08-09 HS 08-09 Tota 09-10 Elem 09-10 HS 09-10 Tota Certified	ip R a 655 29 95 a 655 29 94 a 63 30 30 1 94 Cert Cert	aesident 57,883.090 52,865.720 50,748.810 50,153.76 54,526.100 54,526.100 59,938.656 50,465.390 40,467.390 50,465.390 50,465.390 50,465.390 50,465.390 50,465.390 50,465.390 51,604 51,604 51,604 51,604 51,604 51,604 51,604	Res 656, 289, 945, 649, 290, 939, 638, 297, 935, udents	ident 708.040 220.628 928.668 005.351 839.063 844.414 912.558 011.335 923.893 Classif	Attendi 1,275 3,598 4,874 3,968 3,535 7,504 3,948 3,557 7,506 fied Cl	ng A 5.680 6 3.760 2 4.440 9 3.891 6 5.510 2 4.401 9 3.969 6 7.908 3 3.876 9 assified 9	attending 57,983.72 92,819.38 50,803.10 52,974.24 94,374.57 47,348.81 42,861.52 00,569.24 43,430.76 Students
Speech/Language Impairment Traumatic Brain Injury Visual Impairment Subtotal Gifted ELL Prog (Inc. Costs/Comp. Ins.) Remedial Education Vocational Tech Ed	\$18,773,883 \$0 \$122,213,757 \$1,932,947 \$9,615,800 \$719,012,104 \$38,879,637 \$47,544,864 \$5,578,127 \$119,462,471	\$17,770,304 \$17,364,993 \$0 \$108,779,869 \$2,336,231 \$9,825,702 \$679,386,015 \$36,999,037 \$42,650,041 \$2,618,870 \$101,355,552	Membersh 07-08 Elem 07-08 HS 07-08 Tota 08-09 Elem 08-09 HS 08-09 Tota 09-10 Elem 09-10 HS 09-10 Tota Certified Staff	ip R a 655 29 95 a 655 a 633 a 300 a 94 b 633 a 603 b 94 b 643 b 643 b 643 b 643 b 644 b 644 b 645 c 644 c 644 c 644	esident 57,883.090 52,865.720 50,748.810 50,153.76 54,526.100 54,526.100 59,938.658 50,465.390 50,465	Res 0 656, 0 289, 0 945, 0 945, 0 649, 3 290, 4 939, 3 638, 3 297, 935, odents r Staff	ident 708.040 220.628 928.668 005.351 839.063 844.414 912.558 011.335 923.893 Classif Staf	Attendi 1,275 3,598 4,874 3,968 3,535 7,504 3,948 3,557 7,506 fied Cl f	ng A 5.680 6 3.760 2 4.440 9 3.891 6 5.510 2 4.401 9 3.969 6 7.908 3 5.876 9 assified FTE	attending 57,983.72 92,819.38 50,803.10 52,974.24 94,374.57 47,348.81 42,861.52 00,569.24 43,430.76 Students Per Staff
Speech/Language Impairment Traumatic Brain Injury Visual Impairment Subtotal Gifted ELL Prog (Inc. Costs/Comp. Ins.) Remedial Education Vocational Tech Ed Career Education Total	\$18,773,883 \$0 \$122,213,757 \$1,932,947 \$9,615,800 \$719,012,104 \$38,879,637 \$47,544,864 \$5,578,127 \$119,462,471 \$2,297,385	\$17,770,304 \$17,364,993 \$0 \$108,779,869 \$2,336,231 \$9,825,702 \$679,386,015 \$36,999,037 \$42,650,041 \$2,618,870 \$101,355,552 \$4,705,617 \$867,715,132	Membersh 07-08 Elem 07-08 HS 07-08 Tota 08-09 Elem 08-09 HS 08-09 Tota 09-10 Elem 09-10 HS 09-10 Tota Certified Staff Admins	ip R 65 29 1 95 2 95 1 95 1 94 30 30 1 94 Cert F1 33,2 3,2	aesident 57,883.090 52,865.720 50,748.810 50,153.760 54,526.100 54,526.100 54,526.300 50,465.390 50,465.390 50,465.390 50,465.390 50,404.055 59,938 59,39	Res 0 656, 0 289, 0 945, 0 649, 3 290, 4 939, 3 638, 3 297, 935, r r Staff 297.25	ident 708.040 220.628 928.668 005.351 839.063 844.414 912.558 011.335 923.893 Classif Staf Managers	Attendi 1,275 3,598 4,874 3,968 3,535 7,504 3,948 3,557 7,506 fied Cl f	ng A 5.680 6 3.760 2 4.440 9 3.891 6 5.510 2 4.401 9 3.969 6 7.908 3 5.876 9 assified FTE 3,094.75 5	attending 57,983.72 92,819.38 50,803.10 52,974.24 94,374.57 47,348.81 42,861.52 00,569.24 43,430.76 Students Per Staff 313.0
Speech/Language Impairment Traumatic Brain Injury Visual Impairment Subtotal Gifted ELL Prog (Inc. Costs/Comp. Ins.) Remedial Education Vocational Tech Ed Career Education Total Miscellaneous Da	\$18,773,883 \$0 \$122,213,757 \$1,932,947 \$9,615,800 \$719,012,104 \$38,879,637 \$47,544,864 \$5,578,127 \$119,462,471 \$2,297,385 \$932,774,588	\$17,770,304 \$17,364,993 \$0 \$108,779,869 \$2,336,231 \$9,825,702 \$679,386,015 \$36,999,037 \$42,650,041 \$2,618,870 \$101,355,552 \$4,705,617 \$867,715,132	Membersh 07-08 Elem 07-08 HS 07-08 Tota 08-09 Elem 08-09 HS 08-09 Tota 09-10 Elem 09-10 Tota Certified Staff Admins Teachers	ip R iii 65 29 29 iii 95 iiii 94 iiiiiiiiiiiiiiiiiiiiiiiiiiiiiiiiiiii	aesident 57,883.090 52,865.720 50,748.810 50,153.761 54,526.103 44,679.864 39,938.658 50,465.393 40,404.055 161,404.055 161,404.055 161,404.055 39,393 30,939 30,931	Res 0 656, 0 289, 0 945, 649, 290, 4 939, 638, 297, 935, 638, 297,25 18.73	ident 708.040 220.628 928.668 005.351 839.063 844.414 912.558 011.335 923.893 Classif Staf Managers Teacher A	Attendi 1,275 3,598 4,874 3,968 3,535 7,504 3,948 3,557 7,506 fied Cl f Aides 1.1	ng A 5.680 6 3.760 2 4.440 9 3.891 6 5.510 2 4.401 9 3.969 6 7.908 3 3.876 9 assified FTE 3.094.75 3,802.79	attending 57,983.72 92,819.38 50,803.10 52,974.24 94,374.57 47,348.81 42,861.52 00,569.24 43,430.76 Students Per Staff 313.0 70.1
Speech/Language Impairment Traumatic Brain Injury Visual Impairment Subtotal Gifted ELL Prog (Inc. Costs/Comp. Ins.) Remedial Education Vocational Tech Ed Career Education Total Miscellaneous Da Bonds Outstanding	\$18,773,883 \$0 \$122,213,757 \$1,932,947 \$9,615,800 \$719,012,104 \$38,879,637 \$47,544,864 \$5,578,127 \$119,462,471 \$2,297,385 \$932,774,588	\$17,770,304 \$17,364,993 \$0 \$108,779,869 \$2,336,231 \$9,825,702 \$679,386,015 \$36,999,037 \$42,650,041 \$2,618,870 \$101,355,552 \$4,705,617 \$867,715,132 \$5,387,997,561	Membersh 07-08 Elem 07-08 HS 07-08 Tota 08-09 Elem 08-09 HS 08-09 Tota 09-10 Elem 09-10 Tota Certified Staff Admins Teachers Others	ip R in 655 29 29 in 655 29 29 in 655 29 1 94 633 1 94 0 633 1 94 51,77 51,77 4,7 4,7	esident 57,883.090 52,865.720 50,748.810 50,748.810 50,748.810 50,748.810 50,153.76° 34,526.100 34,526.393 30,938.658 30,465.393 10,404.05° ified Stur 7E Pe 59.39 30.91 35.43	Res 0 656, 0 289, 0 945, 0 945, 0 939, 3 638, 297, 935, idents r 297.25 18.73 204.60	ident 708.040 220.628 928.668 005.351 839.063 844.414 912.558 011.335 923.893 Classif Staf Managers Teacher A Others	Attendi 1,275 3,598 4,874 3,968 3,535 7,504 3,557 7,506 f Aides 3,33	ng A 5.680 6 3.760 2 4.440 9 3.891 6 5.510 2 4.401 9 3.969 6 7.908 3 3.876 9 assified FTE 3.094.75 3,802.79 1,753.36 1	attending 57,983.72 92,819.38 50,803.10 52,974.24 94,374.57 47,348.81 42,861.52 00,569.24 43,430.76 Students Per Staff 313.0 70.1 30.5
Speech/Language Impairment Traumatic Brain Injury Visual Impairment Subtotal Gifted ELL Prog (Inc. Costs/Comp. Ins.) Remedial Education Vocational Tech Ed Career Education Total Miscellaneous Da Bonds Outstanding Land & Improvements	\$18,773,883 \$0 \$122,213,757 \$1,932,947 \$9,615,800 \$719,012,104 \$38,879,637 \$47,544,864 \$5,578,127 \$119,462,471 \$2,297,385 \$932,774,588	\$17,770,304 \$17,364,993 \$0 \$108,779,869 \$2,336,231 \$9,825,702 \$679,386,015 \$36,999,037 \$42,650,041 \$2,618,870 \$101,355,552 \$4,705,617 \$867,715,132 \$5,387,997,561 \$1,802,045,511	Membersh 07-08 Elem 07-08 HS 07-08 Tota 08-09 Elem 08-09 HS 08-09 Tota 09-10 Elem 09-10 Tota Certified Staff Admins Teachers	ip R in 655 29 29 in 655 29 29 in 655 29 1 94 633 1 94 0 633 1 94 51,77 51,77 4,7 4,7	aesident 57,883.090 52,865.720 50,748.810 50,748.810 50,748.810 50,748.810 50,748.810 50,752.76 34,526.100 34,526.393 30,938.658 30,465.393 10,404.057 ified Stu FE Pe 59.39 30.91 35.43 25.73	Res 0 656, 0 289, 0 945, 0 945, 0 939, 3 638, 297, 935, 0 945, 297,25 18.73 204.60 16.22	ident 708.040 220.628 928.668 005.351 839.063 844.414 912.558 011.335 923.893 Classif Staf Managers Teacher A Others Subtotal	Attendi 1,275 3,598 4,874 3,968 3,535 7,504 3,948 3,557 7,506 f 3. Aides 3. 3.	ng A 5.680 6 3.760 2 4.440 9 3.891 6 5.510 2 4.401 9 3.969 6 7.908 3 3.876 9 assified FTE 3.094.75 3,802.79 1,753.36 8,650.90	attending 57,983.72 92,819.38 50,803.10 52,974.24 94,374.57 47,348.81 42,861.52 00,569.24 43,430.76 Students Per Staff 313.0 70.1 30.5
Speech/Language Impairment Traumatic Brain Injury Visual Impairment Subtotal Gifted ELL Prog (Inc. Costs/Comp. Ins.) Remedial Education Vocational Tech Ed Career Education Total Miscellaneous Da Bonds Outstanding Land & Improvements Building & Improvements	\$18,773,883 \$0 \$122,213,757 \$1,932,947 \$9,615,800 \$719,012,104 \$38,879,637 \$47,544,864 \$5,578,127 \$119,462,471 \$2,297,385 \$932,774,588	\$17,770,304 \$17,364,993 \$0 \$108,779,869 \$2,336,231 \$9,825,702 \$679,386,015 \$36,999,037 \$42,650,041 \$2,618,870 \$101,355,552 \$4,705,617 \$867,715,132 \$5,387,997,561 \$1,802,045,511 \$13,517,813,865	Membersh 07-08 Elem 07-08 HS 07-08 Tota 08-09 Elem 08-09 HS 08-09 Tota 09-10 Elem 09-10 Tota Certified Staff Admins Teachers Others	ip R in 655 29 29 in 655 29 29 in 655 29 1 94 633 1 94 0 633 1 94 51,77 51,77 4,7 4,7	aesident 57,883.090 52,865.720 50,748.810 50,748.810 50,748.810 50,748.810 50,748.810 50,752.76 34,526.100 34,526.393 30,938.658 30,465.393 10,404.057 ified Stu FE Pe 59.39 30.91 35.43 25.73	Res 0 656, 0 289, 0 945, 0 945, 0 939, 3 638, 297, 935, 0 945, 297,25 18.73 204.60 16.22	ident 708.040 220.628 928.668 005.351 839.063 844.414 912.558 011.335 923.893 Classif Staf Managers Teacher A Others	Attendi 1,275 3,598 4,874 3,968 3,535 7,504 3,948 3,557 7,506 f 3. Aides 3. 3.	ng A 5.680 6 3.760 2 4.440 9 3.891 6 5.510 2 4.401 9 3.969 6 7.908 3 3.876 9 assified FTE 3.094.75 3,802.79 1,753.36 8,650.90	attending 57,983.72 92,819.38 50,803.10 52,974.24 94,374.57 47,348.81 42,861.52 00,569.24 43,430.76 Students Per Staff 313.0 70.1 30.5
Speech/Language Impairment Traumatic Brain Injury Visual Impairment Subtotal Gifted ELL Prog (Inc. Costs/Comp. Ins.) Remedial Education Vocational Tech Ed Career Education Total Miscellaneous Da Bonds Outstanding Land & Improvements Building & Improvements Furniture, Equip, Vehicles	\$18,773,883 \$0 \$122,213,757 \$1,932,947 \$9,615,800 \$719,012,104 \$38,879,637 \$47,544,864 \$5,578,127 \$119,462,471 \$2,297,385 \$932,774,588	\$17,770,304 \$17,364,993 \$0 \$108,779,869 \$2,336,231 \$9,825,702 \$679,386,015 \$36,999,037 \$42,650,041 \$2,618,870 \$101,355,552 \$4,705,617 \$867,715,132 \$5,387,997,561 \$1,802,045,511 \$13,517,813,865 \$1,386,371,656	Membersh 07-08 Elem 07-08 HS 07-08 Tota 08-09 Elem 08-09 HS 08-09 Tota 09-10 Elem 09-10 HS 09-10 Tota Certified Staff Admins Teachers Others Subtotal	ip R in 655 29 29 in 655 29 29 in 655 29 1 94 633 1 94 0 633 1 94 51,77 51,77 4,7 4,7	aesident 57,883.090 52,865.720 50,748.810 50,748.810 50,748.810 50,748.810 50,748.810 50,752.76 34,526.100 34,526.393 30,938.658 30,465.393 10,404.057 ified Stu FE Pe 59.39 30.91 35.43 25.73	Res 0 656, 0 289, 0 945, 0 945, 0 649, 3 290, 4 939, 3 638, 3 297, 935, 638, 297,25 18.73 204.60 16.22 376.63 10.22	ident 708.040 220.628 928.668 005.351 839.063 844.414 912.558 011.335 923.893 Classif Staf Managers Teacher A Others Subtotal Total Stu	Attendi 1,275 3,598 4,874 3,968 3,535 7,504 3,948 3,557 7,506 fied f Aides 3 4 dents	ng A 5.680 6 3.760 2 4.440 9 3.891 6 5.510 2 4.401 9 3.969 6 7.908 3 5.876 9 assified FTE 3,094.75 3,802.79 1,753.36 8,650.90 er Staff -	attending 57,983.72 92,819.38 50,803.10 52,974.24 94,374.57 47,348.81 42,861.52 00,569.24 43,430.766 Students Per Staff 313.0 70.1 30.5 19.9 8.9
Speech/Language Impairment Traumatic Brain Injury Visual Impairment Subtotal Gifted ELL Prog (Inc. Costs/Comp. Ins.) Remedial Education Vocational Tech Ed Career Education Total Miscellaneous Da Bonds Outstanding Land & Improvements Building & Improvements	\$18,773,883 \$0 \$122,213,757 \$1,932,947 \$9,615,800 \$719,012,104 \$38,879,637 \$47,544,864 \$5,578,127 \$119,462,471 \$2,297,385 \$932,774,588	\$17,770,304 \$17,364,993 \$0 \$108,779,869 \$2,336,231 \$9,825,702 \$679,386,015 \$36,999,037 \$42,650,041 \$2,618,870 \$101,355,552 \$4,705,617 \$867,715,132 \$5,387,997,561 \$1,802,045,511 \$13,517,813,865	Membersh 07-08 Elem 07-08 HS 07-08 Tota 08-09 Elem 08-09 HS 08-09 Tota 09-10 Elem 09-10 HS 09-10 Tota Certified Staff Admins Teachers Others Subtotal	ip R in 655 29 29 in 655 29 29 in 655 29 1 94 633 1 94 0 633 1 94 51,77 51,77 4,7 4,7	aesident 57,883.090 52,865.720 50,748.810 50,153.761 54,526.102 54,526.102 54,526.393 50,465.393 50,465.393 59,39 30.91 35.43 25.73 108,	Res 0 656, 0 289, 0 945, 0 939, 0 638, 3 297, 935, 638, 297,25 18.73 204.60 16.22 376.63 Yea	ident 708.040 220.628 928.668 005.351 839.063 844.414 912.558 011.335 923.893 Classif Staf Managers Teacher A Others Subtotal Total Stur	Attendi 1,275 3,598 4,874 3,968 3,535 7,504 3,948 3,557 7,506 fied fied Aides 4 dents cher	ng A 5.680 6 3.760 2 4.440 9 3.891 6 5.510 2 4.401 9 3.969 6 7.908 3 3.876 9 assified FTE 3.094.75 3,802.79 1,753.36 8,650.90 er Staff E	attending 57,983.72 92,819.38 50,803.10 52,974.24 94,374.57 47,348.81 42,861.52 00,569.24 43,430.76 Students Per Staff 313.0 70.1 30.5 19.9 8.9 52,339.6
Speech/Language Impairment Traumatic Brain Injury Visual Impairment Subtotal Gifted ELL Prog (Inc. Costs/Comp. Ins.) Remedial Education Vocational Tech Ed Career Education Total Miscellaneous Da Bonds Outstanding Land & Improvements Building & Improvements Furniture, Equip, Vehicles	\$18,773,883 \$0 \$122,213,757 \$1,932,947 \$9,615,800 \$719,012,104 \$38,879,637 \$47,544,864 \$5,578,127 \$119,462,471 \$2,297,385 \$932,774,588 ata as of 6/30/2010	\$17,770,304 \$17,364,993 \$0 \$108,779,869 \$2,336,231 \$9,825,702 \$679,386,015 \$36,999,037 \$42,650,041 \$2,618,870 \$101,355,552 \$4,705,617 \$867,715,132 \$5,387,997,561 \$1,802,045,511 \$13,517,813,865 \$1,386,371,656 \$600,915,119	Membersh 07-08 Elem 07-08 HS 07-08 Tota 08-09 Elem 08-09 HS 08-09 Tota 09-10 Elem 09-10 HS 09-10 Tota Certified Staff Admins Teachers Others Subtotal Total FTE	ip R in 655 29 29 in 655 29 29 in 655 29 1 94 633 1 94 0 633 1 94 51,77 51,77 4,7 4,7	aesident 57,883.090 52,865.720 50,748.810 50,153.761 54,526.102 54,526.102 54,526.393 50,465.393 50,465.393 59,39 30.91 35.43 25.73 108,	Res 0 656, 0 289, 0 945, 0 939, 3 290, 4 939, 3 638, 3 297, 935, 935, odents r 7 Staff 207.25 18.73 204.60 16.22 376.63 Year Year En Year	ident 708.040 220.628 928.668 005.351 839.063 844.414 912.558 011.335 923.893 Classif Staf Managers Teacher A Others Subtotal Total Stu	Attendi 1,275 3,598 4,874 3,968 3,535 7,504 3,948 3,557 7,506 fied f Aides 4 dents acher r salaries	ng A 5.680 6 3.760 2 4.440 9 3.891 6 5.510 2 4.401 9 3.969 6 7.908 3 3.876 9 3.8876 9 3.8876 9 1.753.36 8 8,650.90 or statf 5	attending 57,983.72 92,819.38 50,803.10 52,974.24 94,374.57 47,348.81 42,861.52 00,569.24 43,430.766 Students Per Staf 313.0 70.1 30.5 19.9 8.9

Arizona Charter Schools State Summary of Financial Data

Total Rev \$896,028,500

100.00%

	Expend		
Revenues	Budget	Actual	
\$755,512,783	\$715,727,581	\$719,573,346	
\$103,083,334	\$84,328,939	\$98,320,879	
\$3,475,851	\$6,554,880	\$3,278,690	
\$33,956,532	\$39,542,950	\$36,811,311	
\$896,028,500	\$846,154,350	\$857,984,226	
Local	Intermediate	State	Federal
\$54,555,515	\$3,262,499	\$636,959,951	\$201,250,5
6.09%	0.36%	71.09%	22.4
	\$755,512,783 \$103,083,334 \$3,475,851 \$33,956,532 \$896,028,500 Local \$54,555,515	Revenues Budget \$755,512,783 \$715,727,581 \$103,083,334 \$84,328,939 \$3,475,851 \$6,554,880 \$33,956,532 \$39,542,950 \$896,028,500 \$846,154,350 Local Intermediate \$54,555,515 \$3,262,499	\$755,512,783 \$715,727,581 \$719,573,346 \$103,083,334 \$84,328,939 \$98,320,879 \$3,475,851 \$6,554,880 \$3,278,690 \$33,956,532 \$39,542,950 \$36,811,311 \$896,028,500 \$846,154,350 \$857,984,226 Local Intermediate \$54,555,515 \$3,262,499 \$636,959,951

Special Education Expenditures	Budget	Actual
Autism	\$1,187,809	\$1,350,958
Emotional Disability	\$1,091,625	\$1,064,995
Hearing Impairments	\$827,636	\$875,277
Other Health Impairments	\$2,335,239	\$2,057,261
Specific Learning Disability	\$10,625,020	\$11,340,977
Mild, Mod, Sev Mental Retardation	\$1,536,160	\$1,727,231
Multiple Disabilities	\$471,540	\$520,993
Multiple Disabilities with SSI	\$129,333	\$152,691
Orthopedic Impairment	\$492,908	\$1,106,178
Speech/Language Impairment	\$2,719,261	\$5,829,348
Traumatic Brain Injury	\$44,949	\$38,654
Visual Impairment	\$214,174	\$186,278
Developmental Delay	\$38,798	\$128,992
Subtotal	\$21,714,452	\$26,379,833
Gifted	\$260,407	\$267,467
ELL Prog (Inc. Costs/Comp. Ins.)	\$327,171	\$263,496
Remedial Education	\$50,220	\$44,793
Vocational Tech Ed	\$760	\$0
Career Education	\$800	\$150
Total	\$22,353,810	\$26,955,739

Gifted Program Duplicated Counts								Program Actual	
KG	1	2	3	4	5	6	7	E	kpenditures
4	21	31	37	51	38	42	39	K-8	\$216,973
8	K-8	9	10	11	12	9-12	K-12	9-12	\$84,185
45	308	21	14	15	12	62	370		

Miscellaneous Data as of 6/30/2010						
Land & Land Improvements	\$96,849,939					
Site Improvements	\$16,165,891					
Buildings & Building Improvements	\$390,700,425					
Equipment	\$94,048,756					
Construction in Progress	\$30,881,157					

Average Daily Membership	Total Attending	
2007-2008 Elementary	57,074.713	
2007-2008 High School	33,184.295	
2007-2008 Total	90,259.008	
2008-2009 Elementary	62,821.613	
2008-2009 High School	36,876.095	
2008-2009 Total	99,697.708	
2009-2010 Elementary	69,171.775	
2009-2010 High School	37,710.443	
2009-2010 Total	106,882.218	
Fall 2009 Enrollment 11	3,149 Number of	Schools 494
Ye	5,534.45	
Year E	nd Teacher Salaries	\$162,293,540

Sections I through IV

FY 2009 current expenditures by type of expenditure and total expenditures by fund for each school district and charter school were reported to the Arizona Department of Education on each district's or charter school's Annual Financial Report (AFR). District Sponsored Charter School (DSCS) expenditure data is included with the sponsoring district in both the district level and school level reports, where applicable. Charter schools which closed and did not submit an AFR are listed on Page II-5 of Volume II, and are excluded from these sections.

Please note that information on the AFR is not audited at this time. The current expenditure figures and the expenditures by fund or project are reported separately on the AFR. Differences between current expenditures and total expenditures are due to definitional differences or differences in how various districts and charters account for expenditures. Current expenditures are a subset of total expenditures, pursuant to A.R.S. § 15-746 (A) (4).

The following pages present data on total and per pupil expenditures for school districts and for charters at the district and charter holder level (Sections III and IV). Two different types of expenditures are listed: current expenditures by type of expenditure and total expenditures by fund or project. Note that the school by school totals may not equal the district or charter holder level total. A district or charter may not have allocated district office or charter holder level expenditures to each of the schools or sites.

I. Current Expenditures for Districts:

This summary page lists the various types of districts and schools, provides the attending Average Daily Membership (ADM) for each, and lists the total dollars expended by type of expenditure. The per student amounts were calculated by dividing the reported expenditure figures by the resident attending plus non-resident attending average membership for the district or charter school as reported to the Arizona Department of Education.

II. Current Expenditures for Charter Schools:

Expenditures by type are summarized for each district and charter from all funds or projects for elementary and secondary education (to include M&O, CSF, IIF, most federal and state projects, etc., for K-12 education). Excluded are expenditures for land and land improvements, buildings and building improvements, furniture, equipment, and vehicles. Also excluded are Internal Service Fund operations, Community School Fund operations, debt retirement, student activities, and nonpublic school programs (e.g., adult/continuing education, community college education, community services, and day care centers). Total reported expenditures, by category, are divided by total attending ADM. Current expenditures are reported under the following categories:

A. Classroom Instruction:

Regular and Special Education Expenditures related to activities dealing directly with the interaction between teachers and students, **excluding** classroom supplies.

Sections I through IV

B. Classroom Supplies:

All supply and textbook expenditures related to regular and special education classroom instruction, **excluding** library books and supplies.

C. Administration:

All expenditures pertaining to administering policy for the operation of the district or charter, the business operations of the district or charter, school level administration and all other central support services.

- D. Support Services-Students: Expenditures for services such as social work, guidance, health, psychological, speech, audiology and other therapies.
- E. Other Support Services & Operations:

Expenditures for instructional staff support, media services, and non-instructional services such as food services, plant and maintenance support, transportation and community services operations.

- III. Expenditures by Fund for School Districts:
 - A. Maintenance & Operations, Classroom Site Fund & Instructional Improvement Fund Expenditures:
 - Fund 001 Maintenance & Operations: Administration, Instruction, Instruction Support, and Operations for Regular Programs, Special Programs, Pupil Transportation, Desegregation, Overrides, and Dropout Prevention. For districts which have sponsored charter schools, these expenditures include expenditures made on behalf of the sponsored charter school.
 - Fund 010 Classroom Site Fund (CSF): Revenues and expenditures resulting from the passage of Proposition 301 in November, 2000 (6/10th % sales tax revenues). These funds may be expended on three purposes outlined in A.R.S. § 15-977: teacher base pay increases, teacher performance pay, and specified maintenance and operations purposes: class size reduction, teacher compensation increases, AIMS intervention programs, teacher development, and dropout prevention programs.
 - Fund 020 Instructional Improvement Fund (IIF): Expenditures of revenues generated by Tribal Gaming compacts with the State of Arizona with the passage of Proposition 201, passed by Arizona voters on November 5, 2002. These funds may be expended pursuant to A.R.S. § 15-979, teacher compensation increases, class size reduction, dropout prevention programs, and reading programs students in kindergarten through third grade.

Sections I through IV

- B. Capital Expenditures: Sum of Expenditures from the Unrestricted Capital Outlay and Soft Capital Allocation.
 - Fund 610 Unrestricted Capital Outlay: Capital Expenditures to include furniture and equipment, vehicles, and other expenditures from capital desegregation and capital override revenues.
 - 2. Fund 625 Soft Capital Allocation:

Soft Capital Expenditures, as defined in A.R.S. §15-962, for short-term capital items that are required to meet academic adequacy standards such as technology, textbooks, library resources, instructional aids, pupil transportation vehicles, furniture and equipment. For districts which have sponsored charter schools, these expenditures include expenditures made on behalf of the sponsored charter school.

- C. Facilities Expenditures:
 - Fund 686 Emergency Deficiencies Correction: Capital expenditures directed at correcting square footage and quality deficiencies (A.R.S. §15-2011 and A.R.S. §15-2022).
 - 2. Fund 690 Building Renewal:

Capital expenditures for the purpose of making major renovations and repairs of buildings, upgrading systems and areas that will extend a building's useful life, and relocation or placement of portable and modular buildings (A.R.S. §15-2031 and A.R.S §15-2032).

- 3. Fund 695 New School Facilities: Capital expenditures for the construction of new school facilities or the purchase of land for new school sites (A.R.S. §15-2041).
- 4. Fund 620 Adjacent Ways: Expenditures related to the improvement of public streets, alleys, and sidewalks that are adjacent to school property.
- 5. Funds 700 & 720 Debt Service: Payments of interest and principal on general obligation debt.

D. State and Federal Project Expenditures:

- Funds 100 through 399 Federal Projects: Expenditures from federally funded projects such as Title I and IDEA.
- Funds 400 through 499-State Projects: Expenditures from state funded projects such as Early Childhood Block Grant and Gifted Education.

Sections I through IV

E. Other Expenditures – Sum of Expenditures from the Following Funds:

- Fund 510 Food Services: Expenditures related to food services. The receipts from the sale of meals have NOT been subtracted to produce a net food service cost.
- 2. Funds 500, 505, 506 & 640 School Plant: Expenditures made for maintenance and operations or capital items from proceeds from sale and lease of district property.
- Other Funds: Expenditures from miscellaneous funds such as Student Activities, Community Services, Tax Credit, Gifts and Donations.

IV. Expenditures by Project for Charter schools:

Charter Schools are not required to distinguish expenditures for capital from those expenditures made for maintenance and operations purposes. Expenditures for charter schools are reported as General Project expenditures, Classroom Site Project and Instructional Improvement Project expenditures, state and federal project expenditures, and are reported on the charter school's Annual Financial Report.

A. General Projects:

Project 1000 - Includes all regular education and special education expenditures from state equalization revenues to include salaries, employee benefits, purchased services, textbooks, library books, transportation and supplies.

B. Classroom Site Project & Instructional Improvement Project:

1. Project 1010 – Classroom Site Project (CSP):

Revenues and expenditures resulting from the passage of Proposition 301 in November, 2000. These funds may be expended on three purposes outlined in A.R.S. § 15-977: teacher base pay increases, teacher performance pay, and specified maintenance and operations purposes: class size reduction, teacher compensation increases, AIMS intervention programs, teacher development, and dropout prevention programs.

Project 1020 – Instructional Improvement Project (IIP):Expenditures of revenues generated by Tribal Gaming compacts with the State of Arizona with the passage of Proposition 201, passed by Arizona voters on November 5, 2002. These funds may be expended pursuant to A.R.S. §15-979: teacher compensation increases, class size reduction, dropout prevention programs, and reading programs for students in kindergarten through third grade.

Sections I through IV

- C. State and Federal Project Expenditures:
 - 1. Projects 1100 through 1399 Federal Projects: Expenditures from federally funded projects such as Title I and IDEA.
 - 2. Projects 1400 through 1499 State Projects: Expenditures from state funded projects.

Current Expenditures by Type of District and Charter Schools

District Type	Classroom Instruction	Classroom Supplies	Administration	Student Support Services	Other Support Services and Operations	Total Current Expenditures
Accommodation Districts (Based on total ADM of 1,952)	\$12,623,574	\$544,057	\$4,625,494	\$2,065,168	\$6,907,121	\$26,765,414
Per Student Amounts	\$6,468	\$279	\$2,370	\$1,058	\$3,539	\$13,714
Unified Districts	\$2,339,680,703	\$115,874,597	\$397,493,358	\$312,459,192	\$1,070,790,912	\$4,236,298,762
(Based on total ADM of 586,432) Per Student Amounts	\$3,990	\$198	\$678	\$533	\$1,826	\$7,224
Common Districts Not Within H.S. District (Based on total ADM of 8,182)	\$45,749,064	\$1,871,004	\$9,324,714	\$2,692,858	\$18,464,949	\$78,102,589
Per Student Amounts	\$5,592	\$229	\$1,140	\$329	\$2,257	\$9,546
Common Districts Within H.S. District	\$959,904,829	\$38,344,244	\$194,465,830	\$129,292,827	\$513,476,076	\$1,835,483,806
(Based on total ADM of 234,178) Per Student Amounts	\$4,099	\$164	\$830	\$552	\$2,193	\$7,838
High School Districts	\$383,210,772	\$13,514,709	\$63,368,702	\$61,462,186	\$205,437,112	\$726,993,481
(Based on total ADM of 91,796) Per Student Amounts	\$4,175	\$147	\$690	\$670	\$2,238	\$7,920
Joint Technological Education Districts	\$47,875,157	\$1,085,386	\$8,306,859	\$739,945	\$4,461,930	\$62,469,277
(Based on total ADM of 17,545) Per Student Amounts	\$2,729	\$62	\$473	\$42	\$254	\$3,561
Charter Schools	\$334,720,948	\$23,578,360	\$138,448,700	\$41,886,304	\$173,162,294	\$711,796,606
(Based on attending ADM of 102,063) Per Student Amounts	\$3,280	\$231	\$1,357	\$410	\$1,697	\$6,974

For each type of district of charter school and each expenditure category the above figures show the total expenditures reported as well as the calculated per pupil expenditures. The total expenditures were taken from the 2010 Annual Financial Report of the school district or charter school. The ADM used to calculate the per pupil expenditure figures were taken from the membership/absence days reported by the district or charter school to ADE for fiscal year 2010. The attending ADM figures shown are the attending ADM just for schools for which current expenditures above were reported.

Current Expenditures for Distric	ots	Classroom Instruction	Classroom Supplies	Administration	Student Support Services	Other Support Services	Total Current Expenditures
Apache County							
Alpine Elementary District	010307000	\$438,079	\$50,754	\$118,707	\$14,429	\$233,006	\$854,975
Total ADM: 63.840	Per ADM Amounts:	\$6,862	\$795	\$1,859	\$226	\$3,650	\$13,392
Chinle Unified District	010224000	\$18,546,846	\$1,654,675	\$3,886,241	\$5,629,311	\$13,313,913	\$43,030,986
Total ADM: 3,670.472	Per ADM Amounts:	\$5,053	\$451	\$1,059	\$1,534	\$3,627	\$11,724
Concho Elementary District	010306000	\$1,747,594	\$52,206	\$373,612	\$103,949	\$913,741	\$3,191,102
Total ADM: 257.548	Per ADM Amounts:	\$6,786	\$203	\$1,451	\$404	\$3,548	\$12,390
Ganado Unified School District	010220000	\$8,252,950	\$281,860	\$3,085,454	\$1,922,144	\$6,048,535	\$19,590,943
Total ADM: 1,533.908	Per ADM Amounts:	\$5,380	\$184	\$2,011	\$1,253	\$3,943	\$12,772
Mcnary Elementary District	010323000	\$789,627	\$79,240	\$189,934	\$69,252	\$408,823	\$1,536,876
Total ADM: 172.810	Per ADM Amounts:	\$4,569	\$459	\$1,099	\$401	\$2,366	\$8,893
Red Mesa Unified District	010227000	\$4,977,966	\$438,916	\$2,148,554	\$1,962,493	\$4,185,734	\$13,713,663
Total ADM: 1,003.212	Per ADM Amounts:	\$4,962	\$438	\$2,142	\$1,956	\$4,172	\$13,670
Round Valley Unified District	010210000	\$5,844,881	\$114,864	\$1,242,173	\$894,892	\$4,197,022	\$12,293,832
Total ADM: 1,423.215	Per ADM Amounts:	\$4,107	\$81	\$873	\$629	\$2,949	\$8,638
Sanders Unified District	010218000	\$5,329,989	\$346,798	\$1,366,174	\$754,452	\$4,028,783	\$11,826,196
Total ADM: 994.380	Per ADM Amounts:	\$5,360	\$349	\$1,374	\$759	\$4,052	\$11,893
St Johns Unified District	010201000	\$4,719,210	\$158,387	\$852,597	\$579,682	\$2,300,870	\$8,610,746
Total ADM: 881.295	Per ADM Amounts:	\$5,355	\$180	\$967	\$658	\$2,611	\$9,771
Vernon Elementary District	010309000	\$973,287	\$51,266	\$282,554	\$104,664	\$453,966	\$1,865,737
Total ADM: 161.332	Per ADM Amounts:	\$6,033	\$318	\$1,751	\$649	\$2,814	\$11,565
Window Rock Unified District	010208000	\$12,579,404	\$926,723	\$3,220,576	\$2,116,099	\$8,421,835	\$27,264,637
Total ADM: 2,510.325	Per ADM Amounts:	\$5,011	\$369	\$1,283	\$843	\$3,355	\$10,861
Apache Totals		\$64,199,833	\$4,155,689	\$16,766,576	\$14,151,367	\$44,506,228	\$143,779,693
Total ADM: 12,672.337	Per ADM Amounts:	\$5,066	\$328	\$1,323	\$1,117	\$3,512	\$11,346

·	ditures for Districts		Classroom Instruction	Classroom Supplies	Administration	Student Support Services	Other Support Services	Total Current Expenditures
Cochise Coun	•							
Apache Elementary		020342000	\$101,364	\$1,304		\$11,218	\$51,557	. ,
Total ADM:	7.000	Per ADM Amounts:	\$14,481	\$186	. ,	\$1,603	\$7,365	
Ash Creek Element	tary District	020453000	\$166,632	\$1,371	\$209,091	\$18,480	\$260,007	\$655,581
Total ADM:	33.565	Per ADM Amounts:	\$4,964	\$41	\$6,229	\$551	\$7,746	\$19,532
Benson Unified Sch	hool District	020209000	\$4,435,470	\$648,504	\$1,030,391	\$648,691	\$2,296,102	\$9,059,158
Total ADM:	1,086.915	Per ADM Amounts:	\$4,081	\$597	\$948	\$597	\$2,112	\$8,335
Bisbee Unified Dist	rict	020202000	\$3,679,364	\$189,185	\$1,206,439	\$407,976	\$2,104,954	\$7,587,918
Total ADM:	901.508	Per ADM Amounts:	\$4,081	\$210	\$1,338	\$453	\$2,335	\$8,417
Bowie Unified Distr	ict	020214000	\$793,748	\$49,690	\$301,930	\$14,604	\$412,497	\$1,572,469
Total ADM:	85.320	Per ADM Amounts:	\$9,303	\$582	\$3,539	\$171	\$4,835	\$18,430
Cochise Co Educat	tional Service	020199000	\$0	\$0	\$0	\$0	\$0	\$0
Total ADM:	0.000	Per ADM Amounts:						
Cochise Elementar	y District	020326000	\$682,998	\$36,259	\$147,793	\$10,218	\$430,222	\$1,307,490
Total ADM:	96.078	Per ADM Amounts:	\$7,109	\$377	\$1,538	\$106	\$4,478	\$13,609
Cochise Technolog	y District	020801000	\$1,744,915	\$0	\$171,758	\$0	\$2,287	\$1,918,960
Total ADM:	553.332	Per ADM Amounts:	\$3,153	\$0	\$310	\$0	\$4	\$3,468
Double Adobe Elen	nentary District	020345000	\$404,706	\$5,000	\$90,182	\$24,690	\$80,845	\$605,423
Total ADM:	74.005	Per ADM Amounts:	\$5,469	\$68	\$1,219	\$334	\$1,092	\$8,181
Douglas Unified Dis	strict	020227000	\$14,794,646	\$1,149,447	\$3,867,201	\$1,762,150	\$8,778,251	\$30,351,695
Total ADM:	4,058.578	Per ADM Amounts:	\$3,645	\$283	\$953	\$434	\$2,163	\$7,478
Elfrida Elementary	District	020412000	\$540,171	\$13,893	\$184,104	\$0	\$196,458	\$934,626
Total ADM:	115.038	Per ADM Amounts:	\$4,696	\$121	\$1,600	\$0	\$1,708	\$8,124
Fort Huachuca Acc	commodation District	020100000	\$5,749,695	\$143,290	\$1,434,359	\$585,240	\$2,350,187	\$10,262,771
Total ADM:	973.710	Per ADM Amounts:	\$5,905	\$147	\$1,473	\$601	\$2,414	\$10,540
McNeal Elementary	y District	020355000	\$474,136	\$26,273	\$142,110	\$66,051	\$162,561	\$871,131
Total ADM:	71.072	Per ADM Amounts:	\$6,671	\$370	\$2,000	\$929	\$2,287	\$12,257
Naco Elementary D	District	020323000	\$2,317,294	\$117,280	\$290,383	\$39,973	\$730,906	\$3,495,836
Total ADM:	383.262	Per ADM Amounts:	\$6,046	\$306		\$104	\$1,907	\$9,121
Palominas Element	tary District	020349000	\$6,832,728	\$194,730	\$962,755	\$398,917	\$2,357,348	\$10,746,478
Total ADM:	1,408.788	Per ADM Amounts:	\$4,850	\$138	\$683	\$283	\$1,673	\$7,628

Current Expenditures for Districts		Classroom Instruction	Classroom Supplies	Administration	Student Support Services	Other Support Services	Total Current Expenditures
Cochise County							
Pearce Elementary District	020422000	\$587,190	\$23,485	\$246,795	\$31,430	\$390,071	\$1,278,971
Total ADM: 89.962	Per ADM Amounts:	\$6,527	\$261	\$2,743	\$349	\$4,336	\$14,217
Pomerene Elementary District	020364000	\$720,405	\$16,697	\$123,774	\$78,620	\$201,060	\$1,140,556
Total ADM: 163.522	Per ADM Amounts:	\$4,406	\$102	\$757	\$481	\$1,230	\$6,975
Rucker Elementary District	020366000	\$0	\$0	\$1,217	\$0	\$0	\$1,217
Total ADM: 0.000	Per ADM Amounts:						
San Simon Unified District	020218000	\$1,046,925	\$75,605	\$295,062	\$27,033	\$545,533	\$1,990,158
Total ADM: 84.120	Per ADM Amounts:	\$12,446	\$899	\$3,508	\$321	\$6,485	\$23,659
Sierra Vista Unified District	020268000	\$22,358,862	\$533,600	\$4,800,584	\$3,112,328	\$12,384,376	\$43,189,750
Total ADM: 6,019.278	Per ADM Amounts:	\$3,715	\$89	\$798	\$517	\$2,057	\$7,175
St David Unified District	020221000	\$2,072,042	\$170,683	\$443,389	\$530,279	\$764,158	\$3,980,551
Total ADM: 440.608	Per ADM Amounts:	\$4,703	\$387	\$1,006	\$1,204	\$1,734	\$9,034
Tombstone Unified District	020201000	\$3,258,277	\$197,726	\$990,292	\$653,487	\$2,029,252	\$7,129,034
Total ADM: 869.382	Per ADM Amounts:	\$3,748	\$227	\$1,139	\$752	\$2,334	\$8,200
Valley Union High School District	020522000	\$827,596	\$121,983	\$265,036	\$143,161	\$590,297	\$1,948,073
Total ADM: 159.665	Per ADM Amounts:	\$5,183	\$764	\$1,660	\$897	\$3,697	\$12,201
Willcox Unified District	020213000	\$5,181,226	\$215,713	\$1,179,044	\$835,758	\$2,495,904	\$9,907,645
Total ADM: 1,247.652	Per ADM Amounts:	\$4,153	\$173	\$945	\$670	\$2,000	\$7,941
Cochise Totals		\$78,770,390	\$3,931,718	\$18,402,235	\$9,400,304	\$39,614,833	\$150,119,480
Total ADM: 18,922.360	Per ADM Amounts:	\$4,163	\$208	\$973	\$497	\$2,094	\$7,933

Total ADM: 26.232 Per ADM Amounts: \$7,952 \$0 \$1,077 \$35 \$8,819 Coconino Association for Vocation Industry and Total ADM: 662.812 Per ADM Amounts: \$3,436 \$2 \$559 \$0 \$28 Coconino County Regional Accommodation SD 030199000 \$718,509 \$61,772 \$244,212 \$231,483 \$894,769 \$2, 570 \$1,684 \$6,511 Flagstaff Unified District 030201000 \$46,629,510 \$1,634,734 \$7,950.016 \$6,660,230 \$23,441,815 \$86, 586, Total ADM: 10,181.958 Per ADM Amounts: \$4,580 \$161 \$7781 \$674 \$2,302 Fredonia-Moccasin Unified District 030206000 \$1,427,337 \$45,956 \$535,064 \$132,894 \$771,083 \$2, 537 Total ADM: 286.462 Per ADM Amounts: \$4,983 \$160 \$1,868 \$464 \$2,692 Grand Canyon Unified District 030204000 \$1,725,516 \$61,787 \$658,466 \$191,567 \$1,032,389 \$3, 53,732 \$658,612 \$71,083	Current Expenditu	ures for Districts		Classroom Instruction	Classroom Supplies	Administration	Student Support Services	Other Support Services	Total Current Expenditures
Total ADM: 26.232 Per ADM Amounts: \$7,952 \$0 \$1,077 \$35 \$8,819 Coconino Association for Vocation Industry and 030801000 \$2,277,404 \$1,167 \$370,519 \$0 \$18,789 \$2, Total ADM: 662.812 Per ADM Amounts: \$3,436 \$2 \$559 \$0 \$28 Coconino County Regional Accommodation SD 030199000 \$718,509 \$61,772 \$244,212 \$231,483 \$894,769 \$2, Total ADM: 137,430 Per ADM Amounts: \$5,228 \$449 \$1,777 \$1,684 \$6,511 Flagstaff Unified District 030201000 \$46,629,510 \$1,634,734 \$7,950,016 \$6,680,230 \$23,441,815 \$86, Total ADM: 10,181.958 Per ADM Amounts: \$4,580 \$161 \$781 \$667 \$2,02 Fredonia-Moccasin Unified District 030206000 \$1,427,337 \$45,956 \$535,064 \$132,894 \$771,083 \$2, Grand Canyon Unified District 030204000 \$1,725,516 \$61,787 \$658,4	Coconino County	/							
Coconino Association for Vocation Industry and Total ADM: 030801000 662.812 \$2,277,404 \$1,167 \$370,519 \$0 \$18,789 \$2, 5559 \$0 \$28 Total ADM: 662.812 Per ADM Amounts: \$3,436 \$2 \$559 \$0 \$28 Coconino County Regional Accommodation SD 030199000 \$718,509 \$61,772 \$244,212 \$231,483 \$894,769 \$2, 51 Total ADM: 137.430 Per ADM Amounts: \$5,228 \$449 \$1,777 \$1,684 \$6,6511 Flagstaff Unified District 030201000 \$46,629,510 \$11,634,734 \$7,950,016 \$6,860,230 \$23,441,815 \$86, 771,083 \$2,302 Total ADM: 10,181.958 Per ADM Amounts: \$4,580 \$161 \$781 \$674 \$2,302 Fredonia-Moccasin Unified District 030206000 \$1,427,337 \$45,956 \$535,064 \$132,894 \$771,083 \$2, 52 Grand Canyon Unified District 030204000 \$1,725,516 \$61,787 \$658,466 \$191,567 \$1,032,389 \$3, 53,713 \$2,451 <th>Chevelon Butte School</th> <th>I District</th> <th>030305000</th> <th>\$208,592</th> <th>\$0</th> <th>\$28,239</th> <th>\$917</th> <th>\$231,346</th> <th>\$469,094</th>	Chevelon Butte School	I District	030305000	\$208,592	\$0	\$28,239	\$917	\$231,346	\$469,094
Total ADM: 662.812 Per ADM Amounts: \$3,436 \$2 \$559 \$0 \$28 Coconino County Regional Accommodation SD 030199000 \$718,509 \$61,772 \$244,212 \$231,483 \$894,769 \$2,7 Total ADM: 137.430 Per ADM Amounts: \$5,228 \$449 \$1,777 \$1,684 \$6,511 Flagstaff Unified District 030201000 \$46,629,510 \$1,634,734 \$7,950,016 \$6,860,230 \$23,441,815 \$86, Total ADM: 10,181.958 Per ADM Amounts: \$4,580 \$161 \$781 \$674 \$2,302 Fredonia-Moccasin Unified District 030206000 \$1,427,337 \$45,956 \$535,064 \$132,894 \$771,083 \$2, Total ADM: 286.462 Per ADM Amounts: \$4,983 \$160 \$1,868 \$464 \$2,692 Grand Canyon Unified District 030204000 \$1,725,516 \$61,787 \$668,466 \$191,567 \$1,032,389 \$3, Total ADM: 268,612 Per ADM Amounts: \$6,424 \$230 \$	Total ADM: 2	26.232	Per ADM Amounts:	\$7,952	\$0	\$1,077	\$35	\$8,819	\$17,883
Coconino County Regional Accommodation SD 030199000 \$718,509 \$61,772 \$244,212 \$231,483 \$894,769 \$27 Total ADM: 137.430 Per ADM Amounts: \$5,228 \$449 \$1,777 \$1,684 \$6,511 Flagstaff Unified District 030201000 \$46,629,510 \$1,634,734 \$7,950,016 \$6,860,230 \$23,441,815 \$86, Total ADM: 10,181.958 Per ADM Amounts: \$4,580 \$161 \$7781 \$674 \$2,302 Fredonia-Moccasin Unified District 030206000 \$1,427,337 \$45,956 \$535,064 \$132,894 \$771,083 \$2, Total ADM: 286.462 Per ADM Amounts: \$4,983 \$160 \$1,868 \$464 \$2,692 Grand Canyon Unified District 030204000 \$1,725,516 \$61,787 \$658,466 \$191,567 \$1,032,389 \$3, Total ADM: 268.612 Per ADM Amounts: \$6,424 \$230 \$2,451 \$713 \$3,843 Maine Consolidated School District 030310000 \$1,135,566 \$35,113	Coconino Association for	for Vocation Industry and	030801000	\$2,277,404	\$1,167	\$370,519	\$0	\$18,789	\$2,667,879
Total ADM: 137.430 Per ADM Amounts: \$5,228 \$449 \$1,777 \$1,684 \$6,511 Flagstaff Unified District 030201000 \$46,629,510 \$1,634,734 \$7,950,016 \$6,860,230 \$23,441,815 \$86, 233,441,815 \$86, 230,201,000 Total ADM: 10,181.958 Per ADM Amounts: \$4,580 \$161 \$781 \$674 \$2,302 Fredonia-Moccasin Unified District 030206000 \$1,427,337 \$45,956 \$535,064 \$132,894 \$771,083 \$2, 701,833 \$2, 701,833 \$2, 701,833 \$160 \$1,868 \$464 \$2,692 \$2,692 \$2,692 \$2,692 \$2,692 \$2,692 \$2,692 \$3,793 \$45,956 \$535,064 \$1132,894 \$771,083 \$2,7 \$3,843 \$3,792 \$3,792 \$3,793 \$45,956 \$535,113 \$2,451 \$713 \$3,843 \$3,792 \$3,792 \$3,792 \$3,792 \$3,792 \$3,792 \$3,792 \$3,792 \$3,792 \$3,792 \$3,792 \$3,792 \$3,792 \$3,792 \$3,792 \$3,792	Total ADM:	662.812	Per ADM Amounts:	\$3,436	\$2	\$559	\$0	\$28	\$4,025
Flagstaff Unified District 030201000 \$46,629,510 \$1,634,734 \$7,950,016 \$6,860,230 \$23,441,815 \$86, \$86, \$23,441,815 Total ADM: 10,181.958 Per ADM Amounts: \$4,580 \$161 \$781 \$674 \$2,302 Fredonia-Moccasin Unified District 030206000 \$1,427,337 \$45,956 \$535,064 \$132,894 \$771,083 \$2, 1083 \$2, 1083 \$160 \$1,868 \$464 \$2,692 <td< td=""><td>Coconino County Regic</td><td>onal Accommodation SD</td><td>030199000</td><td>\$718,509</td><td>\$61,772</td><td>\$244,212</td><td>\$231,483</td><td>\$894,769</td><td>\$2,150,745</td></td<>	Coconino County Regic	onal Accommodation SD	030199000	\$718,509	\$61,772	\$244,212	\$231,483	\$894,769	\$2,150,745
Total ADM: 10,181.958 Per ADM Amounts: \$4,580 \$161 \$781 \$674 \$2,302 Fredonia-Moccasin Unified District 030206000 \$1,427,337 \$45,956 \$535,064 \$132,894 \$771,083 \$2, 701 \$2,002 Total ADM: 286.462 Per ADM Amounts: \$4,983 \$160 \$1,868 \$464 \$2,692 Grand Canyon Unified District 030204000 \$1,725,516 \$61,787 \$658,466 \$191,567 \$1,032,389 \$3, 701 \$3,843 Total ADM: 268.612 Per ADM Amounts: \$6,424 \$230 \$2,451 \$713 \$3,843 Maine Consolidated School District 030310000 \$1,135,566 \$35,113 \$217,817 \$95,447 \$584,877 \$2, 701 \$2,922.688 \$94 Amounts: \$7,362 \$228 \$1,412 \$619 \$3,792 \$2,922.688 \$94,720.39 \$7,504,740 \$28, 7504,740 5	Total ADM:	137.430	Per ADM Amounts:	\$5,228	\$449	\$1,777	\$1,684	\$6,511	\$15,650
Fredonia-Moccasin Unified District 030206000 \$1,427,337 \$45,956 \$535,064 \$132,894 \$771,083 \$2, 701 Total ADM: 286.462 Per ADM Amounts: \$4,983 \$160 \$1,868 \$464 \$2,692 Grand Canyon Unified District 030204000 \$1,725,516 \$61,787 \$658,466 \$191,567 \$1,032,389 \$3, 710 \$3,843 Total ADM: 268.612 Per ADM Amounts: \$6,424 \$230 \$2,451 \$713 \$3,843 Maine Consolidated School District 030310000 \$1,135,566 \$35,113 \$217,817 \$95,447 \$584,877 \$2, 70 Total ADM: 154.248 Per ADM Amounts: \$7,362 \$228 \$1,412 \$619 \$3,792 Page Unified District 030208000 \$13,413,339 \$1,088,647 \$1,921,404 \$4,127,039 \$7,504,740 \$28, 7504,740 <	Flagstaff Unified Distric	ct	030201000	\$46,629,510	\$1,634,734	\$7,950,016	\$6,860,230	\$23,441,815	\$86,516,305
Total ADM: 286.462 Per ADM Amounts: \$4,983 \$160 \$1,868 \$464 \$2,692 Grand Canyon Unified District 030204000 \$1,725,516 \$61,787 \$658,466 \$191,567 \$1,032,389 \$3, Total ADM: 268.612 Per ADM Amounts: \$6,424 \$230 \$2,451 \$713 \$3,843 Maine Consolidated School District 030310000 \$1,135,566 \$35,113 \$217,817 \$95,447 \$584,877 \$2, Total ADM: 154.248 Per ADM Amounts: \$7,362 \$228 \$1,412 \$619 \$3,792 Page Unified District 030208000 \$13,413,339 \$1,088,647 \$1,921,404 \$4,127,039 \$7,504,740 \$28, Total ADM: 2,922.688 Per ADM Amounts: \$4,589 \$372 \$657 \$1,412 \$2,568	Total ADM:	10,181.958	Per ADM Amounts:	\$4,580	\$161	\$781	\$674	\$2,302	\$8,497
Grand Canyon Unified District 030204000 \$1,725,516 \$61,787 \$658,466 \$191,567 \$1,032,389 \$3, 53,843 Total ADM: 268.612 Per ADM Amounts: \$6,424 \$230 \$2,451 \$713 \$3,843 Maine Consolidated School District 030310000 \$1,135,566 \$35,113 \$217,817 \$95,447 \$584,877 \$2, 70tal ADM: 154.248 Per ADM Amounts: \$7,362 \$228 \$1,412 \$619 \$3,792 Page Unified District 030208000 \$13,413,339 \$1,088,647 \$1,921,404 \$4,127,039 \$7,504,740 \$28, 7004 ADM: \$2,922.688 Per ADM Amounts: \$4,589 \$372 \$657 \$1,412 \$2,568	Fredonia-Moccasin Uni	ified District	030206000	\$1,427,337	\$45,956	\$535,064	\$132,894	\$771,083	\$2,912,334
Total ADM: 268.612 Per ADM Amounts: \$6,424 \$230 \$2,451 \$713 \$3,843 Maine Consolidated School District 030310000 \$1,135,566 \$35,113 \$217,817 \$95,447 \$584,877 \$2, 528 \$1,412 \$619 \$3,792 Total ADM: 154.248 Per ADM Amounts: \$7,362 \$228 \$1,412 \$619 \$3,792 Page Unified District 030208000 \$13,413,339 \$1,088,647 \$1,921,404 \$4,127,039 \$7,504,740 \$28, 528, 5372 Total ADM: 2,922.688 Per ADM Amounts: \$4,589 \$372 \$657 \$1,412 \$2,568	Total ADM:	286.462	Per ADM Amounts:	\$4,983	\$160	\$1,868	\$464	\$2,692	\$10,167
Maine Consolidated School District 030310000 \$1,135,566 \$35,113 \$217,817 \$95,447 \$584,877 \$2, 528 Total ADM: 154.248 Per ADM Amounts: \$7,362 \$228 \$1,412 \$619 \$3,792 Page Unified District 030208000 \$13,413,339 \$1,088,647 \$1,921,404 \$4,127,039 \$7,504,740 \$28, 7,504,740 \$28, 7,004,740 <	Grand Canyon Unified I	District	030204000	\$1,725,516	\$61,787	\$658,466	\$191,567	\$1,032,389	\$3,669,725
Total ADM: 154.248 Per ADM Amounts: \$7,362 \$228 \$1,412 \$619 \$3,792 Page Unified District 030208000 \$13,413,339 \$1,088,647 \$1,921,404 \$4,127,039 \$7,504,740 \$28, \$228 Total ADM: 2,922.688 Per ADM Amounts: \$4,589 \$372 \$657 \$1,412 \$2,568	Total ADM: 2	268.612	Per ADM Amounts:	\$6,424	\$230	\$2,451	\$713	\$3,843	\$13,662
Page Unified District 030208000 \$13,413,339 \$1,088,647 \$1,921,404 \$4,127,039 \$7,504,740 \$28, \$2,922.688 Total ADM: 2,922.688 Per ADM Amounts: \$4,589 \$372 \$657 \$1,412 \$2,568	Maine Consolidated Sc	chool District	030310000	\$1,135,566	\$35,113	\$217,817	\$95,447	\$584,877	\$2,068,820
Total ADM: 2,922.688 Per ADM Amounts: \$4,589 \$372 \$657 \$1,412 \$2,568	Total ADM:	154.248	Per ADM Amounts:	\$7,362	\$228	\$1,412	\$619	\$3,792	\$13,412
	Page Unified District		030208000	\$13,413,339	\$1,088,647	\$1,921,404	\$4,127,039	\$7,504,740	\$28,055,169
Tuba City Unified District 02024 E000 \$10,000 330 \$340,355 \$3,022,471 \$2,353,017 \$7,207,023 \$24	Total ADM: 2	2,922.688	Per ADM Amounts:	\$4,589	\$372	\$657	\$1,412	\$2,568	\$9,599
	Tuba City Unified Distric	ict	030215000	\$10,999,339	\$349,355	\$3,022,471	\$2,353,917	\$7,297,923	\$24,023,005
Total ADM: 1,825.932 Per ADM Amounts: \$6,024 \$191 \$1,655 \$1,289 \$3,997	Total ADM:	1,825.932	Per ADM Amounts:	\$6,024	\$191	\$1,655	\$1,289	\$3,997	\$13,157
Williams Unified District 030202000 \$3,139,493 \$193,486 \$1,042,535 \$578,056 \$0 \$4,	Williams Unified District	zt	030202000	\$3,139,493	\$193,486	\$1,042,535	\$578,056	\$0	\$4,953,570
Total ADM: 641.922 Per ADM Amounts: \$4,891 \$301 \$1,624 \$901 \$0	Total ADM: 6	641.922	Per ADM Amounts:	\$4,891	\$301	\$1,624	\$901	\$0	\$7,717
Coconino Totals \$81,674,605 \$3,472,017 \$15,990,743 \$14,571,550 \$41,777,731 \$157,	Coconino Totals			\$81,674,605	\$3,472,017	\$15,990,743	\$14,571,550	\$41,777,731	\$157,486,646
Total ADM: 17,108.296 Per ADM Amounts: \$4,774 \$203 \$935 \$852 \$2,442	Total ADM:	17,108.296	Per ADM Amounts:	\$4,774	\$203	\$935	\$852	\$2,442	\$9,205

Current Exp	enditures for Districts		Classroom Instruction	Classroom Supplies	Administration	Student Support Services	Other Support Services	Total Current Expenditures
Gila County								
Gila County Reg	ional School District	040149000	\$525,189	\$39,149	\$272,835	\$34,651	\$166,918	\$1,038,742
Total ADM:	114.452	Per ADM Amounts:	\$4,589	\$342	\$2,384	\$303	\$1,458	\$9,076
Globe Unified Di	strict	040201000	\$5,723,458	\$374,191	\$2,253,021	\$510,454	\$3,912,751	\$12,773,875
Total ADM:	1,778.725	Per ADM Amounts:	\$3,218	\$210	\$1,267	\$287	\$2,200	\$7,181
Hayden-Winkeln	nan Unified District	040241000	\$1,590,018	\$120,628	\$526,723	\$173,825	\$1,134,102	\$3,545,296
Total ADM:	361.415	Per ADM Amounts:	\$4,399	\$334	\$1,457	\$481	\$3,138	\$9,809
Miami Unified Di	strict	040240000	\$4,584,471	\$207,681	\$1,349,089	\$510,073	\$2,261,711	\$8,913,025
Total ADM:	1,143.232	Per ADM Amounts:	\$4,010	\$182	\$1,180	\$446	\$1,978	\$7,796
Payson Unified I	District	040210000	\$10,985,044	\$330,151	\$1,878,385	\$1,729,743	\$5,218,621	\$20,141,944
Total ADM:	2,531.605	Per ADM Amounts:	\$4,339	\$130	\$742	\$683	\$2,061	\$7,956
Pine Strawberry	Elementary District	040312000	\$1,342,163	\$45,404	\$363,613	\$122,618	\$676,698	\$2,550,496
Total ADM:	156.382	Per ADM Amounts:	\$8,583	\$290	\$2,325	\$784	\$4,327	\$16,309
San Carlos Unifi	ed District	040220000	\$6,593,240	\$658,239	\$1,660,134	\$1,339,474	\$4,717,461	\$14,968,548
Total ADM:	1,258.940	Per ADM Amounts:	\$5,237	\$523	\$1,319	\$1,064	\$3,747	\$11,890
Tonto Basin Eler	mentary District	040333000	\$636,147	\$40,533	\$185,001	\$13,881	\$233,292	\$1,108,854
Total ADM:	96.475	Per ADM Amounts:	\$6,594	\$420	\$1,918	\$144	\$2,418	\$11,494
Young Elementa	ry District	040305000	\$790,455	\$48,008	\$294,130	\$3,444	\$321,051	\$1,457,088
Total ADM:	60.650	Per ADM Amounts:	\$13,033	\$792	\$4,850	\$57	\$5,294	\$24,025
Gila Totals			\$32,770,185	\$1,863,984	\$8,782,931	\$4,438,163	\$18,642,605	\$66,497,868
Total ADM:	7,501.876	Per ADM Amounts:	\$4,368	\$248	\$1,171	\$592	\$2,485	\$8,864

Current Expe	nditures for Districts		Classroom Instruction	Classroom Supplies	Administration	Student Support Services	Other Support Services	Total Current Expenditures
Graham Cour	nty							
Bonita Elementary	/ District	050316000	\$838,752	\$32,998	\$258,240	\$7,699	\$432,300	\$1,569,989
Total ADM:	86.802	Per ADM Amounts:	\$9,663	\$380	\$2,975	\$89	\$4,980	\$18,087
Ft Thomas Unified	District	050207000	\$3,102,133	\$209,214	\$929,032	\$281,985	\$2,053,750	\$6,576,114
Total ADM:	532.885	Per ADM Amounts:	\$5,821	\$393	\$1,743	\$529	\$3,854	\$12,341
Gila Institute for Te	echnology	050802000	\$972,503	\$68,977	\$352,680	\$167,492	\$52,164	\$1,613,816
Total ADM:	376.742	Per ADM Amounts:	\$2,581	\$183	\$936	\$445	\$138	\$4,284
Klondyke Element	ary District	050309000	\$16,420	\$792	\$6,603	\$0	\$39,683	\$63,498
Total ADM:	3.000	Per ADM Amounts:	\$5,473	\$264	\$2,201	\$0	\$13,228	\$21,166
Pima Unified Distr	ict	050206000	\$2,776,500	\$156,985	\$660,406	\$214,462	\$1,386,223	\$5,194,576
Total ADM:	731.708	Per ADM Amounts:	\$3,795	\$215	\$903	\$293	\$1,895	\$7,099
Safford Unified Dis	strict	050201000	\$12,389,629	\$368,767	\$2,099,419	\$1,157,249	\$4,617,424	\$20,632,488
Total ADM:	3,013.060	Per ADM Amounts:	\$4,112	\$122	\$697	\$384	\$1,532	\$6,848
Solomon Element	ary District	050305000	\$1,072,912	\$39,942	\$230,629	\$58,747	\$391,117	\$1,793,347
Total ADM:	236.170	Per ADM Amounts:	\$4,543	\$169	\$977	\$249	\$1,656	\$7,593
Thatcher Unified	District	050204000	\$4,456,910	\$231,226	\$1,013,720	\$123,457	\$1,784,811	\$7,610,124
Total ADM:	1,286.130	Per ADM Amounts:	\$3,465	\$180	\$788	\$96	\$1,388	\$5,917
Graham Totals			\$25,625,759	\$1,108,901	\$5,550,729	\$2,011,091	\$10,757,472	\$45,053,952
Total ADM:	6,266.497	Per ADM Amounts:	\$4,089	\$177	\$886	\$321	\$1,717	\$7,190

Current Expend	ditures for Districts		Classroom Instruction	Classroom Supplies	Administration	Student Support Services	Other Support Services	Total Current Expenditures
Greenlee Coun	ty							
Blue Elementary Dis	strict	060322000	\$69,481	\$6,676	\$0	\$0	\$24,547	\$100,704
Total ADM:	6.420	Per ADM Amounts:	\$10,823	\$1,040	\$0	\$0	\$3,824	\$15,686
Clifton Unified Distri	ct	060203000	\$525,794	\$46,851	\$51,263	\$32,263	\$62,205	\$718,376
Total ADM:	109.265	Per ADM Amounts:	\$4,812	\$429	\$469	\$295	\$569	\$6,575
Duncan Unified Dist	trict	060202000	\$2,089,221	\$217,185	\$607,865	\$156,474	\$1,056,029	\$4,126,774
Total ADM:	420.408	Per ADM Amounts:	\$4,970	\$517	\$1,446	\$372	\$2,512	\$9,816
Eagle Elementary D	District	060345000	\$1,803	\$0	\$0	\$0	\$3,630	\$5,433
Total ADM:	0.000	Per ADM Amounts:						
Morenci Unified Dis	trict	060218000	\$4,183,431	\$254,418	\$1,218,955	\$244,572	\$1,869,716	\$7,771,092
Total ADM:	1,075.888	Per ADM Amounts:	\$3,888	\$236	\$1,133	\$227	\$1,738	\$7,223
Greenlee Totals			\$6,869,730	\$525,130	\$1,878,083	\$433,309	\$3,016,127	\$12,722,379
Total ADM:	1,611.981	Per ADM Amounts:	\$4,262	\$326	\$1,165	\$269	\$1,871	\$7,892

Current Expe	enditures for Districts		Classroom Instruction	Classroom Supplies	Administration	Student Support Services	Other Support Services	Total Current Expenditures
La Paz Count	ty							
Bicentennial Unic	on High School District	150576000	\$645,036	\$45,332	\$243,610	\$227,020	\$C	\$1,160,998
Total ADM:	127.200	Per ADM Amounts:	\$5,071	\$356	\$1,915	\$1,785	\$C	\$9,127
Bouse Elementar	y District	150426000	\$393,371	\$11,041	\$186,369	\$0	\$239,168	\$829,949
Total ADM:	42.770	Per ADM Amounts:	\$9,197	\$258	\$4,357	\$0	\$5,592	\$19,405
Parker Unified Sc	chool District	150227000	\$8,715,323	\$248,109	\$1,603,127	\$1,540,429	\$3,823,875	5 \$15,930,863
Total ADM:	1,778.640	Per ADM Amounts:	\$4,900	\$139	\$901	\$866	\$2,150	\$8,957
Quartzsite Eleme	ntary District	150404000	\$1,070,786	\$62,981	\$342,807	\$29,225	\$764,878	\$2,270,677
Total ADM:	246.390	Per ADM Amounts:	\$4,346	\$256	\$1,391	\$119	\$3,104	\$9,216
Salome Consolid	ated Elementary District	150430000	\$552,963	\$10,941	\$230,391	\$70,999	\$410,995	\$1,276,289
Total ADM:	97.210	Per ADM Amounts:	\$5,688	\$113	\$2,370	\$730	\$4,228	\$13,129
Wenden Element	ary District	150419000	\$428,355	\$1,620	\$244,372	\$55,412	\$391,516	\$1,121,275
Total ADM:	81.725	Per ADM Amounts:	\$5,241	\$20	\$2,990	\$678	\$4,791	\$13,720
La Paz Totals			\$11,805,834	\$380,024	\$2,850,676	\$1,923,085	\$5,630,432	\$22,590,051
Total ADM:	2,373.935	Per ADM Amounts:	\$4,973	\$160	\$1,201	\$810	\$2,372	\$9,516

Current Expenditures	for Districts	Classroom Instruction	Classroom Supplies	Administration	Student Support Services	Other Support Services	Total Current Expenditures
Maricopa County							
Agua Fria Union High School	District 070516000	\$22,668,480	\$1,158,586	\$4,843,094	\$3,604,665	\$12,583,818	\$44,858,643
Total ADM: 6,405.	680 Per ADM Amounts:	\$3,539	\$181	\$756	\$563	\$1,964	\$7,003
Aguila Elementary District	070363000	\$1,558,300	\$52,386	\$172,981	\$52,273	\$449,049	\$2,284,989
Total ADM: 212.20	0 Per ADM Amounts:	\$7,344	\$247	\$815	\$246	\$2,116	\$10,768
Alhambra Elementary District	070468000	\$53,477,894	\$2,085,908	\$8,301,118	\$7,301,899	\$29,903,107	\$101,069,926
Total ADM: 13,583	.801 Per ADM Amounts:	\$3,937	\$154	\$611	\$538	\$2,201	\$7,440
Arlington Elementary District	070447000	\$1,468,691	\$43,304	\$322,357	\$205,048	\$617,823	\$2,657,223
Total ADM: 256.46	8 Per ADM Amounts:	\$5,727	\$169	\$1,257	\$800	\$2,409	\$10,361
Avondale Elementary District	070444000	\$22,687,653	\$786,748	\$3,985,404	\$2,971,846	\$11,265,154	\$41,696,805
Total ADM: 5,854.	Per ADM Amounts:	\$3,875	\$134	\$681	\$508	\$1,924	\$7,122
Balsz Elementary District	070431000	\$12,221,536	\$563,143	\$2,648,376	\$1,851,307	\$7,606,318	\$24,890,680
Total ADM: 2,639.	502 Per ADM Amounts:	\$4,630	\$213	\$1,003	\$701	\$2,882	\$9,430
Buckeye Elementary District	070433000	\$14,532,208	\$836,549	\$3,337,702	\$2,201,048	\$6,946,579	\$27,854,086
Total ADM: 4,181.	152 Per ADM Amounts:	\$3,476	\$200	\$798	\$526	\$1,661	\$6,662
Buckeye Union High School I	District 070501000	\$12,273,507	\$404,609	\$2,313,147	\$1,310,392	\$8,057,558	\$24,359,213
Total ADM: 3,462.	Per ADM Amounts:	\$3,544	\$117	\$668	\$378	\$2,327	\$7,034
Cartwright Elementary Distric	070483000	\$75,681,367	\$3,967,789	\$11,286,508	\$8,775,426	\$34,235,727	\$133,946,817
Total ADM: 17,190	.860 Per ADM Amounts:	\$4,402	\$231	\$657	\$510	\$1,992	\$7,792
Cave Creek Unified District	070293000	\$20,814,451	\$658,300	\$4,040,978	\$3,915,319	\$10,512,181	\$39,941,229
Total ADM: 5,607.	D10 Per ADM Amounts:	\$3,712	\$117	\$721	\$698	\$1,875	\$7,123
Chandler Unified District	070280000	\$148,016,630	\$5,770,294	\$20,988,987	\$14,249,175	\$59,989,047	\$249,014,133
Total ADM: 36,440	.020 Per ADM Amounts:	\$4,062	\$158	\$576	\$391	\$1,646	\$6,834
Creighton Elementary Distric	070414000	\$29,673,828	\$1,860,011	\$5,953,342	\$4,504,001	\$17,206,989	\$59,198,171
Total ADM: 6,712.	452 Per ADM Amounts:	\$4,421	\$277	\$887	\$671	\$2,563	\$8,819
Deer Valley Unified District	070297000	\$137,739,913	\$6,329,433	\$21,683,964	\$15,999,835	\$57,298,769	\$239,051,914
Total ADM: 34,63	.012 Per ADM Amounts:	\$3,977	\$183	\$626	\$462	\$1,654	\$6,902
Dysart Unified District	070289000	\$88,791,886	\$4,262,409	\$16,243,761	\$14,422,415	\$42,997,249	\$166,717,720
Total ADM: 23,153			\$184	\$702	\$623	\$1,857	\$7,201
East Valley Institute of Techn	ology 070801000	\$20,380,527	\$191,249	\$2,061,871	\$448,022	\$2,291,774	\$25,373,443
Total ADM: 7,933.	Per ADM Amounts:	\$2,569	\$24	\$260	\$56	\$289	\$3,198

	litures for Districts		Classroom Instruction	Classroom Supplies	Administration	Student Support Services	Other Support Services	Total Current Expenditures
Maricopa Coun	,							
Fountain Hills Unified	d District	070298000	\$7,653,551	\$292,539	\$2,071,801	\$1,362,615	\$4,313,300	
Total ADM:	2,118.478	Per ADM Amounts:	\$3,613	\$138	\$978	\$643	\$2,036	\$7,408
Fowler Elementary E	District	070445000	\$17,563,367	\$574,922	\$3,037,931	\$2,733,925	\$7,792,162	\$31,702,307
Total ADM:	4,267.298	Per ADM Amounts:	\$4,116	\$135	\$712	\$641	\$1,826	\$7,429
Gila Bend Unified Di	strict	070224000	\$2,062,066	\$210,259	\$709,807	\$221,409	\$1,179,358	\$4,382,899
Total ADM:	476.325	Per ADM Amounts:	\$4,329	\$441	\$1,490	\$465	\$2,476	\$9,201
Gilbert Unified Distrie	ct	070241000	\$148,278,105	\$2,780,199	\$18,937,747	\$19,708,037	\$53,851,506	\$243,555,594
Total ADM:	36,893.860	Per ADM Amounts:	\$4,019	\$75	\$513	\$534	\$1,460	\$6,602
Glendale Elementary	y District	070440000	\$48,071,882	\$1,431,817	\$9,693,803	\$4,626,616	\$25,330,868	\$89,154,986
Total ADM:	12,431.020	Per ADM Amounts:	\$3,867	\$115	\$780	\$372	\$2,038	\$7,172
Glendale Union High	School District	070505000	\$62,268,421	\$1,446,032	\$9,509,850	\$8,206,961	\$30,739,013	\$112,170,277
Total ADM:	14,794.560	Per ADM Amounts:	\$4,209	\$98	\$643	\$555	\$2,078	\$7,582
Higley Unified Schoo	bl District	070260000	\$931,912	\$31,565,540	\$6,623,481	\$4,417,108	\$16,066,029	\$59,604,070
Total ADM:	9,263.765	Per ADM Amounts:	\$101	\$3,407	\$715	\$477	\$1,734	\$6,434
Isaac Elementary Di	strict	070405000	\$29,048,338	\$1,079,319	\$6,974,817	\$4,388,481	\$19,241,497	\$60,732,452
Total ADM:	7,343.340	Per ADM Amounts:	\$3,956	\$147	\$950	\$598	\$2,620	\$8,270
Kyrene Elementary I	District	070428000	\$71,339,820	\$1,794,745	\$8,736,080	\$7,750,984	\$30,725,427	\$120,347,056
Total ADM:	16,846.578	Per ADM Amounts:	\$4,235	\$107	\$519	\$460	\$1,824	\$7,144
Laveen Elementary	District	070459000	\$14,020,818	\$420,188	\$3,101,799	\$1,909,051	\$7,625,565	\$27,077,421
Total ADM:	4,561.715	Per ADM Amounts:	\$3,074	\$92	\$680	\$418	\$1,672	\$5,936
Liberty Elementary D	District	070425000	\$14,185,422	\$387,209	\$2,166,916	\$1,596,432	\$6,088,142	\$24,424,121
Total ADM:	3,476.605	Per ADM Amounts:	\$4,080	\$111	\$623	\$459	\$1,751	\$7,025
Litchfield Elementary	/ District	070479000	\$32,732,461	\$1,045,224	\$4,990,900	\$3,683,544	\$16,058,192	\$58,510,321
Total ADM:	9,494.820	Per ADM Amounts:	\$3,447	\$110	\$526	\$388	\$1,691	\$6,162
Littleton Elementary	District	070465000	\$19,793,080	\$291,398	\$3,568,404	\$2,894,542	\$8,071,086	\$34,618,510
Total ADM:	4,760.068	Per ADM Amounts:	\$4,158	\$61	\$750	\$608	\$1,696	\$7,273
Madison Elementary	District	070438000	\$20,043,693	\$761,802	\$3,717,961	\$2,746,206	\$11,280,485	\$38,550,147
Total ADM:	5,427.492	Per ADM Amounts:	\$3,693	\$140		\$506	\$2,078	
Maricopa County Re	gional District	070199000	\$1,729,645	\$121,043	\$637,419	\$367,274	\$380,865	
Total ADM:	278.748	Per ADM Amounts:	\$6,205	\$434	\$2,287	\$1,318	\$1,366	\$11,610

·	nditures for Districts		Classroom Instruction	Classroom Supplies	Administration	Student Support Services	Other Support Services	Total Current Expenditures
Maricopa Cou	nty							
Mesa Unified Distri	ict	070204000	\$279,590,850	\$9,101,780	\$40,706,196	\$28,574,221	\$134,879,718	\$492,852,765
Total ADM:	63,791.599	Per ADM Amounts:	\$4,383	\$143	\$638	\$448	\$2,114	\$7,726
Mobile Elementary	District	070386000	\$212,184	\$29,165	\$240,859	\$3,605	\$216,925	\$702,738
Total ADM:	12.685	Per ADM Amounts:	\$16,727	\$2,299	\$18,988	\$284	\$17,101	\$55,399
Morristown Elemer	ntary District	070375000	\$974,205	\$9,434	\$273,432	\$79,363	\$451,492	\$1,787,926
Total ADM:	191.778	Per ADM Amounts:	\$5,080	\$49	\$1,426	\$414	\$2,354	\$9,323
Murphy Elementary	y District	070421000	\$9,610,913	\$618,641	\$3,816,403	\$1,263,629	\$6,085,735	\$21,395,321
Total ADM:	2,175.732	Per ADM Amounts:	\$4,417	\$284	\$1,754	\$581	\$2,797	\$9,834
Nadaburg Unified S	School District	070281000	\$5,453,235	\$166,976	\$861,694	\$478,232	\$2,462,997	\$9,423,134
Total ADM:	1,110.418	Per ADM Amounts:	\$4,911	\$150	\$776	\$431	\$2,218	\$8,486
Osborn Elementary District 0704		070408000	\$12,310,266	\$368,068	\$2,344,690	\$2,678,604	\$8,020,262	\$25,721,890
Total ADM:	3,117.755	Per ADM Amounts:	\$3,948	\$118	\$752	\$859	\$2,572	\$8,250
Palo Verde Elemer	ntary District	070449000	\$1,634,546	\$139,057	\$510,012	\$225,972	\$1,115,076	\$3,624,663
Total ADM:	483.620	Per ADM Amounts:	\$3,380	\$288	\$1,055	\$467	\$2,306	\$7,495
Paloma School District		070394000	\$522,542	\$55,448	\$179,906	\$15,790	\$311,817	\$1,085,503
Total ADM:	90.552	Per ADM Amounts:	\$5,771	\$612	\$1,987	\$174	\$3,444	\$11,988
Paradise Valley Ur	nified District	070269000	\$126,541,380	\$3,705,510	\$15,486,164	\$16,977,873	\$44,011,820	\$206,722,747
Total ADM:	31,856.890	Per ADM Amounts:	\$3,972	\$116	\$486	\$533	\$1,382	\$6,489
Pendergast Eleme	ntary District	070492000	\$38,504,716	\$1,214,085	\$6,794,441	\$5,603,367	\$20,088,593	\$72,205,202
Total ADM:	9,721.538	Per ADM Amounts:	\$3,961	\$125	\$699	\$576	\$2,066	\$7,427
Peoria Unified Sch	ool District	070211000	\$140,997,107	\$1,908,895	\$20,057,840	\$21,913,942	\$57,358,532	\$242,236,316
Total ADM:	36,168.919	Per ADM Amounts:	\$3,898	\$53	\$555	\$606	\$1,586	\$6,697
Phoenix Elementar	ry District	070401000	\$38,359,119	\$1,307,612	\$15,947,385	\$6,415,498	\$22,525,051	\$84,554,665
Total ADM:	6,666.160	Per ADM Amounts:	\$5,754	\$196	\$2,392	\$962	\$3,379	\$12,684
Phoenix Union High School District 07051000		070510000	\$135,450,167	\$5,044,802	\$18,263,789	\$27,141,819	\$70,324,076	\$256,224,653
Total ADM:	25,127.462	Per ADM Amounts:	\$5,391	\$201	\$727	\$1,080	\$2,799	\$10,197
Queen Creek Unified District 070295000		\$20,738,083	\$628,261	\$3,385,291	\$2,427,010	\$9,045,514	\$36,224,159	
Total ADM:	5,250.578	Per ADM Amounts:	\$3,950	\$120		\$462	\$1,723	
Riverside Elementa	ary District	070402000	\$3,052,242	\$194,497	\$1,419,586	\$412,552	\$1,510,038	
Total ADM:	632.885	Per ADM Amounts:	\$4,823	\$307		\$652	\$2,386	\$10,411

Current Expenditures for Districts			Classroom Instruction	Classroom Supplies	Administration	Student Support Services	Other Support Services	Total Current Expenditures
Maricopa Coun	,							
Roosevelt Elementary District		070466000	\$50,009,355	\$3,346,500	\$14,039,046	\$8,027,405	\$30,305,458	\$105,727,764
Total ADM:	10,467.235	Per ADM Amounts:	\$4,778	\$320	\$1,341	\$767	\$2,895	\$10,101
Saddle Mountain Un	ified School District	070290000	\$5,691,130	\$92,898	\$1,547,285	\$712,294	\$3,742,447	\$11,786,054
Total ADM:	1,426.882	Per ADM Amounts:	\$3,989	\$65	\$1,084	\$499	\$2,623	\$8,260
Scottsdale Unified D	istrict	070248000	\$121,297,087	\$3,940,526	\$17,247,902	\$14,226,916	\$52,729,287	\$209,441,718
Total ADM:	25,504.568	Per ADM Amounts:	\$4,756	\$155	\$676	\$558	\$2,067	\$8,212
Sentinel Elementary	District	070371000	\$457,252	\$17,600	\$110,601	\$500	\$335,357	\$921,310
Total ADM:	38.658	Per ADM Amounts:	\$11,828	\$455	\$2,861	\$13	\$8,675	\$23,832
Tempe School Distri	Tempe School District		\$54,518,489	\$1,797,906	\$10,067,265	\$8,140,524	\$29,807,714	\$104,331,898
Total ADM:	11,778.338	Per ADM Amounts:	\$4,629	\$153	\$855	\$691	\$2,531	\$8,858
Tempe Union High School District		070513000	\$51,752,280	\$1,533,809	\$9,189,211	\$7,551,434	\$24,557,117	\$94,583,851
Total ADM:	13,266.750	Per ADM Amounts:	\$3,901	\$116	\$693	\$569	\$1,851	\$7,129
Tolleson Elementary	Tolleson Elementary District		\$11,455,129	\$498,573	\$1,936,423	\$1,412,998	\$5,537,224	\$20,840,347
Total ADM:	2,636.500	Per ADM Amounts:	\$4,345	\$189	\$734	\$536	\$2,100	\$7,905
Tolleson Union High	School District	070514000	\$32,969,433	\$1,398,537	\$6,149,537	\$2,711,532	\$16,133,583	\$59,362,622
Total ADM:			\$3,559	\$151	\$664	\$293	\$1,741	\$6,407
Union Elementary Di	Union Elementary District		\$5,297,737	\$252,997	\$1,541,337	\$884,093	\$2,825,232	\$10,801,396
Total ADM:	1,575.252	Per ADM Amounts:	\$3,363	\$161	\$978	\$561	\$1,794	\$6,857
Washington Element	tary School District	070406000	\$90,672,038	\$3,458,984	\$14,242,178	\$13,913,405	\$47,980,656	\$170,267,261
Total ADM:	21,740.055	Per ADM Amounts:	\$4,171	\$159	\$655	\$640	\$2,207	\$7,832
West-MEC - Westerr	West-MEC - Western Maricopa Education Center		\$0	\$0	\$0	\$0	\$0	\$0
Total ADM:	6,446.500	Per ADM Amounts:	\$0	\$0	\$0	\$0	\$0	\$0
Wickenburg Unified District		070209000	\$5,635,203	\$212,760	\$1,379,329	\$530,928	\$3,175,772	\$10,933,992
Total ADM:	1,525.968	Per ADM Amounts:	\$3,693	\$139	\$904	\$348	\$2,081	\$7,165
Wilson Elementary District 0704		070407000	\$5,892,405	\$278,312	\$1,469,330	\$974,635	\$3,798,490	\$12,413,172
Total ADM:	1,155.790	Per ADM Amounts:	\$5,098	\$241	\$1,271	\$843	\$3,286	\$10,740
Maricopa Totals			\$2,401,308,545	\$114,494,587	\$401,869,438	\$321,723,997	\$1,140,040,620	\$4,379,437,187
Total ADM:	593,930.016	Per ADM Amounts:	\$4,043	\$193	\$677	\$542	\$1,919	\$7,374

	ditures for Districts		Classroom Instruction	Classroom Supplies	Administration	Student Support Services	Other Support Services	Total Current Expenditures
Mohave County								
Bullhead City Schoo		080415000	\$12,853,534	\$487,654		\$632,949	\$6,576,429	
Total ADM:	3,224.025	Per ADM Amounts:	\$3,987	\$151	\$891	\$196	\$2,040	\$7,266
Colorado City Unifie	d District	080214000	\$1,838,473	\$228,750	\$475,999	\$82,791	\$1,486,491	\$4,112,504
Total ADM:	405.775	Per ADM Amounts:	\$4,531	\$564	\$1,173	\$204	\$3,663	\$10,135
Colorado River Unic	on High School District	080502000	\$8,204,084	\$329,849	\$1,089,055	\$740,637	\$4,779,335	\$15,142,960
Total ADM:	2,316.122	Per ADM Amounts:	\$3,542	\$142	\$470	\$320	\$2,064	\$6,538
Hackberry School D	istrict	080303000	\$0	\$0	\$0	\$0	\$0	\$0
Total ADM:	41.125	Per ADM Amounts:	\$0	\$0	\$0	\$0	\$0	\$0
Kingman Unified Sc	hool District	080220000	\$21,905,326	\$1,269,170	\$4,331,657	\$4,058,406	\$12,661,287	\$44,225,846
Total ADM:	6,991.772	Per ADM Amounts:	\$3,133	\$182	\$620	\$580	\$1,811	\$6,325
Lake Havasu Unified District		080201000	\$23,161,056	\$768,917	\$4,265,269	\$2,396,146	\$9,870,007	\$40,461,395
Total ADM:	6,129.672	Per ADM Amounts:	\$3,779	\$125	\$696	\$391	\$1,610	\$6,601
Littlefield Unified Dis	strict	080209000	\$2,256,274	\$109,203	\$707,754	\$256,573	\$1,195,261	\$4,525,065
Total ADM:	528.798	Per ADM Amounts:	\$4,267	\$207	\$1,338	\$485	\$2,260	\$8,557
Mohave Valley Elem	Mohave Valley Elementary District		\$6,159,478	\$166,057	\$1,806,283	\$840,415	\$3,213,105	\$12,185,338
Total ADM:	1,680.174	Per ADM Amounts:	\$3,666	\$99	\$1,075	\$500	\$1,912	\$7,252
Owens-Whitney Eler	mentary District	080306000	\$269,727	\$4,990	\$59,242	\$0	\$142,164	\$476,123
Total ADM:	35.112	Per ADM Amounts:	\$7,682	\$142	\$1,687	\$0	\$4,049	\$13,560
Peach Springs Unifi	ed District	080208000	\$1,608,486	\$261,302	\$385,731	\$83,332	\$902,230	\$3,241,081
Total ADM:	214.718	Per ADM Amounts:	\$7,491	\$1,217	\$1,796	\$388	\$4,202	\$15,095
Topock Elementary	District	080412000	\$650,375	\$75,383	\$276,897	\$23,550	\$378,471	\$1,404,676
Total ADM:	143.285	Per ADM Amounts:	\$4,539	\$526	\$1,932	\$164	\$2,641	\$9,803
Valentine Elementar	ry District	080322000	\$514,482	\$10,934	\$45,788	\$0	\$105,145	\$676,349
Total ADM:	64.400	Per ADM Amounts:	\$7,989	\$170	\$711	\$0	\$1,633	\$10,502
Western Arizona Vocational District #50 080850000		080850000	\$0	\$0	\$0	\$0	\$0	\$0
Total ADM:	416.230	Per ADM Amounts:	\$0	\$0	\$0	\$0	\$0	\$0
Yucca Elementary District 080313000		\$310,392	\$3,029	\$94,738	\$13,810	\$54,745	\$476,714	
Total ADM:	34.995	Per ADM Amounts:	\$8,870	\$87	\$2,707	\$395	\$1,564	\$13,622
Mohave Totals			\$79,731,687	\$3,715,238	\$16,412,230	\$9,128,609	\$41,364,670	\$150,352,434
Total ADM:	22,226.203	Per ADM Amounts:	\$3,587	\$167		\$411	\$1,861	\$6,765

Current Expenditures for Districts	Classroom Instruction	Classroom Supplies	Administration	Student Support Services	Other Support Services	Total Current Expenditures	
Navajo County		* · · · = • · · =		Aa aa= i aa	* ****	<u> </u>	<u> </u>
Blue Ridge Unified District	090232000	\$11,702,447	\$333,269		\$940,432	\$4,646,295	
Total ADM: 2,510.855	Per ADM Amounts:	\$4,661	\$133		\$375	\$1,850	\$7,830
Cedar Unified District	090225000	\$2,117,848	\$224,708		\$276,623	\$2,450,665	\$5,909,347
Total ADM: 335.430	Per ADM Amounts:	\$6,314	\$670	\$2,503	\$825	\$7,306	\$17,617
Heber-Overgaard Unified District	090206000	\$2,159,246	\$115,792	\$622,210	\$269,981	\$1,514,270	\$4,681,499
Total ADM: 487.535	Per ADM Amounts:	\$4,429	\$238	\$1,276	\$554	\$3,106	\$9,602
Holbrook Unified District	090203000	\$10,192,792	\$1,198,692	\$1,716,472	\$1,672,830	\$5,951,953	\$20,732,739
Total ADM: 1,942.920	Per ADM Amounts:	\$5,246	\$617	\$883	\$861	\$3,063	\$10,671
Joseph City Unified District	090202000	\$2,417,173	\$178,403	\$591,825	\$535,021	\$1,563,348	\$5,285,770
Total ADM: 470.952	Per ADM Amounts:	\$5,133	\$379	\$1,257	\$1,136	\$3,320	\$11,224
Kayenta Unified District	090227000	\$8,774,232	\$943,093	\$2,395,787	\$2,564,774	\$8,892,577	\$23,570,463
Total ADM: 2,011.405	Per ADM Amounts:	\$4,362	\$469	\$1,191	\$1,275	\$4,421	\$11,718
Northeast Arizona Technological Institute of	090836000	\$1,450,060	\$23,197	\$527,207	\$14,821	\$61,511	\$2,076,796
Total ADM: 759.038	Per ADM Amounts:	\$1,910	\$31	\$695	\$20	\$81	\$2,736
Northern Arizona Vocational Institute of Technology	/ 090835000	\$3,924,677	\$184,269	\$609,512	\$53,812	\$445,563	\$5,217,833
Total ADM: 1,120.245	Per ADM Amounts:	\$3,503	\$164	\$544	\$48	\$398	\$4,658
Pinon Unified District	090204000	\$4,778,404	\$502,220	\$1,931,460	\$1,389,644	\$6,553,257	\$15,154,985
Total ADM: 1,248.368	Per ADM Amounts:	\$3,828	\$402	\$1,547	\$1,113	\$5,249	\$12,140
Rainbow Accommodation School	090199000	\$356,515	\$15,905	\$568,500	\$123,801	\$327,942	\$1,392,663
Total ADM: 0.000	Per ADM Amounts:						
Show Low Unified District	090210000	\$10,019,710	\$263,467	\$1,860,246	\$1,076,805	\$5,419,242	\$18,639,470
Total ADM: 2,314.102	Per ADM Amounts:	\$4,330	\$114	\$804	\$465	\$2,342	\$8,055
Snowflake Unified District	090205000	\$9,373,186	\$571,393	\$1,425,645	\$1,475,183	\$3,907,895	\$16,753,302
Total ADM: 2,504.688	Per ADM Amounts:	\$3,742	\$228	\$569	\$589	\$1,560	\$6,689
Whiteriver Unified District	090220000	\$11,405,458	\$288,787	\$3,032,472	\$3,128,982	\$6,732,212	\$24,587,911
Total ADM: 2,038.082	Per ADM Amounts:	\$5,596	\$142	\$1,488	\$1,535	\$3,303	\$12,064
Winslow Unified District	090201000	\$8,225,786	\$517,268	\$2,316,038	\$738,865	\$4,940,532	\$16,738,489
Total ADM: 2,169.245	Per ADM Amounts:	\$3,792	\$238	\$1,068	\$341	\$2,278	\$7,716
Navajo Totals		\$86,897,534	\$5,360,463	\$20,474,307	\$14,261,574	\$53,407,262	· · · · ·
Total ADM: 19,912.865	Per ADM Amounts:	\$4,364	\$269	. , ,	\$716	\$2,682	

·	itures for Districts		Classroom Instruction	Classroom Supplies	Administration	Student Support Services	Other Support Services	Total Current Expenditures
Pima County				•	• • • • • • • • •	• · ·	•	
Ajo Unified District		100215000	\$2,100,110	\$196,525		\$187,997	\$873,989	
Total ADM:	427.040	Per ADM Amounts:	\$4,918	\$460		\$440	\$2,047	\$8,947
Altar Valley Elementa	ary District	100351000	\$4,956,363	\$232,929	\$797,940	\$490,479	\$2,425,904	\$8,903,615
Total ADM:	933.278	Per ADM Amounts:	\$5,311	\$250	\$855	\$526	\$2,599	\$9,540
Amphitheater Unified	District	100210000	\$68,384,191	\$2,306,030	\$9,365,124	\$8,478,562	\$28,649,402	\$117,183,309
Total ADM:	15,062.859	Per ADM Amounts:	\$4,540	\$153	\$622	\$563	\$1,902	\$7,780
Catalina Foothills Un	ified District	100216000	\$17,116,217	\$721,253	\$3,932,129	\$2,136,014	\$9,368,915	\$33,274,528
Total ADM:	4,812.078	Per ADM Amounts:	\$3,557	\$150	\$817	\$444	\$1,947	\$6,915
Continental Elementa	ary District	100339000	\$2,822,867	\$184,288	\$580,045	\$227,637	\$872,778	\$4,687,615
Total ADM:	644.362	Per ADM Amounts:	\$4,381	\$286	\$900	\$353	\$1,354	\$7,275
Empire Elementary D	District	100337000	\$207,113	\$0	\$5,127	\$0	\$0	\$212,240
Total ADM:	12.330	Per ADM Amounts:	\$16,797	\$0	\$416	\$0	\$0	\$17,213
Flowing Wells Unified	d District	100208000	\$20,603,234	\$1,082,415	\$3,652,198	\$3,053,633	\$11,215,987	\$39,607,467
Total ADM:	5,394.140	Per ADM Amounts:	\$3,820	\$201	\$677	\$566	\$2,079	\$7,343
Indian Oasis-Baboqu	ivari Unified District	100240000	\$0	\$0	\$0	\$0	\$0	\$0
Total ADM:	912.792	Per ADM Amounts:	\$0	\$0	\$0	\$0	\$0	\$0
Marana Unified Distri	ct	100206000	\$48,078,163	\$1,496,847	\$7,542,894	\$5,409,026	\$25,074,343	\$87,601,273
Total ADM:	12,388.835	Per ADM Amounts:	\$3,881	\$121	\$609	\$437	\$2,024	\$7,071
Pima Accommodation	n District	100100000	\$773,811	\$18,252	\$264,070	\$54,247	\$61,742	\$1,172,122
Total ADM:	122.780	Per ADM Amounts:	\$6,302	\$149	\$2,151	\$442	\$503	\$9,547
Pima County JTED		100811000	\$13,021,826	\$445,159	\$2,577,330	\$18,112	\$867,690	\$16,930,117
Total ADM:	4,538.575	Per ADM Amounts:	\$2,869	\$98	\$568	\$4	\$191	\$3,730
Redington Elementar	y District	100344000	\$62,856	\$0	\$5,083	\$0	\$49,231	\$117,170
Total ADM:	11.570	Per ADM Amounts:	\$5,433	\$0	\$439	\$0	\$4,255	\$10,127
Sahuarita Unified Dis	trict	100230000	\$16,961,954	\$813,316	\$4,067,300	\$2,017,197	\$17,350,457	\$41,210,224
Total ADM:	4,801.558	Per ADM Amounts:	\$3,533	\$169	\$847	\$420	\$3,614	\$8,583
San Fernando Eleme	entary District	100335000	\$122,186	\$25,651	\$70,991	\$7,062	\$90,252	\$316,142
Total ADM:	22.835	Per ADM Amounts:	\$5,351	\$1,123	\$3,109	\$309	\$3,952	
Sunnyside Unified Di	strict	100212000	\$64,437,480	\$2,255,243	\$10,522,197	\$13,692,993	\$37,344,790	\$128,252,703
Total ADM:	16,615.092	Per ADM Amounts:	\$3,878	\$136	\$633	\$824	\$2,248	\$7,719

Current Expo	enditures for Districts		Classroom Instruction	Classroom Supplies	Administration	Student Support Services	Other Support Services	Total Current Expenditures
Pima County	1							
Tanque Verde U	nified District	100213000	\$6,166,934	\$131,387	\$1,750,385	\$867,444	\$2,601,316	\$11,517,466
Total ADM:	1,511.518	Per ADM Amounts:	\$4,080	\$87	\$1,158	\$574	\$1,721	\$7,620
Tucson Unified E	District	100201000	\$197,071,496	\$4,985,107	\$20,613,983	\$19,283,499	\$27,386,325	\$269,340,410
Total ADM:	52,676.695	Per ADM Amounts:	\$3,741	\$95	\$391	\$366	\$520	\$5,113
Vail Unified Distr	ict	100220000	\$37,739,789	\$1,235,360	\$5,240,350	\$4,354,987	\$24,367,708	\$72,938,194
Total ADM:	9,718.966	Per ADM Amounts:	\$3,883	\$127	\$539	\$448	\$2,507	\$7,505
Pima Totals			\$500,626,590	\$16,129,762	\$71,449,052	\$60,278,889	\$188,600,829	\$837,085,122
Total ADM:	130,607.303	Per ADM Amounts:	\$3,833	\$123	\$547	\$462	\$1,444	\$6,409

Current Expenditures for Districts		Classroom Instruction	Classroom Supplies	Administration	Student Support Services	Other Support Services	Total Current Expenditures
Pinal County							
Apache Junction Unified District	110243000	\$20,704,605	\$649,580	\$3,578,189	\$2,879,709	\$10,973,665	\$38,785,748
Total ADM: 5,230.269	Per ADM Amounts:	\$3,959	\$124	\$684	\$551	\$2,098	\$7,416
Casa Grande Elementary District	110404000	\$27,180,548	\$952,098	\$5,313,061	\$3,736,323	\$16,509,314	\$53,691,344
Total ADM: 7,415.289	Per ADM Amounts:	\$3,665	\$128	\$717	\$504	\$2,226	\$7,241
Casa Grande Union High School District	110502000	\$13,232,515	\$479,020	\$2,864,407	\$2,364,103	\$9,123,879	\$28,063,924
Total ADM: 3,693.005	Per ADM Amounts:	\$3,583	\$130	\$776	\$640	\$2,471	\$7,599
Central Arizona Valley Institute of Technology	110801000	\$1,941,198	\$135,579	\$394,689	\$0	\$203,239	\$2,674,705
Total ADM: 799.768	Per ADM Amounts:	\$2,427	\$170	\$494	\$0	\$254	\$3,344
Cobre Valley Institute of Technology District	110802000	\$367,589	\$0	\$311,993	\$0	\$58,789	\$738,371
Total ADM: 194.668	Per ADM Amounts:	\$1,888	\$0	\$1,603	\$0	\$302	\$3,793
Coolidge Unified District	110221000	\$15,386,436	\$498,751	\$4,480,275	\$2,774,666	\$8,290,986	\$31,431,114
Total ADM: 4,258.860	Per ADM Amounts:	\$3,613	\$117	\$1,052	\$652	\$1,947	\$7,380
Eloy Elementary District	110411000	\$3,842,826	\$273,477	\$1,150,739	\$680,206	\$2,733,610	\$8,680,858
Total ADM: 1,094.154	Per ADM Amounts:	\$3,512	\$250	\$1,052	\$622	\$2,498	\$7,934
Florence Unified School District	110201000	\$25,526,189	\$245,621	\$5,067,068	\$2,664,695	\$11,087,244	\$44,590,817
Total ADM: 7,622.779	Per ADM Amounts:	\$3,349	\$32	\$665	\$350	\$1,454	\$5,850
J O Combs Unified School District	110244000	\$13,719,711	\$158,418	\$3,033,380	\$1,662,927	\$5,370,572	\$23,945,008
Total ADM: 4,249.462	Per ADM Amounts:	\$3,229	\$37	\$714	\$391	\$1,264	\$5,635
Mammoth-San Manuel Unified District	110208000	\$4,377,321	\$355,962	\$911,416	\$547,447	\$2,081,683	\$8,273,829
Total ADM: 1,093.442	Per ADM Amounts:	\$4,003	\$326	\$834	\$501	\$1,904	\$7,567
Maricopa Unified School District	110220000	\$21,813,513	\$488,077	\$5,228,898	\$3,984,412	\$13,226,580	\$44,741,480
Total ADM: 6,126.420	Per ADM Amounts:	\$3,561	\$80	\$853	\$650	\$2,159	\$7,303
Mary C O'Brien Accommodation District	110100000	\$1,910,193	\$90,099	\$541,057	\$296,358	\$2,192,137	\$5,029,844
Total ADM: 205.682	Per ADM Amounts:	\$9,287	\$438	\$2,631	\$1,441	\$10,658	\$24,454
Oracle Elementary District	110302000	\$3,764,733	\$125,654	\$689,677	\$298,557	\$1,230,676	\$6,109,297
Total ADM: 733.432	Per ADM Amounts:	\$5,133	\$171	\$940	\$407	\$1,678	\$8,330
Picacho Elementary District	110433000	\$985,225	\$49,290	\$239,381	\$88,724	\$524,465	\$1,887,085
Total ADM: 181.078	Per ADM Amounts:	\$5,441	\$272		\$490	\$2,896	
Pinal County Special Education Program	110199000	\$0	\$0	\$0	\$0	\$0	\$0
Total ADM: 9.902	Per ADM Amounts:	\$0	\$0	\$0	\$0	\$0	\$0

Current Expen	ditures for Districts		Classroom Instruction	Classroom Supplies	Administration	Student Support Services	Other Support Services	Total Current Expenditures
Pinal County								
Ray Unified District		110203000	\$2,473,780	\$137,318	\$745,025	\$215,210	\$1,140,722	\$4,712,055
Total ADM:	528.108	Per ADM Amounts:	\$4,684	\$260	\$1,411	\$408	\$2,160	\$8,923
Red Rock Elementa	ry District	110405000	\$946,074	\$96,867	\$353,334	\$105,840	\$302,367	\$1,804,482
Total ADM:	289.852	Per ADM Amounts:	\$3,264	\$334	\$1,219	\$365	\$1,043	\$6,226
Sacaton Elementary	/ District	110418000	\$3,280,355	\$221,717	\$912,644	\$594,410	\$2,496,958	\$7,506,084
Total ADM:	483.755	Per ADM Amounts:	\$6,781	\$458	\$1,887	\$1,229	\$5,162	\$15,516
Santa Cruz Valley L	Inion High School District	110540000	\$1,573,207	\$52,669	\$863,800	\$360,823	\$1,813,717	\$4,664,216
Total ADM:	424.248	Per ADM Amounts:	\$3,708	\$124	\$2,036	\$851	\$4,275	\$10,994
Stanfield Elementar	y District	110424000	\$2,534,647	\$144,307	\$578,548	\$231,907	\$2,064,804	\$5,554,213
Total ADM:	664.658	Per ADM Amounts:	\$3,813	\$217	\$870	\$349	\$3,107	\$8,356
Superior Unified Sc	hool District	110215000	\$1,433,332	\$44,249	\$465,046	\$94,489	\$870,811	\$2,907,927
Total ADM:	443.568	Per ADM Amounts:	\$3,231	\$100	\$1,048	\$213	\$1,963	\$6,556
Toltec Elementary	District	110422000	\$4,672,962	\$164,201	\$1,392,426	\$400,469	\$2,438,779	\$9,068,837
Total ADM:	1,279.140	Per ADM Amounts:	\$3,653	\$128	\$1,089	\$313	\$1,907	\$7,090
Pinal Totals			\$171,666,959	\$5,362,954	\$39,115,053	\$23,981,275	\$94,734,997	\$334,861,238
Total ADM:	47,021.539	Per ADM Amounts:	\$3,651	\$114	\$832	\$510	\$2,015	\$7,121

Current Expend	litures for Districts		Classroom Instruction	Classroom Supplies	Administration	Student Support Services	Other Support Services	Total Current Expenditures
Santa Cruz Cou	nty							
Nogales Unified Dist	rict	120201000	\$20,890,445	\$1,849,082	\$8,426,733	\$3,850,678	\$12,777,490	\$47,794,428
Total ADM:	5,800.732	Per ADM Amounts:	\$3,601	\$319	\$1,453	\$664	\$2,203	\$8,239
Patagonia Elementa	ry District	120406000	\$523,979	\$30,977	\$186,286	\$37,438	\$262,403	\$1,041,083
Total ADM:	78.132	Per ADM Amounts:	\$6,706	\$396	\$2,384	\$479	\$3,358	\$13,325
Patagonia Union Hig	h School District	120520000	\$556,081	\$30,036	\$280,079	\$50,935	\$564,264	\$1,481,395
Total ADM:	76.188	Per ADM Amounts:	\$7,299	\$394	\$3,676	\$669	\$7,406	\$19,444
Santa Cruz County F	Regional School District	120199000	\$501,643	\$15,566	\$418,960	\$236,021	\$468,356	\$1,640,546
Total ADM:	44.735	Per ADM Amounts:	\$11,214	\$348	\$9,365	\$5,276	\$10,470	\$36,673
Santa Cruz Elementa	ary District	120328000	\$1,424,537	\$48,377	\$290,983	\$300	\$627,643	\$2,391,840
Total ADM:	261.638	Per ADM Amounts:	\$5,445	\$185	\$1,112	\$1	\$2,399	\$9,142
Santa Cruz Valley U	nified District	120235000	\$11,991,252	\$746,738	\$2,529,536	\$1,353,199	\$7,653,851	\$24,274,576
Total ADM:	3,469.668	Per ADM Amounts:	\$3,456	\$215	\$729	\$390	\$2,206	\$6,996
Sonoita Elementary I	District	120425000	\$1,343,014	\$88,351	\$196,450	\$43,346	\$488,306	\$2,159,467
Total ADM:	120.490	Per ADM Amounts:	\$11,146	\$733	\$1,630	\$360	\$4,053	\$17,922
Santa Cruz Totals			\$37,230,951	\$2,809,127	\$12,329,027	\$5,571,917	\$22,842,313	\$80,783,335
Total ADM:	9,851.583	Per ADM Amounts:	\$3,779	\$285	\$1,251	\$566	\$2,319	\$8,200

Current Expen	nditures for Districts		Classroom Instruction	Classroom Supplies	Administration	Student Support Services	Other Support Services	Total Current Expenditures
Yavapai Coun	ty							
Ash Fork Joint Unif	fied District	130231000	\$1,659,516	\$78,564	\$605,270	\$152,287	\$712,828	\$3,208,465
Total ADM:	295.270	Per ADM Amounts:	\$5,620	\$266	\$2,050	\$516	\$2,414	\$10,866
Bagdad Unified Dis	strict	130220000	\$2,162,112	\$116,742	\$699,505	\$178,289	\$1,120,328	\$4,276,976
Total ADM:	386.402	Per ADM Amounts:	\$5,595	\$302	\$1,810	\$461	\$2,899	\$11,069
Beaver Creek Elem	nentary District	130326000	\$2,034,963	\$79,966	\$349,664	\$113,019	\$732,830	\$3,310,442
Total ADM:	452.665	Per ADM Amounts:	\$4,496	\$177	\$772	\$250	\$1,619	\$7,313
Camp Verde Unifie	ed District	130228000	\$1,369,813	\$208,139	\$1,179,617	\$271,435	\$3,529,761	\$6,558,765
Total ADM:	1,437.692	Per ADM Amounts:	\$953	\$145	\$820	\$189	\$2,455	\$4,562
Canon Elementary	District	130350000	\$993,035	\$27,210	\$307,345	\$265	\$301,255	\$1,629,110
Total ADM:	274.715	Per ADM Amounts:	\$3,615	\$99	\$1,119	\$1	\$1,097	\$5,930
Chino Valley Unifie	ed District	130251000	\$8,819,231	\$283,246	\$3,274,122	\$1,033,926	\$4,313,811	\$17,724,336
Total ADM:	2,453.011	Per ADM Amounts:	\$3,595	\$115	\$1,335	\$421	\$1,759	\$7,226
Clarkdale-Jerome I	Elementary District	130403000	\$1,896,553	\$53,407	\$239,126	\$374,611	\$604,677	\$3,168,374
Total ADM:	347.948	Per ADM Amounts:	\$5,451	\$153	\$687	\$1,077	\$1,738	\$9,106
Congress Elementa	ary District	130317000	\$907,938	\$14,588	\$292,046	\$34,854	\$346,911	\$1,596,337
Total ADM:	153.670	Per ADM Amounts:	\$5,908	\$95	\$1,900	\$227	\$2,258	\$10,388
Cottonwood-Oak C	Creek Elementary District	130406000	\$8,032,263	\$392,087	\$2,031,701	\$1,040,914	\$4,546,768	\$16,043,733
Total ADM:	2,225.340	Per ADM Amounts:	\$3,609	\$176	\$913	\$468	\$2,043	\$7,210
Crown King Eleme	ntary District	130341000	\$68,777	\$2,057	\$12,481	\$725	\$18,884	\$102,924
Total ADM:	5.745	Per ADM Amounts:	\$11,972	\$358	\$2,172	\$126	\$3,287	\$17,915
Hillside Elementary	y District	130335000	\$171,906	\$19,544	\$40,551	\$3,726	\$59,721	\$295,448
Total ADM:	25.488	Per ADM Amounts:	\$6,745	\$767	\$1,591	\$146	\$2,343	\$11,592
Humboldt Unified D	District	130222000	\$25,636,684	\$736,931	\$3,335,345	\$2,823,079	\$9,495,870	\$42,027,909
Total ADM:	5,877.288	Per ADM Amounts:	\$4,362	\$125	\$567	\$480	\$1,616	\$7,151
Kirkland Elementar	ry District	130323000	\$691,468	\$16,007	\$141,575	\$43,019	\$214,147	\$1,106,216
Total ADM:	114.040	Per ADM Amounts:	\$6,063	\$140	\$1,241	\$377	\$1,878	\$9,700
Mayer Unified Scho	ool District	130243000	\$1,832,436	\$126,399	\$582,065	\$496,004	\$1,394,467	\$4,431,371
Total ADM:	437.575	Per ADM Amounts:	\$4,188	\$289	\$1,330	\$1,134	\$3,187	\$10,127
Mingus Union High	School District	130504000	\$4,395,459	\$276,876	\$1,156,616	\$862,701	\$2,187,923	\$8,879,575
Total ADM:	1,277.132	Per ADM Amounts:	\$3,442	\$217	\$906	\$675	\$1,713	\$6,953

Current Expe	enditures for Districts		Classroom Instruction	Classroom Supplies	Administration	Student Support Services	Other Support Services	Total Current Expenditures
Yavapai Cou	nty							
Mountain Institute	e Joint Technology Education	130802000	\$636,753	\$9,155	\$301,823	\$5,179	\$226,439	\$1,179,349
Total ADM:	288.658	Per ADM Amounts:	\$2,206	\$32	\$1,046	\$18	\$784	\$4,086
Prescott Unified	District	130201000	\$19,423,005	\$239,080	\$2,935,277	\$1,880,514	\$8,017,590	\$32,495,466
Total ADM:	5,405.852	Per ADM Amounts:	\$3,593	\$44	\$543	\$348	\$1,483	\$6,011
Sedona-Oak Cre	ek JUSD #9	130209000	\$5,284,544	\$276,878	\$1,207,858	\$698,714	\$3,078,449	\$10,546,443
Total ADM:	1,257.498	Per ADM Amounts:	\$4,202	\$220	\$961	\$556	\$2,448	\$8,387
Seligman Unified	I District	130240000	\$1,427,212	\$60,340	\$255,346	\$222,901	\$865,576	\$2,831,375
Total ADM:	160.162	Per ADM Amounts:	\$8,911	\$377	\$1,594	\$1,392	\$5,404	\$17,678
Skull Valley Elem	nentary District	130315000	\$348,831	\$19,179	\$58,678	\$11,234	\$132,663	\$570,585
Total ADM:	49.822	Per ADM Amounts:	\$7,002	\$385	\$1,178	\$225	\$2,663	\$11,452
Valley Academy	for Career and Technology	130801000	\$1,157,705	\$26,634	\$627,477	\$32,507	\$233,685	\$2,078,008
Total ADM:	317.702	Per ADM Amounts:	\$3,644	\$84	\$1,975	\$102	\$736	\$6,541
Walnut Grove Ele	ementary District	130307000	\$42,516	\$970	\$23,157	\$0	\$55,295	\$121,938
Total ADM:	4.320	Per ADM Amounts:	\$9,842	\$225	\$5,360	\$0	\$12,800	\$28,226
Williamson Valle	y Elementary School District	130302000	\$162,587	\$0	\$24,583	\$0	\$55,836	\$243,006
Total ADM:	40.640	Per ADM Amounts:	\$4,001	\$0	\$605	\$0	\$1,374	\$5,979
Yarnell Elementa	ary District	130352000	\$552,795	\$11,123	\$131,402	\$71,906	\$221,653	\$988,879
Total ADM:	75.198	Per ADM Amounts:	\$7,351	\$148	\$1,747	\$956	\$2,948	\$13,150
Yavapai Accomn	nodation School District	130199000	\$358,374	\$38,981	\$244,082	\$136,093	\$64,205	\$841,735
Total ADM:	74.098	Per ADM Amounts:	\$4,836	\$526	\$3,294	\$1,837	\$866	\$11,360
Yavapai Totals			\$90,066,476	\$3,114,103	\$20,056,712	\$10,487,902	\$42,531,572	\$166,256,765
Total ADM:	23,437.931	Per ADM Amounts:	\$3,843	\$133	\$856	\$447	\$1,815	\$7,093

Current Exp	enditures for Districts		Classroom Instruction	Classroom Supplies	Administration	Student Support Services	Other Support Services	Total Current Expenditures
Yuma Count	У							
Antelope Union I	High School District	140550000	\$1,505,111	\$46,220	\$315,527	\$179,722	\$984,028	\$3,030,608
Total ADM:	320.995	Per ADM Amounts:	\$4,689	\$144	\$983	\$560	\$3,066	\$9,441
Crane Elementa	ry District	140413000	\$24,426,031	\$699,308	\$4,467,596	\$2,176,763	\$11,774,219	\$43,543,917
Total ADM:	5,753.922	Per ADM Amounts:	\$4,245	\$122	\$776	\$378	\$2,046	\$7,568
Gadsden Eleme	ntary District	140432000	\$15,860,143	\$1,260,496	\$4,002,944	\$2,226,193	\$9,878,773	\$33,228,549
Total ADM:	4,704.355	Per ADM Amounts:	\$3,371	\$268	\$851	\$473	\$2,100	\$7,063
Hyder Elementa	ry District	140416000	\$846,503	\$40,260	\$176,805	\$10,982	\$499,139	\$1,573,689
Total ADM:	117.650	Per ADM Amounts:	\$7,195	\$342	\$1,503	\$93	\$4,243	\$13,376
Mohawk Valley	Elementary District	140417000	\$765,879	\$33,798	\$375,280	\$14,247	\$461,410	\$1,650,614
Total ADM:	150.272	Per ADM Amounts:	\$5,097	\$225	\$2,497	\$95	\$3,070	\$10,984
Somerton Eleme	entary District	140411000	\$8,653,034	\$484,082	\$3,797,175	\$1,260,358	\$5,993,423	\$20,188,072
Total ADM:	2,568.468	Per ADM Amounts:	\$3,369	\$188	\$1,478	\$491	\$2,333	\$7,860
Wellton Element	ary District	140424000	\$1,700,314	\$138,691	\$407,288	\$368,088	\$682,487	\$3,296,868
Total ADM:	358.448	Per ADM Amounts:	\$4,744	\$387	\$1,136	\$1,027	\$1,904	\$9,198
Yuma Elementai	ry District	140401000	\$31,152,611	\$961,096	\$6,092,606	\$4,106,510	\$18,798,426	\$61,111,249
Total ADM:	9,412.978	Per ADM Amounts:	\$3,310	\$102	\$647	\$436	\$1,997	\$6,492
Yuma Union Hig	h School District	140570000	\$34,889,395	\$1,146,349	\$6,021,944	\$6,006,281	\$22,998,504	\$71,062,473
Total ADM:	11,079.118	Per ADM Amounts:	\$3,149	\$103	\$544	\$542	\$2,076	\$6,414
Yuma Totals			\$119,799,021	\$4,810,300	\$25,657,165	\$16,349,144	\$72,070,409	\$238,686,039
Total ADM:	34,466.206	Per ADM Amounts:	\$3,476	\$140	\$744	\$474	\$2,091	\$6,925

Current Expen	ditures for Districts		Classroom Instruction	Classroom Supplies	Administration	Student Support Services	Other Support Services	Total Current Expenditures
State Totals			\$3,789,044,099	\$171,233,997	\$677,584,957	\$508,712,175	\$1,819,538,100	\$6,966,113,328
Total ADM:	947,910.928	Per ADM Amounts:	\$3,997	\$181	\$715	\$537	\$1,920	\$7,349

Current Expenditures for Charter So	Current Expenditures for Charter Schools		Classroom Supplies	Administration	Student Support Services	Other Support Services	Total Current Expenditures
Apache County							
Kin Dah Lichii Olta, Inc.	018759000	\$219,709	\$33,589	\$95,250	\$0	\$153,529	\$502,077
Total Attending ADM: 38.850	Per ADM Amounts:	\$5,655	\$865	\$2,452	\$0	\$3,952	\$12,923
Nazlini Community School, Inc.	018760000	\$126,349	\$10,802	\$42,518	\$4,111	\$47,319	\$231,099
Total Attending ADM: 21.210	Per ADM Amounts:	\$5,957	\$509	\$2,005	\$194	\$2,231	\$10,896
Apache Totals		\$346,058	\$44,391	\$137,768	\$4,111	\$200,848	\$733,176
Total Attending ADM: 60.060	Per ADM Amounts:	\$5,762	\$739	\$2,294	\$68	\$3,344	\$12,207

Current Expenditures for Charter Schools Cochise County Center for Academic Success. Inc. 028750000		Classroom Instruction	Classroom Supplies	Administration	Student Support Services	Other Support Services	Total Current Expenditures
Center for Academic Success, Inc.	028750000	\$3,916,246	\$169,172	\$807,812	\$0	\$1,491,682	\$6,384,912
Total Attending ADM: 808.345	Per ADM Amounts:	\$4,845	\$209	\$999	\$0	\$1,845	\$7,899
Cochise Community Development Corporation	028701000	\$1,023,055	\$20,691	\$248,029	\$108,208	\$856,382	\$2,256,365
Total Attending ADM: 286.362	Per ADM Amounts:	\$3,573	\$72	\$866	\$378	\$2,991	\$7,879
Omega Alpha Academy	028751000	\$1,352,735	\$11,719	\$711,904	\$201,855	\$747,757	\$3,025,970
Total Attending ADM: 437.190	Per ADM Amounts:	\$3,094	\$27	\$1,628	\$462	\$1,710	\$6,921
Sierra Summit Academy	028752000	\$69,148	\$979	\$106,143	\$0	\$41,774	\$218,044
Total Attending ADM: 34.228	Per ADM Amounts:	\$2,020	\$29	\$3,101	\$0	\$1,220	\$6,370
Cochise Totals		\$6,361,184	\$202,561	\$1,873,888	\$310,063	\$3,137,595	\$11,885,291
Total Attending ADM: 1,566.125	Per ADM Amounts:	\$4,062	\$129	\$1,197	\$198	\$2,003	\$7,589

Current Expenditures for Charter Schools	Classroom Instruction	Classroom Supplies	Administration	Student Support Services	Other Support Services	Total Current Expenditures
Coconino County						
Flagstaff Arts And Leadership Academy 038750000	\$938,285	\$37,951	\$221,726	\$86,015	\$77,826	\$1,361,803
Total Attending ADM: 180.520 Per ADM Amounts	s: \$5,198	\$210	\$1,228	\$476	\$431	\$7,544
Flagstaff Junior Academy 038752000	\$580,968	\$45,196	\$208,466	\$2,240	\$208,466	\$1,045,336
Total Attending ADM: 225.525 Per ADM Amounts	s: \$2,576	\$200	\$924	\$10	\$924	\$4,635
Haven Montessori Children's House, Inc. 038755000	\$37,594	\$9,543	\$32,741	\$0	\$21,964	\$101,842
Total Attending ADM: 8.370 Per ADM Amounts	s: \$4,492	\$1,140	\$3,912	\$0	\$2,624	\$12,168
Montessori Charter School of Flagstaff, Inc. 038705000	\$1,153,230	\$43,614	\$0	\$0	\$605,674	\$1,802,518
Total Attending ADM: 262.048 Per ADM Amounts	s: \$4,401	\$166	\$0	\$0	\$2,311	\$6,879
Mountain School, Inc. 038751000	\$1,133,458	\$51,862	\$145,261	\$0	\$443,396	\$1,773,977
Total Attending ADM: 198.898 Per ADM Amounts	s: \$5,699	\$261	\$730	\$0	\$2,229	\$8,919
Northland Preparatory Academy 038701000	\$1,409,357	\$39,582	\$418,501	\$126,775	\$626,476	\$2,620,691
Total Attending ADM: 367.042 Per ADM Amounts	s: \$3,840	\$108	\$1,140	\$345	\$1,707	\$7,140
Painted Desert Demonstration Projects, Inc. 038753000	\$258,337	\$22,445	\$123,659	\$8,352	\$297,670	\$710,463
Total Attending ADM: 86.202 Per ADM Amounts	s: \$2,997	\$260	\$1,435	\$97	\$3,453	\$8,242
PEAK School Inc., The 038702000	\$414,813	\$12,041	\$184,225	\$0	\$639,060	\$1,250,139
Total Attending ADM: 145.630 Per ADM Amounts	s: \$2,848	\$83	\$1,265	\$0	\$4,388	\$8,584
Pine Forest Education Association, Inc. 038706000	\$1,088,513	\$29,663	\$187,571	\$0	\$577,620	\$1,883,367
Total Attending ADM: 200.930 Per ADM Amounts	s: \$5,417	\$148	\$934	\$0	\$2,875	\$9,373
Visions Unlimited Academy, Inc. 038708000	\$0	\$0	\$0	\$0	\$0	\$0
Total Attending ADM: 37.065 Per ADM Amounts	s: \$0	\$0	\$0	\$0	\$0	\$0
Coconino Totals	\$7,014,555	\$291,897	\$1,522,150	\$223,382	\$3,498,152	\$12,550,136
Total Attending ADM: 1,712.230 Per ADM Amounts	s: \$4,097	\$170	\$889	\$130	\$2,043	\$7,330

Current Expenditures for Charte	r Schools	Classroom Instruction	Classroom Supplies	Administration	Student Support Services	Other Support Services	Total Current Expenditures
Gila County							
Destiny School, Inc.	048701000	\$1,155,907	\$27,068	\$511,182	\$18,904	\$746,599	\$2,459,660
Total Attending ADM: 231.752	Per ADM Amounts:	\$4,988	\$117	\$2,206	\$82	\$3,222	\$10,613
Liberty High School	048750000	\$319,179	\$6,865	\$152,564	\$3,727	\$46,824	\$529,159
Total Attending ADM: 65.715	Per ADM Amounts:	\$4,857	\$104	\$2,322	\$57	\$713	\$8,052
Shelby School The	048703000	\$278,650	\$19,077	\$40,034	\$168	\$98,286	\$436,215
Total Attending ADM: 69.015	Per ADM Amounts:	\$4,038	\$276	\$580	\$2	\$1,424	\$6,321
Gila Totals		\$1,753,736	\$53,010	\$703,780	\$22,799	\$891,709	\$3,425,034
Total Attending ADM: 366.482	Per ADM Amounts:	\$4,785	\$145	\$1,920	\$62	\$2,433	\$9,346

Current Expenditures for Charter Sch	nools	Classroom Instruction	Classroom Supplies	Administration	Student Support Services	Other Support Services	Total Current Expenditures
Graham County							
Discovery Plus Academy	058703000	\$306,076	\$7,207	\$101,097	\$10,253	\$58,794	\$483,427
Total Attending ADM: 85.245	Per ADM Amounts:	\$3,591	\$85	\$1,186	\$120	\$690	\$5,671
Gila Educational Group dba Gila Preparatory	058701000	\$430,942	\$21,809	\$135,426	\$3,534	\$152,980	\$744,691
Total Attending ADM: 99.122	Per ADM Amounts:	\$4,348	\$220	\$1,366	\$36	\$1,543	\$7,513
Triumphant Learning Center	058702000	\$222,562	\$11,468	\$144,365	\$40,716	\$129,617	\$548,728
Total Attending ADM: 91.335	Per ADM Amounts:	\$2,437	\$126	\$1,581	\$446	\$1,419	\$6,008
Graham Totals		\$959,580	\$40,484	\$380,888	\$54,503	\$341,391	\$1,776,846
Total Attending ADM: 275.702	Per ADM Amounts:	\$3,480	\$147	\$1,382	\$198	\$1,238	\$6,445

Current Expenditures for Charter S	Schools	Classroom Instruction	Classroom Supplies	Administration	Student Support Services	Other Support Services	Total Current Expenditures
E.Q. Scholars, Inc.	158701000	\$540,050	\$12,570	\$133,601	\$27,755	\$194,296	\$908,272
Total Attending ADM: 108.310	Per ADM Amounts:	\$4,986	\$116	\$1,234	\$256	\$1,794	\$8,386
La Paz Totals		\$540,050	\$12,570	\$133,601	\$27,755	\$194,296	\$908,272
Total Attending ADM: 108.310	Per ADM Amounts:	\$4,986	\$116	\$1,234	\$256	\$1,794	\$8,386

Current Expenditures for Charter Schoo	bls	Classroom Instruction	Classroom Supplies	Administration	Student Support Services	Other Support Services	Total Current Expenditures
Maricopa County		\$ 222.222	A 50.054	\$ 100 7 1 1	*7 0.004	\$ 222.242	
Academy of Arizona	078799000	\$680,202	\$56,251	\$486,711	\$73,801	\$390,918	
Total Attending ADM: 169.898	Per ADM Amounts:	\$4,004	\$331	\$2,865	\$434	\$2,301	\$9,935
Academy Of Excellence, Inc.	078604000	\$499,468	\$35,740	\$146,163	\$70,420	\$372,440	
Total Attending ADM: 132.098	Per ADM Amounts:	\$3,781	\$271	\$1,106	\$533	\$2,819	\$8,511
Academy with Community Partners Inc	078794000	\$567,966	\$13,951	\$273,026	\$54,793	\$123,590	\$1,033,326
Total Attending ADM: 147.622	Per ADM Amounts:	\$3,847	\$95	\$1,849	\$371	\$837	\$7,000
Accelerated Learning Center, Inc.	078979000	\$505,996	\$9,094	\$520,168	\$2,159	\$273,177	\$1,310,594
Total Attending ADM: 235.898	Per ADM Amounts:	\$2,145	\$39	\$2,205	\$9	\$1,158	\$5,556
Acclaim Charter School	078701000	\$1,216,361	\$48,152	\$471,750	\$289,469	\$573,501	\$2,599,233
Total Attending ADM: 372.792	Per ADM Amounts:	\$3,263	\$129	\$1,265	\$776	\$1,538	\$6,972
Advanced Education Services, Inc.	078782000	\$367,164	\$15,738	\$0	\$37,726	\$0	\$420,628
Total Attending ADM: 106.718	Per ADM Amounts:	\$3,441	\$147	\$0	\$354	\$0	\$3,941
Ahwatukee Foothills Prep, Inc.	078501000	\$853,151	\$98,724	\$642,424	\$37,129	\$1,449,626	\$3,081,054
Total Attending ADM: 304.532	Per ADM Amounts:	\$2,802	\$324	\$2,110	\$122	\$4,760	\$10,117
AIBT Non-Profit Charter High School - Phoenix	078793000	\$0	\$0	\$0	\$0	\$0	\$0
Total Attending ADM: 277.478	Per ADM Amounts:	\$0	\$0	\$0	\$0	\$0	\$0
Alhambra Education Partnerships, Inc.	078554000	\$365,491	\$85,605	\$208,022	\$99,585	\$315,785	\$1,074,488
Total Attending ADM: 0.000	Per ADM Amounts:						
All Aboard Charter School dba All Aboard Charter	078967000	\$221,579	\$27,020	\$154,855	\$5,763	\$236,989	\$646,206
Total Attending ADM: 82.728	Per ADM Amounts:	\$2,678	\$327	\$1,872	\$70	\$2,865	\$7,811
Allen-Cochran Enterprises, Inc.	078724000	\$963,855	\$10,414	\$202,857	\$76,049	\$603,057	\$1,856,232
Total Attending ADM: 267.730	Per ADM Amounts:	\$3,600	\$39	\$758	\$284	\$2,252	\$6,933
Ambassador Academy	078529000	\$188,198	\$12,524	\$35,691	\$14,587	\$69,310	\$320,310
Total Attending ADM: 0.000	Per ADM Amounts:						
American Basic Schools LLC	078989000	\$1,461,207	\$131,262	\$511,462	\$154,228	\$1,937,943	\$4,196,102
Total Attending ADM: 666.315	Per ADM Amounts:	\$2,193	\$197	\$768	\$231	\$2,908	\$6,297
American Charter Schools Foundation d.b.a.	078950000	\$744,705	\$19,781	\$401,064	\$43,158	\$600,933	\$1,809,641
Total Attending ADM: 241.335	Per ADM Amounts:	\$3,086	\$82	\$1,662	\$179	\$2,490	\$7,498
American Charter Schools Foundation d.b.a. Desert	078947000	\$1,237,771	\$62,011	\$658,630	\$63,287	\$1,070,525	\$3,092,224
Total Attending ADM: 0.000	Per ADM Amounts:						

Current Expenditures for Charter Schoo	ls	Classroom Instruction	Classroom Supplies	Administration	Student Support Services	Other Support Services	Total Current Expenditures
Maricopa County		.	•	• • • • • • • • •	• • • • • • • • • • • • • • • • • • • •		
	078948000	\$1,170,607	\$35,560		\$104,175	\$824,611	\$2,561,562
Total Attending ADM: 434.790	Per ADM Amounts:	\$2,692	\$82		\$240	\$1,897	\$5,891
American Charter Schools Foundation d.b.a. Peoria	078951000	\$1,013,082	\$18,297	\$465,187	\$192,231	\$948,797	\$2,637,594
Total Attending ADM: 397.965	Per ADM Amounts:	\$2,546	\$46	\$1,169	\$483	\$2,384	\$6,628
American Charter Schools Foundation d.b.a. South	078983000	\$1,718,482	\$60,655	\$821,578	\$166,919	\$1,471,362	\$4,238,996
Total Attending ADM: 694.205	Per ADM Amounts:	\$2,475	\$87	\$1,183	\$240	\$2,119	\$6,106
American Charter Schools Foundation d.b.a. South	078517000	\$1,090,396	\$20,139	\$568,570	\$105,475	\$835,971	\$2,620,551
Total Attending ADM: 419.198	Per ADM Amounts:	\$2,601	\$48	\$1,356	\$252	\$1,994	\$6,251
American Charter Schools Foundation d.b.a. Sun	078953000	\$1,559,419	\$30,133	\$528,641	\$267,615	\$1,155,541	\$3,541,349
Total Attending ADM: 566.060	Per ADM Amounts:	\$2,755	\$53	\$934	\$473	\$2,041	\$6,256
American Charter Schools Foundation d.b.a. West	078956000	\$1,665,668	\$47,182	\$682,344	\$83,465	\$1,411,039	\$3,889,698
Total Attending ADM: 636.992	Per ADM Amounts:	\$2,615	\$74	\$1,071	\$131	\$2,215	\$6,106
American Leadership Academy, Inc.	078725000	\$1,231,838	\$179,171	\$444,371	\$34,312	\$41,645	\$1,931,337
Total Attending ADM: 504.765	Per ADM Amounts:	\$2,440	\$355	\$880	\$68	\$83	\$3,826
Arizona Academy of Science And Technology, Inc.	078665000	\$312,080	\$6,834	\$221,045	\$13,367	\$262,219	\$815,545
Total Attending ADM: 111.185	Per ADM Amounts:	\$2,807	\$61	\$1,988	\$120	\$2,358	\$7,335
Arizona Agribusiness & Equine Center, Inc	078993000	\$975,704	\$36,501	\$427,936	\$186,677	\$495,620	\$2,122,438
Total Attending ADM: 352.208	Per ADM Amounts:	\$2,770	\$104	\$1,215	\$530	\$1,407	\$6,026
Arizona Agribusiness & Equine Center, Inc.	078707000	\$793,322	\$44,585	\$356,571	\$150,450	\$359,891	\$1,704,819
Total Attending ADM: 293.982	Per ADM Amounts:	\$2,699	\$152	\$1,213	\$512	\$1,224	\$5,799
Arizona Agribusiness & Equine Center, Inc.	078510000	\$571,163	\$27,204	\$191,324	\$84,892	\$236,988	\$1,111,571
Total Attending ADM: 156.168	Per ADM Amounts:	\$3,657	\$174	\$1,225	\$544	\$1,518	\$7,118
Arizona Call-a-Teen Youth Resources, Inc.	078723000	\$195,724	\$1,535	\$190,744	\$55,427	\$210,039	\$653,469
Total Attending ADM: 125.818	Per ADM Amounts:	\$1,556	\$12	\$1,516	\$441	\$1,669	\$5,194
Arizona Connections Academy Charter School, Inc.	078511000	\$5,792,888	\$23,466	\$1,278,287	\$17,834	\$637,051	\$7,749,526
Total Attending ADM: 1,069.525	Per ADM Amounts:	\$5,416	\$22	\$1,195	\$17	\$596	\$7,246
Arizona Montessori Charter School at Anthem	078991000	\$752,324	\$16,966	\$156,570	\$45,163	\$409,630	\$1,380,653
Total Attending ADM: 184.915	Per ADM Amounts:	\$4,068	\$92	\$847	\$244	\$2,215	\$7,466
Arizona School for Integrated Academics and	078922000	\$2,044,179	\$37,457	\$784,817	\$3,564	\$42,758	
Total Attending ADM: 396.340	Per ADM Amounts:	\$5,158	\$95	\$1,980	\$9	\$108	\$7,349

Current Expenditures for Charter Schoo	bls	Classroom Instruction	Classroom Supplies	Administration	Student Support Services	Other Support Services	Total Current Expenditures
Maricopa County Arizona School For The Arts	078722000	\$2,186,582	\$76,894	\$263,820	\$172,167	\$2,180,122	\$4,879,585
Total Attending ADM: 588.262	Per ADM Amounts:	\$2,100,302	\$10,094 \$131		\$172,107	\$3,706	\$8,295
				·	 \$0		\$599,113
Avondale Learning dba Precision Academy	078614000	\$311,597	\$4,611			\$135,195	
Total Attending ADM: 66.942	Per ADM Amounts:	\$4,655	\$69		\$0	\$2,020	\$8,950
AZ Compass Schools, Inc.	078542000	\$113,768	\$26	. ,	\$1,793	\$92,793	
Total Attending ADM: 22.925	Per ADM Amounts:	\$4,963	\$1		\$78	\$4,048	
Back-to-Basics School	078731000	\$609,143	\$27,703		\$201	\$214,201	\$1,073,101
Total Attending ADM: 85.855	Per ADM Amounts:	\$7,095	\$323		\$2	\$2,495	\$12,499
Ball Charter Schools (Dobson)	078988000	\$1,495,651	\$146,442	\$630,624	\$24,751	\$1,194,029	\$3,491,497
Total Attending ADM: 573.635	Per ADM Amounts:	\$2,607	\$255	\$1,099	\$43	\$2,082	\$6,087
Ball Charter Schools (Hearn)	078987000	\$1,750,065	\$82,718	\$468,039	\$161,057	\$472,612	\$2,934,491
Total Attending ADM: 560.388	Per ADM Amounts:	\$3,123	\$148	\$835	\$287	\$843	\$5,237
BASIS School, Inc.	078736000	\$2,138,225	\$82,352	\$1,020,005	\$0	\$941,154	\$4,181,736
Total Attending ADM: 592.620	Per ADM Amounts:	\$3,608	\$139	\$1,721	\$0	\$1,588	\$7,056
Bell Canyon Charter School, Inc	078972000	\$251,265	\$88,642	\$396,010	\$69,083	\$91,203	\$896,203
Total Attending ADM: 275.728	Per ADM Amounts:	\$911	\$321	\$1,436	\$251	\$331	\$3,250
Benchmark School, Inc.	078766000	\$1,568,554	\$74,502	\$259,453	\$60,115	\$573,298	\$2,535,922
Total Attending ADM: 386.890	Per ADM Amounts:	\$4,054	\$193	\$671	\$155	\$1,482	\$6,555
Benjamin Franklin Charter School	078754000	\$4,651,035	\$198,665	\$2,361,047	\$314,044	\$3,419,780	\$10,944,571
Total Attending ADM: 2,030.900	Per ADM Amounts:	\$2,290	\$98	\$1,163	\$155	\$1,684	\$5,389
Blueprint Education	078745000	\$481,899	\$49,192	\$355,826	\$70,106	\$227,927	\$1,184,950
Total Attending ADM: 266.302	Per ADM Amounts:	\$1,810	\$185	\$1,336	\$263	\$856	\$4,450
Boys & Girls Clubs of the East Valley dba Mesa Arts	078613000	\$1,007,124	\$54,432	\$178,365	\$58,508	\$339,115	\$1,637,544
Total Attending ADM: 212.985	Per ADM Amounts:	\$4,729	\$256	\$837	\$275	\$1,592	\$7,689
Bradley Academy of Excellence, Inc.	078746000	\$280,987	\$4,341	\$226,061	\$2,960	\$278,962	\$793,311
Total Attending ADM: 134.132	Per ADM Amounts:	\$2,095	\$32	\$1,685	\$22	\$2,080	\$5,914
Bright Beginnings School, Inc.	078762000	\$1,205,755	\$27,177	\$334,340	\$9,772	\$930,748	\$2,507,792
Total Attending ADM: 401.810	Per ADM Amounts:	\$3,001	\$68		\$24	\$2,316	
CAFA, Inc. dba Learning Foundation and Performing	078565000	\$422,213	\$18,609	\$85,296	\$5,627	\$376,834	
Total Attending ADM: 115.918	Per ADM Amounts:	\$3,642	\$161		\$49	\$3,251	\$7,838

	Current Expenditures for Charter Schools		Classroom Supplies	Administration	Student Support Services	Other Support Services	Total Current Expenditures
Maricopa County							
CAFA, Inc. dba Learning Foundation and Performing	078564000	\$823,271	\$41,317	\$113,940	\$134,857	\$668,274	\$1,781,659
Total Attending ADM: 235.130	Per ADM Amounts:	\$3,501	\$176	\$485	\$574	\$2,842	\$7,577
CAFA, Inc. dba Learning Foundation Performing	098749000	\$569,551	\$35,897	\$95,067	\$105,564	\$435,460	\$1,241,539
Total Attending ADM: 152.172	Per ADM Amounts:	\$3,743	\$236	\$625	\$694	\$2,862	\$8,159
Cambridge Academy East, Inc	078768000	\$1,177,184	\$110,586	\$438,477	\$186,368	\$768,349	\$2,680,964
Total Attending ADM: 272.585	Per ADM Amounts:	\$4,319	\$406	\$1,609	\$684	\$2,819	\$9,835
Camelback Education, Inc	078959000	\$1,320,715	\$60,089	\$161,347	\$202,334	\$812,676	\$2,557,161
Total Attending ADM: 365.358	Per ADM Amounts:	\$3,615	\$164	\$442	\$554	\$2,224	\$6,999
Candeo Schools, Inc.	078534000	\$0	\$0	\$0	\$0	\$0	\$0
Total Attending ADM: 362.822	Per ADM Amounts:	\$0	\$0	\$0	\$0	\$0	\$0
Carden Traditional School of Glendale, Inc.	078902000	\$647,150	\$18,705	\$569,332	\$0	\$267,826	\$1,503,013
Total Attending ADM: 127.988	Per ADM Amounts:	\$5,056	\$146	\$4,448	\$0	\$2,093	\$11,743
Carden Traditional School of Surprise, Inc.	078909000	\$1,379,194	\$51,430	\$970,969	\$20,439	\$525,505	\$2,947,537
Total Attending ADM: 494.562	Per ADM Amounts:	\$2,789	\$104	\$1,963	\$41	\$1,063	\$5,960
Career Success High School - Mesa	078748000	\$382,534	\$11,823	\$178,034	\$17,367	\$223,360	\$813,118
Total Attending ADM: 78.272	Per ADM Amounts:	\$4,887	\$151	\$2,275	\$222	\$2,854	\$10,388
Career Success Schools	078524000	\$2,443,754	\$86,290	\$1,419,700	\$334,109	\$1,181,955	\$5,465,808
Total Attending ADM: 886.400	Per ADM Amounts:	\$2,757	\$97	\$1,602	\$377	\$1,333	\$6,166
Challenge Foundation Academies of Arizona, Inc.	078550000	\$122,722	\$7,823	\$140,712	\$3,228	\$44,874	\$319,359
Total Attending ADM: 0.000	Per ADM Amounts:						
Challenge School, Inc.	078772000	\$1,986,610	\$76,863	\$918,885	\$97,606	\$770,070	\$3,850,034
Total Attending ADM: 550.840	Per ADM Amounts:	\$3,607	\$140	\$1,668	\$177	\$1,398	\$6,989
Challenger Basic School, Inc.	078957000	\$665,977	\$42,181	\$464,417	\$32,519	\$236,930	\$1,442,024
Total Attending ADM: 226.822	Per ADM Amounts:	\$2,936	\$186	\$2,047	\$143	\$1,045	\$6,358
Champion Schools, Inc.	078785000	\$904,659	\$116,022	\$370,636	\$138,700	\$314,462	\$1,844,479
Total Attending ADM: 276.145	Per ADM Amounts:	\$3,276	\$420	\$1,342	\$502	\$1,139	\$6,679
Chandler Preparatory Academy	078515000	\$1,787,990	\$98,898	\$444,999	\$0	\$1,073,786	\$3,405,673
Total Attending ADM: 546.590	Per ADM Amounts:	\$3,271	\$181	\$814	\$0	\$1,965	\$6,231
Choice Academies, Inc.	078549000	\$755,172	\$16,176	\$248,109	\$26,088	\$154,056	\$1,199,601
Total Attending ADM: 184.210	Per ADM Amounts:	\$4,100	\$88	\$1,347	\$142	\$836	\$6,512

Current Expenditures for Charter School	ols	Classroom Instruction	Classroom Supplies	Administration	Student Support Services	Other Support Services	Total Current Expenditures
Maricopa County		* ***			<u> </u>		
Choice Education & Development Corp Sequoia	078744000	\$621,258	\$8,319		\$300,048	\$337,242	\$1,638,838
Total Attending ADM: 67.562	Per ADM Amounts:	\$9,195	\$123		\$4,441	\$4,992	\$24,257
Choice Education and Development Corporation -	078916000	\$756,051	\$11,604	\$193,523	\$0	\$269,665	\$1,230,843
Total Attending ADM: 117.658	Per ADM Amounts:	\$6,426	\$99	\$1,645	\$0	\$2,292	\$10,461
Choice Education and Development Corporation -	078915000	\$2,429,363	\$40,566	\$1,296,294	\$7,003	\$1,138,732	\$4,911,958
Total Attending ADM: 646.185	Per ADM Amounts:	\$3,760	\$63	\$2,006	\$11	\$1,762	\$7,601
Choice Education and Development Corporation -	078917000	\$452,906	\$8,501	\$266,128	\$0	\$439,045	\$1,166,580
Total Attending ADM: 188.905	Per ADM Amounts:	\$2,398	\$45	\$1,409	\$0	\$2,324	\$6,175
Choice Education and Development Corporation	078971000	\$956,476	\$18,778	\$404,567	\$0	\$876,166	\$2,255,987
Total Attending ADM: 353.220	Per ADM Amounts:	\$2,708	\$53	\$1,145	\$0	\$2,481	\$6,387
Cholla Academy	078995000	\$859,122	\$46,356	\$355,289	\$16,482	\$580,913	\$1,858,162
Total Attending ADM: 253.855	Per ADM Amounts:	\$3,384	\$183	\$1,400	\$65	\$2,288	\$7,320
Concordia Charter School, Inc.	078530000	\$149,327	\$9,409	\$149,580	\$23,024	\$84,660	\$416,000
Total Attending ADM: 44.550	Per ADM Amounts:	\$3,352	\$211	\$3,358	\$517	\$1,900	\$9,338
Cornerstone Charter School, Inc	078994000	\$372,808	\$1,916	\$417,932	\$66,527	\$432,783	\$1,291,966
Total Attending ADM: 166.502	Per ADM Amounts:	\$2,239	\$12	\$2,510	\$400	\$2,599	\$7,759
Cortez Park Charter Middle School, Inc.	078975000	\$496,036	\$29,046	\$383,191	\$28,124	\$340,962	\$1,277,359
Total Attending ADM: 166.135	Per ADM Amounts:	\$2,986	\$175	\$2,307	\$169	\$2,052	\$7,689
Country Gardens Educational Services, LLC	078513000	\$1,008,649	\$80,570	\$385,932	\$91,906	\$858,048	\$2,425,105
Total Attending ADM: 355.390	Per ADM Amounts:	\$2,838	\$227	\$1,086	\$259	\$2,414	\$6,824
Crown Charter School, Inc	078921000	\$964,250	\$46,864	\$269,367	\$73,334	\$924,531	\$2,278,346
Total Attending ADM: 397.088	Per ADM Amounts:	\$2,428	\$118	\$678	\$185	\$2,328	\$5,738
Daisy Education Corporation dba Sonoran Science	078569000	\$210,864	\$4,207	\$152,533	\$6,237	\$494,757	\$868,598
Total Attending ADM: 74.150	Per ADM Amounts:	\$2,844	\$57	\$2,057	\$84	\$6,672	\$11,714
DCS Partner, Inc. dba Destiny Community School.	078704000	\$447,317	\$22,144	\$212,361	\$96,359	\$561,042	\$1,339,223
Total Attending ADM: 117.122	Per ADM Amounts:	\$3,819	\$189	\$1,813	\$823	\$4,790	\$11,434
Deer Valley Charter Schools, Inc.	078934000	\$98,452	\$2,495	\$119,978	\$28,506	\$60,994	\$310,425
Total Attending ADM: 62.002	Per ADM Amounts:	\$1,588	\$40	\$1,935	\$460	\$984	\$5,007
East Mesa Charter Elementary School, Inc.	078509000	\$1,245,212	\$105,202	\$1,064,420	\$52,206	\$795,398	\$3,262,438
Total Attending ADM: 514.668	Per ADM Amounts:	\$2,419	\$204	\$2,068	\$101	\$1,545	\$6,339

Current Expenditures for Charter Sch	ools	Classroom Instruction	Classroom Supplies	Administration	Student Support Services	Other Support Services	Total Current Expenditures
Maricopa County East Valley Academy	078683000	\$0	\$0	\$0	\$0	\$0	\$0
Total Attending ADM: 18.642	Per ADM Amounts:	\$0 \$0	\$0 \$0		\$0 \$0	\$0 \$0	
E-cademie, A Charter School		\$462,800	\$35,073		\$74,038	\$850,831	· · ·
Total Attending ADM: 158.442	078990000 Per ADM Amounts:	\$2,921	\$35,075 \$221	\$2,056	\$467	\$5,370	
Edkey, Inc Pathfinder Academy		\$2,921	\$5,859		\$407	\$64,489	. ,
	078742000 Per ADM Amounts:	\$272,430	ە5,659 \$74		\$0 \$0	۵ 04,489 \$819	. ,
Total Attending ADM: 78.780					\$0 \$0		
Edkey, Inc Redwood Academy	078740000	\$205,669	\$9,624		• -	\$278,259	
Total Attending ADM: 60.345	Per ADM Amounts:	\$3,408	\$159		\$0	\$4,611	
Educational Enterprises, Inc.	078541000	\$865,771	\$60,252		\$495,567	\$614,198	
Total Attending ADM: 239.200	Per ADM Amounts:	\$3,619	\$252		\$2,072	\$2,568	. ,
Educational Options Foundation	078558000	\$190,553	\$4,955	\$187,448	\$6,264	\$316,255	\$705,475
Total Attending ADM: 0.000	Per ADM Amounts:						
EduPreneurship, Inc.	078717000	\$266,974	\$18,593	. ,	\$50,836	\$82,805	
Total Attending ADM: 69.455	Per ADM Amounts:	\$3,844	\$268		\$732	\$1,192	
Edu-Prize, Inc.	078634000	\$3,917,167	\$201,172	\$656,624	\$771,762	\$1,962,823	\$7,509,548
Total Attending ADM: 1,091.625	Per ADM Amounts:	\$3,588	\$184	\$602	\$707	\$1,798	\$6,879
E-Institute Charter Schools, Inc.	078911000	\$564,573	\$2,481	\$1,155,750	\$44,571	\$561,719	\$2,329,094
Total Attending ADM: 483.118	Per ADM Amounts:	\$1,169	\$5	\$2,392	\$92	\$1,163	\$4,821
El Dorado Public Charter High School	078718000	\$640,429	\$24,122	\$281,887	\$128,859	\$182,319	\$1,257,616
Total Attending ADM: 237.868	Per ADM Amounts:	\$2,692	\$101	\$1,185	\$542	\$766	\$5,287
Employ-Ability Unlimited, Inc.	078664000	\$831,196	\$23,515	\$320,458	\$134,801	\$768,005	\$2,077,975
Total Attending ADM: 277.258	Per ADM Amounts:	\$2,998	\$85	\$1,156	\$486	\$2,770	\$7,495
Esperanza Community Collegial Academy	078505000	\$117,659	\$1,295	\$136,309	\$1,136	\$158,663	\$415,062
Total Attending ADM: 47.230	Per ADM Amounts:	\$2,491	\$27	\$2,886	\$24	\$3,359	\$8,788
Espiritu Community Development Corp.	078711000	\$1,373,614	\$208,524	\$439,700	\$105,115	\$254,228	\$2,381,181
Total Attending ADM: 802.495	Per ADM Amounts:	\$1,712	\$260	\$548	\$131	\$317	\$2,967
Excalibur Charter School Inc	078901000	\$1,642,797	\$37,362	\$696,291	\$87,250	\$504,169	\$2,967,869
Total Attending ADM: 305.122	Per ADM Amounts:	\$5,384	\$122	\$2,282	\$286	\$1,652	\$9,727
Florence Crittenton Services of Arizona, Inc.	078608000	\$887,593	\$19,740	\$147,456	\$763,001	\$82,046	\$1,899,836
Total Attending ADM: 184.488	Per ADM Amounts:	\$4,811	\$107	\$799	\$4,136	\$445	\$10,298

Current Expenditures for Charter Scho	ols	Classroom Instruction	Classroom Supplies	Administration	Student Support Services	Other Support Services	Total Current Expenditures
Maricopa County							
Foothills Academy	078628000	\$952,575	\$37,334	\$435,053	\$43,370	\$591,028	\$2,059,360
Total Attending ADM: 307.535	Per ADM Amounts:	\$3,097	\$121	\$1,415	\$141	\$1,922	\$6,696
Fountain Hills Charter School	078755000	\$573,597	\$43,879	\$63,350	\$0	\$460,282	\$1,141,108
Total Attending ADM: 123.075	Per ADM Amounts:	\$4,661	\$357	\$515	\$0	\$3,740	\$9,272
Freedom Academy, Inc.	078528000	\$1,200,377	\$76,594	\$364,324	\$97,501	\$449,817	\$2,188,613
Total Attending ADM: 243.995	Per ADM Amounts:	\$4,920	\$314	\$1,493	\$400	\$1,844	\$8,970
Friendly House, Inc.	078611000	\$1,143,565	\$140,686	\$95,325	\$0	\$862,602	\$2,242,178
Total Attending ADM: 246.700	Per ADM Amounts:	\$4,635	\$570	\$386	\$0	\$3,497	\$9,089
GAR, LLC dba Student Choice High School	078679000	\$167,739	\$8,704	\$142,004	\$5,322	\$164,817	\$488,586
Total Attending ADM: 120.108	Per ADM Amounts:	\$1,397	\$72	\$1,182	\$44	\$1,372	\$4,068
Gem Charter School, Inc.	078774000	\$208,880	\$5,290	\$96,056	\$50	\$86,734	\$397,010
Total Attending ADM: 65.225	Per ADM Amounts:	\$3,202	\$81	\$1,473	\$1	\$1,330	\$6,087
Genesis Program, Inc.	078708000	\$506,767	\$1,750	\$331,998	\$43,052	\$313,263	\$1,196,830
Total Attending ADM: 174.668	Per ADM Amounts:	\$2,901	\$10	\$1,901	\$246	\$1,793	\$6,852
Gilbert Arts Academy Public Charter Elementary	078570000	\$486,947	\$4,066	\$155,444	\$53,944	\$230,612	\$931,013
Total Attending ADM: 138.902	Per ADM Amounts:	\$3,506	\$29	\$1,119	\$388	\$1,660	\$6,703
Glendale Preparatory Academy	078540000	\$749,215	\$101,725	\$238,611	\$0	\$341,907	\$1,431,458
Total Attending ADM: 265.110	Per ADM Amounts:	\$2,826	\$384	\$900	\$0	\$1,290	\$5,399
Global Renaissance Academy of Distinguished	078663000	\$342,198	\$2,921	\$45,287	\$4,535	\$0	\$394,941
Total Attending ADM: 52.312	Per ADM Amounts:	\$6,541	\$56	\$866	\$87	\$0	\$7,550
Happy Valley School, Inc.	078998000	\$948,934	\$88,986	\$572,912	\$348,649	\$950,150	\$2,909,631
Total Attending ADM: 638.345	Per ADM Amounts:	\$1,487	\$139	\$897	\$546	\$1,488	\$4,558
Heritage Academy, Inc.	078712000	\$2,384,329	\$124,570	\$248,947	\$52,023	\$562,101	\$3,371,970
Total Attending ADM: 503.825	Per ADM Amounts:	\$4,732	\$247	\$494	\$103	\$1,116	\$6,693
Heritage Elementary School	078985000	\$2,565,106	\$9,590	\$1,350,276	\$382,945	\$2,876,086	\$7,184,003
Total Attending ADM: 977.958	Per ADM Amounts:	\$2,623	\$10	\$1,381	\$392	\$2,941	\$7,346
Horizon Community Learning Center, Inc.	078752000	\$5,035,315	\$192,737	\$903,266	\$378,785	\$1,336,186	\$7,846,289
Total Attending ADM: 1,460.310	Per ADM Amounts:	\$3,448	\$132	\$619	\$259	\$915	\$5,373
Humanities and Sciences Academy of the United	078713000	\$1,596,239	\$25,851	\$587,130	\$0	\$94,761	\$2,303,981
Total Attending ADM: 209.712	Per ADM Amounts:	\$7,612	\$123	\$2,800	\$0	\$452	\$10,986

Current Expenditures for Charter School	ols	Classroom Instruction	Classroom Supplies	Administration	Student Support Services	Other Support Services	Total Current Expenditures
Maricopa County							
Imagine Charter Elementary at Camelback, Inc.	078519000	\$1,142,041	\$8,004	\$477,387	\$336,054	\$1,093,281	\$3,056,767
Total Attending ADM: 310.332	Per ADM Amounts:	\$3,680	\$26	\$1,538	\$1,083	\$3,523	\$9,850
Imagine Charter Elementary at Desert West, Inc.	078520000	\$1,636,022	\$47,144	\$706,897	\$249,129	\$1,246,199	\$3,885,391
Total Attending ADM: 512.190	Per ADM Amounts:	\$3,194	\$92	\$1,380	\$486	\$2,433	\$7,586
Imagine Elementary at Avondale, LLC	078535000	\$655,064	\$327,827	\$409,742	\$72,907	\$1,680,795	\$3,146,335
Total Attending ADM: 361.528	Per ADM Amounts:	\$1,812	\$907	\$1,133	\$202	\$4,649	\$8,703
Imagine Elementary at Coolidge, LLC	078536000	\$1,059,741	\$27,347	\$705,723	\$80,071	\$902,755	\$2,775,637
Total Attending ADM: 400.550	Per ADM Amounts:	\$2,646	\$68	\$1,762	\$200	\$2,254	\$6,930
Imagine Elementary at Tempe, Inc.	078523000	\$295,851	\$185,950	\$558,728	\$119,459	\$850,689	\$2,010,677
Total Attending ADM: 252.855	Per ADM Amounts:	\$1,170	\$735	\$2,210	\$472	\$3,364	\$7,952
Imagine Middle at Avondale, LLC	078553000	\$86,796	\$29,522	\$55,399	\$6,082	\$187,617	\$365,416
Total Attending ADM: 0.000	Per ADM Amounts:						
Imagine Middle at Camelback, LLC	078531000	\$252,391	\$4,643	\$162,206	\$72,902	\$247,490	\$739,632
Total Attending ADM: 129.038	Per ADM Amounts:	\$1,956	\$36	\$1,257	\$565	\$1,918	\$5,732
Imagine Middle at Coolidge, LLC	078547000	\$365,778	\$12,199	\$244,908	\$14,688	\$174,950	\$812,523
Total Attending ADM: 123.475	Per ADM Amounts:	\$2,962	\$99	\$1,983	\$119	\$1,417	\$6,580
Imagine Middle at Desert West, LLC	078532000	\$422,662	\$25,426	\$218,180	\$9,077	\$500,576	\$1,175,921
Total Attending ADM: 199.070	Per ADM Amounts:	\$2,123	\$128	\$1,096	\$46	\$2,515	\$5,907
Imagine Middle at East Mesa, Inc.	078521000	\$143,996	\$82,783	\$96,837	\$9,923	\$9,923	\$343,462
Total Attending ADM: 68.498	Per ADM Amounts:	\$2,102	\$1,209	\$1,414	\$145	\$145	\$5,014
Imagine Middle at Superstition, LLC	078552000	\$63,182	\$29,960	\$159,472	\$41,961	\$81,619	\$376,194
Total Attending ADM: 0.000	Per ADM Amounts:						
Imagine Middle at Surprise, Inc.	078522000	\$434,897	\$74,533	\$111,909	\$18,404	\$816,407	\$1,456,150
Total Attending ADM: 186.005	Per ADM Amounts:	\$2,338	\$401	\$602	\$99	\$4,389	\$7,829
Imagine Preparatory at Superstition, LLC	078537000	\$420,089	\$144,442	\$477,080	\$141,252	\$933,509	\$2,116,372
Total Attending ADM: 105.972	Per ADM Amounts:	\$3,964	\$1,363	\$4,502	\$1,333	\$8,809	\$19,971
Imagine Preparatory High School at Surprise, LLC	078538000	\$561,202	\$275,467	\$407,709	\$110,391	\$1,185,512	\$2,540,281
Total Attending ADM: 131.015	Per ADM Amounts:	\$4,283	\$2,103	\$3,112	\$843	\$9,049	\$19,389
Integrity Education Incorporated	078751000	\$255,210	\$22,459	\$127,440	\$10,915	\$178,169	\$594,193
Total Attending ADM: 65.210	Per ADM Amounts:	\$3,914	\$344	\$1,954	\$167	\$2,732	\$9,112

	Current Expenditures for Charter Schools		Classroom Supplies	Administration	Student Support Services	Other Support Services	Total Current Expenditures
Maricopa County		\$ 0.40.054	A7 0 40	\$007.407	ATO 170	\$207.400	<u> </u>
Intelli-School, Inc.	078741000	\$249,251	\$7,049		\$70,173	\$207,498	
Total Attending ADM: 146.785	Per ADM Amounts:	\$1,698	\$48		\$478	\$1,414	\$8,319
International Commerce Secondary Schools, Inc.	078710000	\$1,278,000	\$115,375		\$0	\$84,411	\$2,062,986
Total Attending ADM: 417.865	Per ADM Amounts:	\$3,058	\$276	. ,	\$0	\$202	\$4,937
James Madison Preparatory School	078795000	\$0	\$0	\$0	\$0	\$0	\$0
Total Attending ADM: 190.980	Per ADM Amounts:	\$0	\$0	\$0	\$0	\$0	\$0
James Sandoval Preparatory High School	078928000	\$656,458	\$11,451	\$228,066	\$99,795	\$303,105	\$1,298,875
Total Attending ADM: 151.192	Per ADM Amounts:	\$4,342	\$76	\$1,508	\$660	\$2,005	\$8,591
Kachina Country Day School	078753000	\$409,672	\$17,705	\$144,049	\$15,820	\$149,749	\$736,995
Total Attending ADM: 134.632	Per ADM Amounts:	\$3,043	\$132	\$1,070	\$118	\$1,112	\$5,474
Keystone Montessori Charter School, Inc.	078779000	\$1,423,751	\$77,175	\$506,823	\$0	\$929,684	\$2,937,433
Total Attending ADM: 200.628	Per ADM Amounts:	\$7,096	\$385	\$2,526	\$0	\$4,634	\$14,641
Khalsa Montessori Elementary Schools	078759000	\$546,593	\$18,701	\$237,120	\$32,198	\$101,672	\$936,284
Total Attending ADM: 146.565	Per ADM Amounts:	\$3,729	\$128	\$1,618	\$220	\$694	\$6,388
LEAD Charter Schools	078968000	\$1,860,062	\$149,625	\$557,667	\$957	\$1,679,271	\$4,247,582
Total Attending ADM: 606.765	Per ADM Amounts:	\$3,066	\$247	\$919	\$2	\$2,768	\$7,000
Legacy Education Group	078507000	\$681,010	\$13,931	\$921,206	\$133,676	\$88,627	\$1,838,450
Total Attending ADM: 156.255	Per ADM Amounts:	\$4,358	\$89	\$5,896	\$855	\$567	\$11,766
Legacy Schools	078685000	\$835,371	\$32,980	\$589,217	\$67,778	\$573,126	\$2,098,472
Total Attending ADM: 282.410	Per ADM Amounts:	\$2,958	\$117	\$2,086	\$240	\$2,029	\$7,431
Liberty Arts Academy Public Charter Elementary	078571000	\$472,923	\$3,242	\$169,657	\$65,146	\$182,736	\$893,704
Total Attending ADM: 166.438	Per ADM Amounts:	\$2,841	\$19	\$1,019	\$391	\$1,098	\$5,370
Liberty Traditional Charter School	078784000	\$0	\$0	\$0	\$0	\$0	\$0
Total Attending ADM: 380.975	Per ADM Amounts:	\$0	\$0	\$0	\$0	\$0	\$0
Life Skills Center of Arizona, Inc. dba Life Skills	078980000	\$0	\$0	\$0	\$0	\$0	\$0
Total Attending ADM: 338.300	Per ADM Amounts:	\$0	\$0	\$0	\$0	\$0	\$0
Little Lamb Community School	078997000	\$575,754	\$46,147	\$247,935	\$0	\$275,073	\$1,144,909
Total Attending ADM: 176.205	Per ADM Amounts:	\$3,268	\$262		\$0	\$1,561	\$6,498
Maricopa County Community College District dba	078647000	\$1,146,813	\$47,448		\$81,225	\$35,324	
Total Attending ADM: 239.480	Per ADM Amounts:	\$4,789	\$198		\$339	\$148	
		÷.,.00	÷.00	<i></i>	÷::00	÷.10	<i> </i>

Current Expenditures for Charter Scho	pols	Classroom Instruction	Classroom Supplies	Administration	Student Support Services	Other Support Services	Total Current Expenditures
Maricopa County							
Maricopa County Community College District on	078743000	\$282,601	\$38,505	. ,	\$22,458	\$17,230	. ,
Total Attending ADM: 77.442	Per ADM Amounts:	\$3,649	\$497	\$2,018	\$290	\$222	\$6,677
Maya Public Charter High School	078949000	\$1,209,917	\$21,239	\$610,607	\$114,116	\$690,009	\$2,645,888
Total Attending ADM: 466.645	Per ADM Amounts:	\$2,593	\$46	\$1,309	\$245	\$1,479	\$5,670
Mesa Preparatory Academy, Inc.	078527000	\$912,882	\$97,539	\$276,674	\$0	\$444,875	\$1,731,970
Total Attending ADM: 284.512	Per ADM Amounts:	\$3,209	\$343	\$972	\$0	\$1,564	\$6,088
Metropolitan Arts Institute, Inc.	078906000	\$587,647	\$114,990	\$291,826	\$18,165	\$286,620	\$1,299,248
Total Attending ADM: 247.785	Per ADM Amounts:	\$2,372	\$464	\$1,178	\$73	\$1,157	\$5,243
Midtown Primary School	078976000	\$204,964	\$22,066	\$142,875	\$140,141	\$40,529	\$550,575
Total Attending ADM: 86.238	Per ADM Amounts:	\$2,377	\$256	\$1,657	\$1,625	\$470	\$6,384
Milestones Charter School	078791000	\$0	\$0	\$0	\$0	\$0	\$0
Total Attending ADM: 263.918	Per ADM Amounts:	\$0	\$0	\$0	\$0	\$0	\$0
Mission Charter School, Inc.	078904000	\$486,141	\$85,766	\$902,761	\$11,728	\$824,780	\$2,311,176
Total Attending ADM: 520.420	Per ADM Amounts:	\$934	\$165	\$1,735	\$23	\$1,585	\$4,441
Montessori Academy, Inc.	078977000	\$0	\$0	\$0	\$0	\$0	\$0
Total Attending ADM: 90.158	Per ADM Amounts:	\$0	\$0	\$0	\$0	\$0	\$0
Montessori Day Public Schools Chartered, Inc.	078758000	\$730,796	\$46,564	\$284,772	\$8,371	\$726,499	\$1,797,002
Total Attending ADM: 219.072	Per ADM Amounts:	\$3,336	\$213	\$1,300	\$38	\$3,316	\$8,203
Montessori Education Centre Charter School	078763000	\$0	\$0	\$0	\$0	\$0	\$0
Total Attending ADM: 393.375	Per ADM Amounts:	\$0	\$0	\$0	\$0	\$0	\$0
Montessori House, Inc.	078936000	\$98,865	\$19,037	\$2,388	\$2,639	\$69,824	\$192,753
Total Attending ADM: 35.415	Per ADM Amounts:	\$2,792	\$538	\$67	\$75	\$1,972	\$5,443
Montezuma Public Charter Middle School	078982000	\$57,075	\$228	\$1,927	\$395	\$18,707	\$78,332
Total Attending ADM: 16.562	Per ADM Amounts:	\$3,446	\$14	\$116	\$24	\$1,130	\$4,730
Morrison Education Group, Inc.	078556000	\$359,135	\$7,092	\$238,086	\$3,550	\$163,444	\$771,307
Total Attending ADM: 0.000	Per ADM Amounts:						
New Destiny Leadership Charter School	078555000	\$53,866	\$14,636	\$51,615	\$17,962	\$58,836	\$196,915
Total Attending ADM: 0.000	Per ADM Amounts:						
New Horizon School for the Performing Arts	078771000	\$502,765	\$40,187	\$285,337	\$57,769	\$199,273	\$1,085,331
Total Attending ADM: 134.740	Per ADM Amounts:	\$3,731	\$298	\$2,118	\$429	\$1,479	\$8,055

Current Expenditures for Charter Schoo	bls	Classroom Instruction	Classroom Supplies	Administration	Student Support Services	Other Support Services	Total Current Expenditures
Maricopa County							
New School For The Arts	078903000	\$337,265	\$19,892	. ,	\$0	\$122,521	\$856,195
Total Attending ADM: 197.205	Per ADM Amounts:	\$1,710	\$101	. ,	\$0	\$621	\$4,342
New School for the Arts Middle School	078981000	\$72,324	\$12,373	\$56,501	\$0	\$165,520	\$306,718
Total Attending ADM: 71.560	Per ADM Amounts:	\$1,011	\$173	\$790	\$0	\$2,313	\$4,286
New World Educational Center	078760000	\$869,865	\$102,512	\$340,519	\$95,903	\$537,004	\$1,945,803
Total Attending ADM: 253.748	Per ADM Amounts:	\$3,428	\$404	\$1,342	\$378	\$2,116	\$7,668
Noah Webster Basic School	078930000	\$3,192,411	\$105,808	\$946,224	\$693,997	\$2,317,676	\$7,256,116
Total Attending ADM: 1,042.820	Per ADM Amounts:	\$3,061	\$101	\$907	\$666	\$2,223	\$6,958
North Star Charter School, Inc.	078945000	\$101,102	\$20,155	\$646,559	\$134,336	\$0	\$902,152
Total Attending ADM: 134.702	Per ADM Amounts:	\$751	\$150	\$4,800	\$997	\$0	\$6,697
Ombudsman Educational Services, LTD, a	078563000	\$883,832	\$16,132	\$576,122	\$7,285	\$373,741	\$1,857,112
Total Attending ADM: 218.940	Per ADM Amounts:	\$4,037	\$74	\$2,631	\$33	\$1,707	\$8,482
Ombudsman Educational Services, Ltd., a subsidiary	078767000	\$1,040,221	\$15,156	\$778,795	\$6,060	\$319,500	\$2,159,732
Total Attending ADM: 316.865	Per ADM Amounts:	\$3,283	\$48	\$2,458	\$19	\$1,008	\$6,816
OMEGA SCHOOLS d.b.a. Omega Academy, Inc.	078603000	\$1,149,069	\$159,535	\$1,717,991	\$534,031	\$722,067	\$4,282,693
Total Attending ADM: 434.360	Per ADM Amounts:	\$2,645	\$367	\$3,955	\$1,229	\$1,662	\$9,860
Opportunities for Youth, Inc.	078557000	\$133,912	\$1,732	\$84,516	\$517	\$496,293	\$716,970
Total Attending ADM: 0.000	Per ADM Amounts:						
P.L.C. Charter Schools	078907000	\$3,178,314	\$45,692	\$1,083,719	\$268,602	\$1,872,112	\$6,448,439
Total Attending ADM: 1,018.480	Per ADM Amounts:	\$3,121	\$45	\$1,064	\$264	\$1,838	\$6,331
Pan-American Elementary Charter	078940000	\$1,179,466	\$51,077	\$648,044	\$76,302	\$780,858	\$2,735,747
Total Attending ADM: 390.688	Per ADM Amounts:	\$3,019	\$131	\$1,659	\$195	\$1,999	\$7,002
Paragon Education Corporation	078544000	\$918,821	\$17,431	\$492,750	\$38,620	\$1,091,493	\$2,559,115
Total Attending ADM: 343.882	Per ADM Amounts:	\$2,672	\$51	\$1,433	\$112	\$3,174	\$7,442
Paragon Management, Inc.	078912000	\$4,624,149	\$195,450	\$1,278,331	\$413,644	\$1,480,895	\$7,992,469
Total Attending ADM: 1,408.298	Per ADM Amounts:	\$3,284	\$139	\$908	\$294	\$1,052	\$5,675
Paramount Education Studies Inc	078905000	\$0	\$0	\$0	\$0	\$0	\$0
Total Attending ADM: 346.518	Per ADM Amounts:	\$0	\$0	\$0	\$0	\$0	\$0
Partnership with Parents, Inc., dba Desert Heights	078621000	\$1,520,495	\$306,457	\$681,956	\$47,191	\$939,030	\$3,495,129
Total Attending ADM: 483.155	Per ADM Amounts:	\$3,147	\$634	\$1,411	\$98	\$1,944	\$7,234

Current Expenditures for Charter School	S	Classroom Instruction	Classroom Supplies	Administration	Student Support Services	Other Support Services	Total Current Expenditures
Maricopa County							
	078963000	\$467,756	\$12,197	\$1,471,203	\$130,840	\$283,244	\$2,365,240
Total Attending ADM: 171.722	Per ADM Amounts:	\$2,724	\$71	\$8,567	\$762	\$1,649	\$13,774
Pathfinder Charter School Foundation	078792000	\$1,215,339	\$177,089	\$767,460	\$130,523	\$1,198,992	\$3,489,403
Total Attending ADM: 479.380	Per ADM Amounts:	\$2,535	\$369	\$1,601	\$272	\$2,501	\$7,279
Patriot Academy, Inc.	078733000	\$351,508	\$6,428	\$72,021	\$2,478	\$210,762	\$643,197
Total Attending ADM: 105.508	Per ADM Amounts:	\$3,332	\$61	\$683	\$23	\$1,998	\$6,096
Phoenix Advantage Charter School, Inc.	078714000	\$1,843,019	\$81,381	\$682,838	\$77,455	\$990,150	\$3,674,843
Total Attending ADM: 523.475	Per ADM Amounts:	\$3,521	\$155	\$1,304	\$148	\$1,891	\$7,020
Phoenix Collegiate Academy, Inc.	078559000	\$211,108	\$9,297	\$149,176	\$11,025	\$152,303	\$532,909
Total Attending ADM: 0.000	Per ADM Amounts:						
Phoenix Education Management, LLC,	078716000	\$2,004,498	\$438,432	\$1,577,867	\$373,107	\$1,640,909	\$6,034,813
Total Attending ADM: 632.598	Per ADM Amounts:	\$3,169	\$693	\$2,494	\$590	\$2,594	\$9,540
Phoenix School of Academic Excellence The	078776000	\$154,212	\$10,152	\$224,604	\$189,683	\$229,679	\$808,330
Total Attending ADM: 100.665	Per ADM Amounts:	\$1,532	\$101	\$2,231	\$1,884	\$2,282	\$8,030
Pillar Charter School	078504000	\$165,065	\$3,141	\$96,948	\$22,117	\$5,921	\$293,192
Total Attending ADM: 23.108	Per ADM Amounts:	\$7,143	\$136	\$4,195	\$957	\$256	\$12,688
Pinnacle Education-Mesa, Inc.	078720000	\$287,299	\$5,800	\$192,046	\$47,192	\$125,759	\$658,096
Total Attending ADM: 83.052	Per ADM Amounts:	\$3,459	\$70	\$2,312	\$568	\$1,514	\$7,924
Pinnacle Education-Tempe, Inc.	078726000	\$2,720,129	\$14,137	\$852,265	\$1,083,439	\$483,371	\$5,153,341
Total Attending ADM: 1,224.828	Per ADM Amounts:	\$2,221	\$12	\$696	\$885	\$395	\$4,207
Pinnacle Education-WMCB, Inc.	078920000	\$298,671	\$4,840	\$160,328	\$57,851	\$148,335	\$670,025
Total Attending ADM: 110.648	Per ADM Amounts:	\$2,699	\$44	\$1,449	\$523	\$1,341	\$6,055
Pointe Educational Services	078925000	\$3,337,743	\$74,292	\$1,114,382	\$294,537	\$984,119	\$5,805,073
Total Attending ADM: 1,235.288	Per ADM Amounts:	\$2,702	\$60	\$902	\$238	\$797	\$4,699
Precision Academy Systems, Inc	078670000	\$1,025,966	\$11,822	\$801,144	\$347,899	\$1,068,323	\$3,255,154
Total Attending ADM: 504.155	Per ADM Amounts:	\$2,035	\$23	\$1,589	\$690	\$2,119	\$6,457
Premier Charter High School	078939000	\$680,835	\$131,003	\$308,979	\$149,997	\$783,857	\$2,054,671
Total Attending ADM: 272.445	Per ADM Amounts:	\$2,499	\$481	\$1,134	\$551	\$2,877	\$7,542
Primavera Technical Learning Center	078926000	\$13,965,303	\$0	\$2,151,953	\$1,424,562	\$124,686	\$17,666,504
Total Attending ADM: 3,874.270	Per ADM Amounts:	\$3,605	\$0	\$555	\$368	\$32	\$4,560

Current Expenditures for Charter Sch	ools	Classroom Instruction	Classroom Supplies	Administration	Student Support Services	Other Support Services	Total Current Expenditures
Maricopa County							
Research Based Education Corporation	078560000	\$150,118	\$39,262	\$70,568	\$51,737	\$195,814	\$507,499
Total Attending ADM: 0.000	Per ADM Amounts:						
Rosefield Charter Elementary School, Inc.	078508000	\$668,894	\$198,319	\$1,005,509	\$171,345	\$1,053,319	\$3,097,386
Total Attending ADM: 0.000	Per ADM Amounts:						
RSD Charter School, Inc.	078735000	\$558,481	\$22,274	\$542,305	\$58,961	\$323,984	\$1,506,005
Total Attending ADM: 198.502	Per ADM Amounts:	\$2,813	\$112	\$2,732	\$297	\$1,632	\$7,587
Sage Academy, Inc.	078688000	\$13,321	\$5,888	\$13,558	\$0	\$0	\$32,767
Total Attending ADM: 45.595	Per ADM Amounts:	\$292	\$129	\$297	\$0	\$0	\$719
Salt River Pima-Maricopa Community Schools	078656000	\$3,395,367	\$62,779	\$1,128,450	\$348,306	\$86,335	\$5,021,237
Total Attending ADM: 287.485	Per ADM Amounts:	\$11,811	\$218	\$3,925	\$1,212	\$300	\$17,466
San Tan Montessori School, Inc.	078539000	\$281,584	\$118,663	\$235,624	\$0	\$187,713	\$823,584
Total Attending ADM: 76.278	Per ADM Amounts:	\$3,692	\$1,556	\$3,089	\$0	\$2,461	\$10,797
SC Jensen Corporation, Inc. dba Intelli-School	078962000	\$140,112	\$2,610	\$298,109	\$50,323	\$126,011	\$617,165
Total Attending ADM: 45.438	Per ADM Amounts:	\$3,084	\$57	\$6,561	\$1,108	\$2,773	\$13,583
Scottsdale Horizons Charter School	078734000	\$381,482	\$72,314	\$135,451	\$20,344	\$342,955	\$952,546
Total Attending ADM: 113.220	Per ADM Amounts:	\$3,369	\$639	\$1,196	\$180	\$3,029	\$8,413
Scottsdale Preparatory Academy	078533000	\$1,193,198	\$253,354	\$293,449	\$0	\$894,674	\$2,634,675
Total Attending ADM: 380.330	Per ADM Amounts:	\$3,137	\$666	\$772	\$0	\$2,352	\$6,927
Self Development Charter School	078796000	\$0	\$0	\$0	\$0	\$0	\$0
Total Attending ADM: 271.280	Per ADM Amounts:	\$0	\$0	\$0	\$0	\$0	\$0
Sequoia Choice Schools, LLLP	078705000	\$3,283,849	\$0	\$2,212,726	\$663,778	\$0	\$6,160,353
Total Attending ADM: 873.680	Per ADM Amounts:	\$3,759	\$0	\$2,533	\$760	\$0	\$7,051
Sierra Vista Charter School, Inc.	078973000	\$902,242	\$26,543	\$71,104	\$86,194	\$0	\$1,086,083
Total Attending ADM: 388.238	Per ADM Amounts:	\$2,324	\$68	\$183	\$222	\$0	\$2,797
Skyline Gila River Schools, LLC	078566000	\$486,184	\$787	\$132,443	\$82,730	\$330,448	\$1,032,592
Total Attending ADM: 131.068	Per ADM Amounts:	\$3,709	\$6	\$1,010	\$631	\$2,521	\$7,878
Skyline Schools, Inc.	078914000	\$659,008	\$12,260	\$967,282	\$196,002	\$1,799,406	\$3,633,958
Total Attending ADM: 273.272	Per ADM Amounts:	\$2,412	\$45		\$717	\$6,585	
Sonoran Desert School	078786000	\$137,111	\$6,729	\$162,739	\$520	\$0	\$307,099
Total Attending ADM: 92.108	Per ADM Amounts:	\$1,489	\$73	\$1,767	\$6	\$0	\$3,334

Current Expenditures for Charter School	pols	Classroom Instruction	Classroom Supplies	Administration	Student Support Services	Other Support Services	Total Current Expenditures
Maricopa County							
South Pointe Public Charter Elementary School	078999000	\$1,116,117	\$14,189	\$370,587	\$44,987	\$336,450	\$1,882,330
Total Attending ADM: 335.260	Per ADM Amounts:	\$3,329	\$42	\$1,105	\$134	\$1,004	\$5,615
South Pointe Public Charter Junior High School	078765000	\$531,889	\$36,148	\$291,048	\$42,043	\$330,547	\$1,231,675
Total Attending ADM: 0.000	Per ADM Amounts:						
StarShine Academy	078992000	\$844,546	\$41,537	\$114,151	\$319,805	\$10,958	\$1,330,997
Total Attending ADM: 146.818	Per ADM Amounts:	\$5,752	\$283	\$778	\$2,178	\$75	\$9,066
Stepping Stones Academy	078781000	\$0	\$0	\$0	\$0	\$0	\$0
Total Attending ADM: 160.565	Per ADM Amounts:	\$0	\$0	\$0	\$0	\$0	\$0
Success School	078924000	\$1,606,620	\$217,862	\$373,911	\$231,245	\$523,961	\$2,953,599
Total Attending ADM: 444.132	Per ADM Amounts:	\$3,617	\$491	\$842	\$521	\$1,180	\$6,650
Summit Public Charter High School	078952000	\$845,871	\$11,735	\$481,064	\$110,503	\$569,363	\$2,018,536
Total Attending ADM: 341.475	Per ADM Amounts:	\$2,477	\$34	\$1,409	\$324	\$1,667	\$5,911
Superior School	078923000	\$409,559	\$48,292	\$223,506	\$46,230	\$266,651	\$994,238
Total Attending ADM: 90.828	Per ADM Amounts:	\$4,509	\$532	\$2,461	\$509	\$2,936	\$10,946
Teleos Preparatory Academy	078551000	\$687,937	\$141,013	\$403,962	\$0	\$603,841	\$1,836,753
Total Attending ADM: 233.665	Per ADM Amounts:	\$2,944	\$603	\$1,729	\$0	\$2,584	\$7,861
Tempe Accelerated Public Charter High School	078954000	\$691,903	\$18,674	\$357,956	\$89,199	\$593,187	\$1,750,919
Total Attending ADM: 252.795	Per ADM Amounts:	\$2,737	\$74	\$1,416	\$353	\$2,347	\$6,926
Tempe Preparatory Academy	078761000	\$0	\$0	\$0	\$0	\$0	\$0
Total Attending ADM: 330.565	Per ADM Amounts:	\$0	\$0	\$0	\$0	\$0	\$0
Tempe Preparatory Junior Academy	078545000	\$0	\$0	\$0	\$0	\$0	\$0
Total Attending ADM: 64.648	Per ADM Amounts:	\$0	\$0	\$0	\$0	\$0	\$0
Tertulia	078747000	\$0	\$0	\$0	\$0	\$0	\$0
Total Attending ADM: 190.852	Per ADM Amounts:	\$0	\$0	\$0	\$0	\$0	\$0
The Odyssey Preparatory Academy, Inc.	078561000	\$1,613,462	\$168,886	\$245,171	\$312,211	\$722,637	\$3,062,367
Total Attending ADM: 0.000	Per ADM Amounts:						
Twenty First Century Charter School, Inc. dba:	078630000	\$178,523	\$46,398	\$161,815	\$11,104	\$284,724	\$682,564
Total Attending ADM: 120.995	Per ADM Amounts:	\$1,475	\$383	\$1,337	\$92	\$2,353	\$5,641
Twenty First Century Charter Schools, Inc.	078944000	\$78,201	\$10,760	\$109,385	\$17,839	\$187,379	\$403,564
Total Attending ADM: 36.195	Per ADM Amounts:	\$2,161	\$297	\$3,022	\$493	\$5,177	\$11,150

Current Expenditures for Charter Scho	ols	Classroom Instruction	Classroom Supplies	Administration	Student Support Services	Other Support Services	Total Current Expenditures
Maricopa County							
University Public Schools, Inc.	078546000	\$3,171,219	\$128,463	\$1,440,001	\$641,295	\$1,575,630	\$6,956,608
Total Attending ADM: 876.312	Per ADM Amounts:	\$3,619	\$147	\$1,643	\$732	\$1,798	\$7,939
US Mental Math Federation Incorp	078572000	\$0	\$0	\$0	\$0	\$0	\$0
Total Attending ADM: 79.338	Per ADM Amounts:	\$0	\$0	\$0	\$0	\$0	\$0
Valley Academy, Inc.	078749000	\$2,246,247	\$62,610	\$664,491	\$90,498	\$1,017,717	\$4,081,563
Total Attending ADM: 729.345	Per ADM Amounts:	\$3,080	\$86	\$911	\$124	\$1,395	\$5,596
Valley of the Sun Waldorf Education Association,	078964000	\$650,244	\$29,141	\$213,761	\$0	\$128,669	\$1,021,815
Total Attending ADM: 202.932	Per ADM Amounts:	\$3,204	\$144	\$1,053	\$0	\$634	\$5,035
Vector School District, Inc.	078562000	\$201,865	\$636	\$39,264	\$11,434	\$59,676	\$312,875
Total Attending ADM: 0.000	Per ADM Amounts:						
Ventana Academic Charter School	078609000	\$470,450	\$52,171	\$223,391	\$45,609	\$196,248	\$987,869
Total Attending ADM: 110.522	Per ADM Amounts:	\$4,257	\$472	\$2,021	\$413	\$1,776	\$8,938
Veritas Preparatory Academy	078984000	\$1,371,605	\$100,409	\$544,544	\$110	\$410,395	\$2,427,063
Total Attending ADM: 333.208	Per ADM Amounts:	\$4,116	\$301	\$1,634	\$0	\$1,232	\$7,284
Vicki A. Romero High School	078775000	\$1,004,491	\$88,181	\$820,643	\$72,050	\$681,491	\$2,666,856
Total Attending ADM: 363.770	Per ADM Amounts:	\$2,761	\$242	\$2,256	\$198	\$1,873	\$7,331
Victory High School, Inc.	078757000	\$158,927	\$894	\$91,525	\$15,837	\$72,457	\$339,640
Total Attending ADM: 27.412	Per ADM Amounts:	\$5,798	\$33	\$3,339	\$578	\$2,643	\$12,390
Villa Montessori Charter School	078715000	\$2,643,022	\$204,869	\$1,081,814	\$174,909	\$750,581	\$4,855,195
Total Attending ADM: 453.485	Per ADM Amounts:	\$5,828	\$452	\$2,386	\$386	\$1,655	\$10,706
Vista Charter School	078960000	\$108,985	\$950	\$51,972	\$0	\$180,566	\$342,473
Total Attending ADM: 27.188	Per ADM Amounts:	\$4,009	\$35	\$1,912	\$0	\$6,641	\$12,596
Vista Grove Preparatory Academy Public Charter	078567000	\$377,710	\$12,431	\$317,529	\$54,207	\$135,612	\$897,489
Total Attending ADM: 118.012	Per ADM Amounts:	\$3,201	\$105	\$2,691	\$459	\$1,149	\$7,605
Vista Grove Preparatory Academy Public Charter	078946000	\$139,241	\$2,618	\$5,475	\$2,582	\$4,734	\$154,650
Total Attending ADM: 36.758	Per ADM Amounts:	\$3,788	\$71	\$149	\$70	\$129	\$4,207
West Gilbert Charter Elementary School, Inc.	078935000	\$959,224	\$76,657	\$1,005,266	\$265,933	\$804,169	\$3,111,249
Total Attending ADM: 388.395	Per ADM Amounts:	\$2,470	\$197	\$2,588	\$685	\$2,070	\$8,011
West Gilbert Charter Middle School, Inc.	078974000	\$263,276	\$36,731	\$196,424	\$48,129	\$101,660	\$646,220
Total Attending ADM: 104.100	Per ADM Amounts:	\$2,529	\$353	\$1,887	\$462	\$977	\$6,208

Current Expenditures for Charter Schools Maricopa County		Classroom Instruction	Classroom Supplies	Administration	Student Support Services	Other Support Services	Total Current Expenditures
West Valley Arts and Technology Academy, Inc.	078548000	\$655,037	\$15,250	\$402,342	\$38,185	\$457,634	\$1,568,448
Total Attending ADM: 259.178	Per ADM Amounts:	\$2,527	\$59	\$1,552	\$147	\$1,766	\$6,052
Westwind Children's Services	078773000	\$749,738	\$63,713	\$771,172	\$182,765	\$310,084	\$2,077,472
Total Attending ADM: 274.068	Per ADM Amounts:	\$2,736	\$232	\$2,814	\$667	\$1,131	\$7,580
Westwind Middle School Academy	078931000	\$216,038	\$14,591	\$49,411	\$44,152	\$103,225	\$427,417
Total Attending ADM: 55.095	Per ADM Amounts:	\$3,921	\$265	\$897	\$801	\$1,874	\$7,758
Youngtown Public Charter School	078933000	\$362,796	\$10,429	\$147,000	\$109,525	\$270,982	\$900,732
Total Attending ADM: 143.792	Per ADM Amounts:	\$2,523	\$73	\$1,022	\$762	\$1,885	\$6,264
Maricopa Totals		\$214,322,068	\$11,749,402	\$94,525,983	\$23,315,311	\$115,424,005	\$459,336,769
Total Attending ADM: 69,459.343	Per ADM Amounts:	\$3,086	\$169	\$1,361	\$336	\$1,662	\$6,613

Current Expenditures for Charter Scho	pols	Classroom Instruction	Classroom Supplies	Administration	Student Support Services	Other Support Services	Total Current Expenditures
Mohave County							
Academy of Building Industries, Inc.	088704000	\$301,728	\$23,855	\$138,351	\$0	\$134,173	\$598,107
Total Attending ADM: 105.008	Per ADM Amounts:	\$2,873	\$227	\$1,318	\$0	\$1,278	\$5,696
Kingman Academy Of Learning	088620000	\$2,648,948	\$109,299	\$1,755,295	\$217,817	\$1,819,321	\$6,550,680
Total Attending ADM: 1,405.945	Per ADM Amounts:	\$1,884	\$78	\$1,248	\$155	\$1,294	\$4,659
Lake Havasu Charter School, Inc.	088750000	\$330,520	\$8,851	\$69,880	\$1,414	\$0	\$410,665
Total Attending ADM: 105.285	Per ADM Amounts:	\$3,139	\$84	\$664	\$13	\$0	\$3,901
Masada Charter School, Inc.	088759000	\$1,295,060	\$70,734	\$506,718	\$37,190	\$350,028	\$2,259,730
Total Attending ADM: 449.675	Per ADM Amounts:	\$2,880	\$157	\$1,127	\$83	\$778	\$5,025
Mohave Accelerated Elementary School, Inc.	088703000	\$0	\$0	\$0	\$0	\$0	\$0
Total Attending ADM: 164.280	Per ADM Amounts:	\$0	\$0	\$0	\$0	\$0	\$0
Mohave Accelerated Learning Center	088758000	\$866,358	\$48,221	\$197,163	\$143,229	\$861,331	\$2,116,302
Total Attending ADM: 378.960	Per ADM Amounts:	\$2,286	\$127	\$520	\$378	\$2,273	\$5,584
Telesis Center for Learning, Inc.	088702000	\$1,089,930	\$83,588	\$384,652	\$99,769	\$505,975	\$2,163,914
Total Attending ADM: 306.640	Per ADM Amounts:	\$3,554	\$273	\$1,254	\$325	\$1,650	\$7,057
Young Scholars Academy Charter School Corp.	088755000	\$1,000,251	\$70,119	\$254,012	\$258,696	\$219,707	\$1,802,785
Total Attending ADM: 404.180	Per ADM Amounts:	\$2,475	\$173	\$628	\$640	\$544	\$4,460
Mohave Totals		\$7,532,795	\$414,667	\$3,306,071	\$758,115	\$3,890,535	\$15,902,183
Total Attending ADM: 3,319.973	Per ADM Amounts:	\$2,269	\$125	\$996	\$228	\$1,172	\$4,790

Current Expenditures for Charter Scho	ols	Classroom Instruction	Classroom Supplies	Administration	Student Support Services	Other Support Services	Total Current Expenditures
Navajo County							
Career Development, Inc.	098745000	\$287,523	\$83,618	\$328,415	\$256,309	\$255,359	\$1,211,224
Total Attending ADM: 119.262	Per ADM Amounts:	\$2,411	\$701	\$2,754	\$2,149	\$2,141	\$10,156
Developing Innovations in Navajo Education, Inc.	098651000	\$0	\$0	\$0	\$0	\$0	\$0
Total Attending ADM: 24.260	Per ADM Amounts:	\$0	\$0	\$0	\$0	\$0	\$0
Founding Fathers Academies, Inc	098750000	\$798,747	\$18,140	\$143,592	\$121,338	\$207,342	\$1,289,159
Total Attending ADM: 164.572	Per ADM Amounts:	\$4,853	\$110	\$873	\$737	\$1,260	\$7,833
Little Singer Community School Board Inc.	098748000	\$99,032	\$25,588	\$57,997	\$11,080	\$150,193	\$343,890
Total Attending ADM: 30.110	Per ADM Amounts:	\$3,289	\$850	\$1,926	\$368	\$4,988	\$11,421
Shonto Governing Board of Education, Inc.	098747000	\$3,032,213	\$419,095	\$1,645,523	\$3,105,924	\$597,216	\$8,799,971
Total Attending ADM: 0.000	Per ADM Amounts:						
Shonto Governing Board of Education, Inc.	098746000	\$1,009,192	\$78,227	\$238,838	\$154,409	\$138,620	\$1,619,286
Total Attending ADM: 133.225	Per ADM Amounts:	\$7,575	\$587	\$1,793	\$1,159	\$1,040	\$12,155
Successful Beginnings Charter School	098751000	\$90,381	\$4,720	\$47,772	\$44,135	\$21,700	\$208,708
Total Attending ADM: 0.000	Per ADM Amounts:						
Navajo Totals		\$5,317,088	\$629,388	\$2,462,137	\$3,693,195	\$1,370,430	\$13,472,238
Total Attending ADM: 471.429	Per ADM Amounts:	\$11,279	\$1,335	\$5,223	\$7,834	\$2,907	\$28,577

Current Expenditures for Charter Scho	ols	Classroom Instruction	Classroom Supplies	Administration	Student Support Services	Other Support Services	Total Current Expenditures
Pima County		* /	^	Aa <i>i i</i> aa	A A	.	
A Child's View School, Inc.	108731000	\$182,802	\$3,357		\$0	\$48,308	
Total Attending ADM: 54.858	Per ADM Amounts:	\$3,332	\$61	\$1,484	\$0	\$881	\$5,759
Academy Del Sol, Inc.	108734000	\$0	\$0		\$0	\$0	• -
Total Attending ADM: 51.848	Per ADM Amounts:	\$0	\$0	• -	\$0	\$0	· · ·
Academy of Math and Science, Inc.	108713000	\$1,001,717	\$36,257	\$415,207	\$166,614	\$556,913	\$2,176,708
Total Attending ADM: 280.078	Per ADM Amounts:	\$3,577	\$129	\$1,482	\$595	\$1,988	\$7,772
Academy of Tucson, Inc.	108665000	\$2,019,102	\$110,655	\$876,020	\$180,879	\$747,895	\$3,934,551
Total Attending ADM: 568.065	Per ADM Amounts:	\$3,554	\$195	\$1,542	\$318	\$1,317	\$6,926
Accelerated Elementary and Secondary Schools	108767000	\$0	\$0	\$0	\$0	\$0	\$0
Total Attending ADM: 214.655	Per ADM Amounts:	\$0	\$0	\$0	\$0	\$0	\$0
Allsport Academy	108716000	\$160,256	\$5,772	\$89,094	\$36,283	\$210,785	\$502,190
Total Attending ADM: 60.438	Per ADM Amounts:	\$2,652	\$96	\$1,474	\$600	\$3,488	\$8,309
American Charter Schools Foundation d.b.a. Alta	108794000	\$1,232,657	\$78,353	\$667,887	\$112,730	\$1,096,488	\$3,188,115
Total Attending ADM: 469.525	Per ADM Amounts:	\$2,625	\$167	\$1,422	\$240	\$2,335	\$6,790
Aprender Tucson	108785000	\$425,154	\$46,837	\$162,062	\$142,674	\$347,499	\$1,124,226
Total Attending ADM: 243.388	Per ADM Amounts:	\$1,747	\$192	\$666	\$586	\$1,428	\$4,619
Arizona Academy of Leadership, Inc.	108733000	\$719,125	\$2,613	\$528,274	\$24,831	\$582,955	\$1,857,798
Total Attending ADM: 228.738	Per ADM Amounts:	\$3,144	\$11	\$2,310	\$109	\$2,549	\$8,122
Arizona Community Development Corporation	108709000	\$4,465,076	\$29,299	\$1,415,875	\$584,993	\$3,234,700	\$9,729,943
Total Attending ADM: 1,385.785	Per ADM Amounts:	\$3,222	\$21	\$1,022	\$422	\$2,334	\$7,021
BASIS School, Inc.	108725000	\$2,041,275	\$78,124	\$1,101,927	\$0	\$628,438	\$3,849,764
Total Attending ADM: 649.495	Per ADM Amounts:	\$3,143	\$120	\$1,697	\$0	\$968	\$5,927
Blue Adobe Project	108501000	\$0	\$0	\$0	\$0	\$0	\$0
Total Attending ADM: 59.058	Per ADM Amounts:	\$0	\$0	\$0	\$0	\$0	\$0
Canyon Rose Academy, Inc.	108715000	\$1,222,212	\$220,128	\$81,071	\$536,387	\$343,467	\$2,403,265
Total Attending ADM: 349.158	Per ADM Amounts:	\$3,500	\$630	\$232	\$1,536	\$984	\$6,883
Carden of Tucson, Inc.	108777000	\$482,613	\$18,067	\$26,401	\$86,829	\$276,078	\$889,988
Total Attending ADM: 132.905	Per ADM Amounts:	\$3,631	\$136	\$199	\$653	\$2,077	\$6,696
Children's Success Academy, Inc.	108776000	\$190,732	\$2,726	\$81,613	\$19,132	\$124,033	
Total Attending ADM: 79.478	Per ADM Amounts:	\$2,400	\$34	\$1,027	\$241	\$1,561	\$5,262

Current Expenditures for Charter Schools			Classroom Supplies	Administration	Student Support Services	Other Support Services	Total Current Expenditures
Pima County		A -00-000	***	* ****	* ***	A -00.000	
Compass High School, Inc.	108788000	\$729,703	\$33,483		\$696,767	\$786,000	
Total Attending ADM: 429.212	Per ADM Amounts:	\$1,700	\$78	\$1,487	\$1,623	\$1,831	\$6,720
CPLC Community Schools dba Calli Ollin High	108727000	\$486,126	\$18,012	\$111,305	\$75,564	\$65,779	\$756,786
Total Attending ADM: 56.865	Per ADM Amounts:	\$8,549	\$317	\$1,957	\$1,329	\$1,157	\$13,308
CPLC Community Schools dba Hiaki High School	108505000	\$461,298	\$13,854	\$163,428	\$66,237	\$54,129	\$758,946
Total Attending ADM: 74.125	Per ADM Amounts:	\$6,223	\$187	\$2,205	\$894	\$730	\$10,239
CPLC Community Schools dba Toltecalli High	108793000	\$866,928	\$52,281	\$149,383	\$134,583	\$94,613	\$1,297,788
Total Attending ADM: 134.892	Per ADM Amounts:	\$6,427	\$388	\$1,107	\$998	\$701	\$9,621
Daisy Education Corporation dba Sonoran Science	108666000	\$1,389,910	\$69,562	\$1,591,797	\$20,049	\$2,224,234	\$5,295,552
Total Attending ADM: 972.808	Per ADM Amounts:	\$1,429	\$72	\$1,636	\$21	\$2,286	\$5,444
Daisy Education Corporation dba Sonoran Science	108502000	\$1,016,224	\$38,465	\$552,646	\$34,428	\$503,771	\$2,145,534
Total Attending ADM: 0.000	Per ADM Amounts:						
Desert Rose Academy,Inc.	108787000	\$1,512,315	\$362,014	\$90,706	\$162,032	\$268,833	\$2,395,900
Total Attending ADM: 348.755	Per ADM Amounts:	\$4,336	\$1,038	\$260	\$465	\$771	\$6,870
Desert Sky Community School, Inc.	108732000	\$136,961	\$2,116	\$71,885	\$779	\$52,193	\$263,934
Total Attending ADM: 43.262	Per ADM Amounts:	\$3,166	\$49	\$1,662	\$18	\$1,206	\$6,101
Desert Springs Academy	108771000	\$344,997	\$43,767	\$45,791	\$86,808	\$273,766	\$795,129
Total Attending ADM: 132.300	Per ADM Amounts:	\$2,608	\$331	\$346	\$656	\$2,069	\$6,010
Eastpointe High School, Inc.	108781000	\$447,372	\$18,848	\$174,248	\$87,804	\$618,123	\$1,346,395
Total Attending ADM: 210.445	Per ADM Amounts:	\$2,126	\$90	\$828	\$417	\$2,937	\$6,398
EDGE School Inc. The	108653000	\$616,113	\$18,400	\$209,306	\$258,431	\$552,145	\$1,654,395
Total Attending ADM: 227.002	Per ADM Amounts:	\$2,714	\$81	\$922	\$1,138	\$2,432	\$7,288
Educational Impact, Inc.	108717000	\$418,531	\$5,397	\$2,094	\$60,568	\$419,320	\$905,910
Total Attending ADM: 118.220	Per ADM Amounts:	\$3,540	\$46	\$18	\$512	\$3,547	\$7,663
El Centro for the Study of Primary and Secondary	108792000	\$0	\$0	\$0	\$0	\$0	\$0
Total Attending ADM: 102.092	Per ADM Amounts:	\$0	\$0	\$0	\$0	\$0	\$0
El Pueblo Integral - Teaching & Learning	108797000	\$196,909	\$8,573	\$157,153	\$35,961	\$105,231	\$503,827
Total Attending ADM: 73.322	Per ADM Amounts:	\$2,686	\$117	\$2,143	\$490	\$1,435	\$6,871
Global Education Foundation	108721000	\$282,242	\$60,022	\$143,030	\$19,774	\$535,638	
Total Attending ADM: 51.132	Per ADM Amounts:	\$5,520	\$1,174	\$2,797	\$387	\$10,476	

Current Expenditures for Charter Schools			Classroom Supplies	Administration	Student Support Services	Other Support Services	Total Current Expenditures
Pima County							
Great Expectations Academy	108770000	\$518,675	\$34,652		\$61,442	\$361,645	\$1,097,229
Total Attending ADM: 223.548	Per ADM Amounts:	\$2,320	\$155	•	\$275	\$1,618	\$4,908
Griffin Foundation, Inc. The	108789000	\$1,103,554	\$25,318	\$353,167	\$48,335	\$296,633	\$1,827,007
Total Attending ADM: 381.485	Per ADM Amounts:	\$2,893	\$66	\$926	\$127	\$778	\$4,789
Ha:san Educational Services	108726000	\$543,774	\$17,243	\$595,022	\$307,096	\$215,656	\$1,678,791
Total Attending ADM: 142.318	Per ADM Amounts:	\$3,821	\$121	\$4,181	\$2,158	\$1,515	\$11,796
Ha:san Educational Services	108730000	\$216,746	\$4,015	\$188,493	\$93,547	\$190,948	\$693,749
Total Attending ADM: 59.528	Per ADM Amounts:	\$3,641	\$67	\$3,166	\$1,571	\$3,208	\$11,654
Hermosa Montessori Charter School	108701000	\$638,995	\$14,692	\$253,376	\$157,291	\$702,791	\$1,767,145
Total Attending ADM: 224.112	Per ADM Amounts:	\$2,851	\$66	\$1,131	\$702	\$3,136	\$7,885
Highland Free School	108775000	\$117,867	\$17,842	\$69,484	\$0	\$38,654	\$243,847
Total Attending ADM: 54.848	Per ADM Amounts:	\$2,149	\$325	\$1,267	\$0	\$705	\$4,446
Ideabanc, Inc.	108722000	\$707,347	\$166,759	\$228,237	\$0	\$3,695,787	\$4,798,130
Total Attending ADM: 712.495	Per ADM Amounts:	\$993	\$234	\$320	\$0	\$5,187	\$6,734
Khalsa Family Services	108784000	\$814,481	\$42,080	\$273,628	\$37,418	\$671,984	\$1,839,591
Total Attending ADM: 227.650	Per ADM Amounts:	\$3,578	\$185	\$1,202	\$164	\$2,952	\$8,081
Lifelong Learning Research Institute, Inc.	108708000	\$171,570	\$19,901	\$438,412	\$8,002	\$453,661	\$1,091,546
Total Attending ADM: 140.745	Per ADM Amounts:	\$1,219	\$141	\$3,115	\$57	\$3,223	\$7,755
Luz Academy of Tucson, Inc	108702000	\$0	\$0	\$0	\$0	\$0	\$0
Total Attending ADM: 197.048	Per ADM Amounts:	\$0	\$0	\$0	\$0	\$0	\$0
Math and Science Success Academy, Inc.	108798000	\$375,141	\$13,954	\$233,987	\$43,151	\$291,398	\$957,631
Total Attending ADM: 123.110	Per ADM Amounts:	\$3,047	\$113	\$1,901	\$351	\$2,367	\$7,779
Montessori Schoolhouse of Tucson, Inc.	108703000	\$265,259	\$11,259	\$149,259	\$150	\$137,444	\$563,371
Total Attending ADM: 78.158	Per ADM Amounts:	\$3,394	\$144	\$1,910	\$2	\$1,759	\$7,208
Mountain Rose Academy, Inc.	108769000	\$1,268,419	\$126,162	\$67,951	\$432,259	\$375,150	\$2,269,941
Total Attending ADM: 332.832	Per ADM Amounts:	\$3,811	\$379	\$204	\$1,299	\$1,127	\$6,820
MultiDimensional Literacy Corp.	108774000	\$609,001	\$6,501	\$284,101	\$1,265	\$352,349	\$1,253,217
Total Attending ADM: 169.335	Per ADM Amounts:	\$3,596	\$38	\$1,678	\$7	\$2,081	\$7,401
New West School	108724000	\$146,723	\$27,861	\$142,956	\$1,173	\$88,089	\$406,802
Total Attending ADM: 38.660	Per ADM Amounts:	\$3,795	\$721	\$3,698	\$30	\$2,279	\$10,523

Current Expenditures for Charter School	ols	Classroom Instruction	Classroom Supplies	Administration	Student Support Services	Other Support Services	Total Current Expenditures
Pima County Nosotros, Inc	400707000	\$768,588	\$47,168	\$195,567	\$61,796	\$237,029	\$1,310,148
,	108707000 Per ADM Amounts:		4 47,108 \$294	. ,	\$385		
Total Attending ADM: 160.572		\$4,787			•	\$1,476	\$8,159
Old Pueblo Children's Academy	108790000	\$124,797	\$12,624		\$67,822	\$2,396	
Total Attending ADM: 45.512	Per ADM Amounts:	\$2,742	\$277		\$1,490	\$53	\$7,437
Pima County Board of Supervisors	108601000	\$525,790	\$20,310		\$198,619	\$93,722	
Total Attending ADM: 138.865	Per ADM Amounts:	\$3,786	\$146		\$1,430	\$675	\$8,319
Pima Prevention Partnership dba Pima Partnership	108799000	\$159,996	\$12,782		\$93,864	\$163,000	\$625,475
Total Attending ADM: 78.422	Per ADM Amounts:	\$2,040	\$163		\$1,197	\$2,078	
Pima Prevention Partnership dba Pima Partnership	108711000	\$350,573	\$14,676		\$172,083	\$280,793	
Total Attending ADM: 144.430	Per ADM Amounts:	\$2,427	\$102		\$1,191	\$1,944	\$7,891
Portable Practical Educational Preparation, Inc.	108744000	\$2,714,747	\$211,321	\$571,780	\$0	\$1,094,272	\$4,592,120
Total Attending ADM: 1,137.265	Per ADM Amounts:	\$2,387	\$186	\$503	\$0	\$962	\$4,038
Portable Practical Educational Preparation, Inc.	108796000	\$14,317,057	\$5,197,951	\$1,602,641	\$2,859,880	\$0	\$23,977,529
Total Attending ADM: 4,277.202	Per ADM Amounts:	\$3,347	\$1,215	\$375	\$669	\$0	\$5,606
Presidio School	108778000	\$644,268	\$45,559	\$159,896	\$275,600	\$3,071	\$1,128,394
Total Attending ADM: 296.352	Per ADM Amounts:	\$2,174	\$154	\$540	\$930	\$10	\$3,808
Satori, Inc.	108719000	\$551,322	\$15,172	\$107,574	\$67,981	\$359,818	\$1,101,867
Total Attending ADM: 167.582	Per ADM Amounts:	\$3,290	\$91	\$642	\$406	\$2,147	\$6,575
Sierra Oaks School, Inc	108710000	\$229,056	\$2,462	\$91,824	\$7,539	\$75,798	\$406,679
Total Attending ADM: 61.475	Per ADM Amounts:	\$3,726	\$40	\$1,494	\$123	\$1,233	\$6,615
Skyview Public Charter High School	108706000	\$470,388	\$17,416	\$217,768	\$89,086	\$484,848	\$1,279,506
Total Attending ADM: 156.242	Per ADM Amounts:	\$3,011	\$111	\$1,394	\$570	\$3,103	\$8,189
Sonoran Science Academy - Broadway	108503000	\$920,440	\$7,693	\$507,775	\$17,881	\$611,318	\$2,065,107
Total Attending ADM: 307.200	Per ADM Amounts:	\$2,996	\$25	\$1,653	\$58	\$1,990	\$6,722
Sonoran Science Academy - Davis Monthan	108504000	\$330,679	\$10,422	\$295,816	\$23,356	\$112,229	\$772,502
Total Attending ADM: 0.000	Per ADM Amounts:						
Southern Arizona Community Academy, Inc.	108772000	\$943,650	\$37,978	\$327,093	\$0	\$110,728	\$1,419,449
Total Attending ADM: 222.595	Per ADM Amounts:	\$4,239	\$171	\$1,469	\$0	\$497	\$6,377
Southgate Academy, Inc.	108779000	\$1,145,877	\$4,776	\$1,822,616	\$264,054	\$308,157	\$3,545,480
Total Attending ADM: 706.342	Per ADM Amounts:	\$1,622	\$7	\$2,580	\$374	\$436	\$5,019

Current Expenditures for Charter Scho	pols	Classroom Instruction	Classroom Supplies	Administration	Student Support Services	Other Support Services	Total Current Expenditures
Pima County	400700000		¢o	\$0	\$0		
TAG Elementary, Inc.	108780000	\$0	\$0	• -		\$0	• -
Total Attending ADM: 208.840	Per ADM Amounts:	\$0	\$0	\$0	\$0	\$0	\$0
TLC Charter Schools, Inc,	108786000	\$275,880	\$17,249	\$94,695	\$234,588	\$111,703	\$734,115
Total Attending ADM: 83.450	Per ADM Amounts:	\$3,306	\$207	\$1,135	\$2,811	\$1,339	\$8,797
Tucson Country Day School, Inc.	108773000	\$1,732,149	\$88,692	\$1,010,646	\$166,964	\$459,922	\$3,458,373
Total Attending ADM: 592.062	Per ADM Amounts:	\$2,926	\$150	\$1,707	\$282	\$777	\$5,841
Tucson International Academy, Inc.	108714000	\$831,507	\$62,040	\$507,539	\$137,728	\$813,233	\$2,352,047
Total Attending ADM: 323.050	Per ADM Amounts:	\$2,574	\$192	\$1,571	\$426	\$2,517	\$7,281
Tucson Preparatory School	108768000	\$350,120	\$39,834	\$121,779	\$253,772	\$135,250	\$900,755
Total Attending ADM: 153.425	Per ADM Amounts:	\$2,282	\$260	\$794	\$1,654	\$882	\$5,871
Tucson Small School Project	108720000	\$1,049,809	\$2,490	\$58,542	\$67,631	\$495,529	\$1,674,001
Total Attending ADM: 175.990	Per ADM Amounts:	\$5,965	\$14	\$333	\$384	\$2,816	\$9,512
Tucson Youth Development/ACE Charter High	108660000	\$631,020	\$89,251	\$227,804	\$160,636	\$369,737	\$1,478,448
Total Attending ADM: 176.142	Per ADM Amounts:	\$3,582	\$507	\$1,293	\$912	\$2,099	\$8,394
Vision Charter School, Inc.	108705000	\$93,542	\$1,467	\$83,581	\$8,536	\$132,537	\$319,663
Total Attending ADM: 39.165	Per ADM Amounts:	\$2,388	\$37	\$2,134	\$218	\$3,384	\$8,162
Wildcat Secondary School	108729000	\$433,026	\$32,597	\$202,295	\$31,046	\$474,585	\$1,173,549
Total Attending ADM: 95.760	Per ADM Amounts:	\$4,522	\$340	\$2,113	\$324	\$4,956	\$12,255
Pima Totals		\$60,140,183	\$7,897,151	\$22,199,080	\$10,082,728	\$29,553,198	\$129,872,340
Total Attending ADM: 20,655.716	Per ADM Amounts:	\$2,912	\$382	\$1,075	\$488	\$1,431	\$6,287

Current Expenditures for Charter Schoo	bls	Classroom Instruction	Classroom Supplies	Administration	Student Support Services	Other Support Services	Total Current Expenditures
Pinal County							
Akimel O Otham Pee Posh Charter School, Inc.	118705000	\$273,612	\$12,925	\$66,856	\$41,720	\$166,775	\$561,888
Total Attending ADM: 109.160	Per ADM Amounts:	\$2,507	\$118	\$612	\$382	\$1,528	\$5,147
Akimel O'Otham Pee Posh Charter School, Inc.	118706000	\$566,590	\$53,591	\$212,013	\$41,053	\$183,611	\$1,056,858
Total Attending ADM: 100.835	Per ADM Amounts:	\$5,619	\$531	\$2,103	\$407	\$1,821	\$10,481
American Charter Schools Foundation d.b.a.	118703000	\$504,566	\$20,630	\$315,648	\$252,162	\$327,422	\$1,420,428
Total Attending ADM: 172.650	Per ADM Amounts:	\$2,922	\$119	\$1,828	\$1,461	\$1,896	\$8,227
Eduprize Schools, LLC	078687000	\$4,699,030	\$272,333	\$379,669	\$608,098	\$2,146,096	\$8,105,226
Total Attending ADM: 1,488.952	Per ADM Amounts:	\$3,156	\$183	\$255	\$408	\$1,441	\$5,444
Ira H. Hayes Memorial Applied Learning Center, Inc.	118702000	\$340,125	\$17,708	\$421,391	\$0	\$302,521	\$1,081,745
Total Attending ADM: 82.380	Per ADM Amounts:	\$4,129	\$215	\$5,115	\$0	\$3,672	\$13,131
Legacy Traditional Charter School	078518000	\$3,142,563	\$595,058	\$2,113,906	\$76,170	\$651,041	\$6,578,738
Total Attending ADM: 643.460	Per ADM Amounts:	\$4,884	\$925	\$3,285	\$118	\$1,012	\$10,224
Pinnacle Education-Casa Grande, Inc.	118704000	\$403,758	\$5,334	\$159,120	\$70,648	\$142,736	\$781,596
Total Attending ADM: 147.032	Per ADM Amounts:	\$2,746	\$36	\$1,082	\$480	\$971	\$5,316
Vechij Himdag Alternative School, Inc.	118707000	\$175,416	\$41,132	\$179,643	\$44,536	\$186,407	\$627,134
Total Attending ADM: 53.238	Per ADM Amounts:	\$3,295	\$773	\$3,374	\$837	\$3,501	\$11,780
Pinal Totals		\$10,105,660	\$1,018,711	\$3,848,246	\$1,134,387	\$4,106,609	\$20,213,613
Total Attending ADM: 2,797.707	Per ADM Amounts:	\$3,612	\$364	\$1,376	\$405	\$1,468	\$7,225

Current Expenditures for Charter Scho	ols	Classroom Instruction	Classroom Supplies	Administration	Student Support Services	Other Support Services	Total Current Expenditures
Santa Cruz County							
Mexicayotl Academy, Inc.	128703000	\$312,163	\$27,595	\$303,959	\$102,627	\$69,534	\$815,878
Total Attending ADM: 153.860	Per ADM Amounts:	\$2,029	\$179	\$1,976	\$667	\$452	\$5,303
Patagonia Montessori Elementary School	128725000	\$156,284	\$5,729	\$60,251	\$20,263	\$46,422	\$288,949
Total Attending ADM: 27.522	Per ADM Amounts:	\$5,679	\$208	\$2,189	\$736	\$1,687	\$10,499
Pinnacle Education-Kino, Inc.	128701000	\$274,989	\$6,376	\$174,733	\$41,117	\$116,460	\$613,675
Total Attending ADM: 87.660	Per ADM Amounts:	\$3,137	\$73	\$1,993	\$469	\$1,329	\$7,001
Santa Cruz Valley Opportunities in Education, Inc.	128726000	\$288,898	\$11,525	\$12,264	\$87,103	\$151,184	\$550,974
Total Attending ADM: 63.250	Per ADM Amounts:	\$4,568	\$182	\$194	\$1,377	\$2,390	\$8,711
Santa Cruz Totals		\$1,032,334	\$51,225	\$551,207	\$251,110	\$383,600	\$2,269,476
Total Attending ADM: 332.292	Per ADM Amounts:	\$3,107	\$154	\$1,659	\$756	\$1,154	\$6,830

Current Expenditures for Charter Schoo	ols	Classroom Instruction	Classroom Supplies	Administration	Student Support Services	Other Support Services	Total Current Expenditures
Yavapai County		^	^	* • • = = • •	A A	* • • - - - - - -	
Accelerated Learning Charter School, Inc.	138763000	\$332,140	\$28,451		\$0	\$147,753	. ,
Total Attending ADM: 73.458	Per ADM Amounts:	\$4,521	\$387		\$0	\$2,011	\$8,630
Acorn Montessori Charter School	138760000	\$1,208,260	\$42,402	\$546,856	\$73,465	\$582,148	\$2,453,131
Total Attending ADM: 374.602	Per ADM Amounts:	\$3,225	\$113	\$1,460	\$196	\$1,554	\$6,549
American Heritage Academy	138754000	\$1,452,074	\$82,495	\$300,000	\$76,000	\$0	\$1,910,569
Total Attending ADM: 442.318	Per ADM Amounts:	\$3,283	\$187	\$678	\$172	\$0	\$4,319
Camp Verde Unified School District dba South	138771000	\$405	\$42,340	\$0	\$1,859	\$16,381	\$60,985
Total Attending ADM: 0.000	Per ADM Amounts:						
Center for Creative Education, Inc	138761000	\$249,866	\$3,649	\$96,880	\$25,561	\$110,444	\$486,400
Total Attending ADM: 67.050	Per ADM Amounts:	\$3,727	\$54	\$1,445	\$381	\$1,647	\$7,254
Chester Newton Charter and Montessori School	138753000	\$160,543	\$47	\$100,260	\$3,736	\$230,559	\$495,145
Total Attending ADM: 66.580	Per ADM Amounts:	\$2,411	\$1	\$1,506	\$56	\$3,463	\$7,437
Desert Star Community School, Inc.	138714000	\$390,625	\$60,847	\$59,959	\$37,380	\$237,935	\$786,746
Total Attending ADM: 104.530	Per ADM Amounts:	\$3,737	\$582	\$574	\$358	\$2,276	\$7,527
Edkey, Inc Sequoia Ranch School	138705000	\$2,957,807	\$116,348	\$1,675,932	\$0	\$2,352,062	\$7,102,149
Total Attending ADM: 988.680	Per ADM Amounts:	\$2,992	\$118	\$1,695	\$0	\$2,379	\$7,183
Franklin Phonetic Primary School, Inc.	138751000	\$1,183,223	\$144,873	\$206,019	\$0	\$604,943	\$2,139,058
Total Attending ADM: 387.912	Per ADM Amounts:	\$3,050	\$373	\$531	\$0	\$1,559	\$5,514
Kestrel Schools, Inc.	138759000	\$324,049	\$12,125	\$146,102	\$29,643	\$165,339	\$677,258
Total Attending ADM: 80.415	Per ADM Amounts:	\$4,030	\$151	\$1,817	\$369	\$2,056	\$8,422
Mary Ellen Halvorson Educational Foundation. dba:	138757000	\$866,978	\$54,923	\$148,046	\$1,590	\$64,405	\$1,135,942
Total Attending ADM: 197.285	Per ADM Amounts:	\$4,395	\$278	\$750	\$8	\$326	\$5,758
Mingus Springs Charter School	138712000	\$549,691	\$23,274	\$201,465	\$28,490	\$155,555	\$958,475
Total Attending ADM: 165.495	Per ADM Amounts:	\$3,321	\$141	\$1,217	\$172	\$940	\$5,792
Mountain Oak Charter School, Inc.	138768000	\$578,670	\$47,934	\$197,646	\$23,664	\$168,013	\$1,015,927
Total Attending ADM: 138.718	Per ADM Amounts:	\$4,172	\$346	\$1,425	\$171	\$1,211	\$7,324
New Visions Academy, Inc.	138654000	\$377,483	\$24,473	\$174,977	\$10,643	\$119,337	\$706,913
Total Attending ADM: 95.968	Per ADM Amounts:	\$3,933	\$255		\$111	\$1,244	
PACE Preparatory Academy, Inc.	138758000	\$151,532	\$44,674		\$150	\$182,869	
Total Attending ADM: 113.390	Per ADM Amounts:	\$1,336	\$394	\$536	\$1	\$1,613	\$3,880

Current Expenditures for Charter Sc	hools	Classroom Instruction	Classroom Supplies	Administration	Student Support Services	Other Support Services	Total Current Expenditures
Yavapai County							
Painted Pony Ranch Charter School	138756000	\$349,396	\$7,464	\$177,876	\$80,837	\$52,440	\$668,013
Total Attending ADM: 104.248	Per ADM Amounts:	\$3,352	\$72	\$1,706	\$775	\$503	\$6,408
Park View School, Inc.	138755000	\$654,142	\$22,994	\$157,922	\$66,306	\$277,489	\$1,178,853
Total Attending ADM: 152.062	Per ADM Amounts:	\$4,302	\$151	\$1,039	\$436	\$1,825	\$7,752
Pathways KM Charter Schools, Inc	138702000	\$186,568	\$8,498	\$93,110	\$5,480	\$110,992	\$404,648
Total Attending ADM: 55.510	Per ADM Amounts:	\$3,361	\$153	\$1,677	\$99	\$1,999	\$7,290
Prescott Valley Charter School	078516000	\$667,140	\$58,676	\$164,460	\$83,552	\$535,062	\$1,508,890
Total Attending ADM: 177.100	Per ADM Amounts:	\$3,767	\$331	\$929	\$472	\$3,021	\$8,520
Sedona Charter School, Inc.	138708000	\$589,978	\$39,243	\$14,809	\$56,769	\$391,062	\$1,091,861
Total Attending ADM: 149.885	Per ADM Amounts:	\$3,936	\$262	\$99	\$379	\$2,609	\$7,285
Skyview School, Inc.	138752000	\$457,234	\$25,667	\$176,601	\$17,249	\$101,772	\$778,523
Total Attending ADM: 44.572	Per ADM Amounts:	\$10,258	\$576	\$3,962	\$387	\$2,283	\$17,467
Sunnyside Charter and Montessori School	138767000	\$76,039	\$4,566	\$62,144	\$594	\$89,832	\$233,175
Total Attending ADM: 37.088	Per ADM Amounts:	\$2,050	\$123	\$1,676	\$16	\$2,422	\$6,287
Yavapai Totals		\$13,763,843	\$895,963	\$4,887,400	\$622,968	\$6,696,392	\$26,866,566
Total Attending ADM: 4,016.866	Per ADM Amounts:	\$3,427	\$223	\$1,217	\$155	\$1,667	\$6,688

Current Expenditures for Charter Schoo	bls	Classroom Instruction	Classroom Supplies	Administration	Student Support Services	Other Support Services	Total Current Expenditures
Yuma County							
Az-Tec High School	148757000	\$287,075	\$7,185	\$122,797	\$57,838	\$46,066	\$520,961
Total Attending ADM: 85.550	Per ADM Amounts:	\$3,356	\$84	\$1,435	\$676	\$538	\$6,090
Carpe Diem Collegiate High School	148761000	\$467,048	\$29,613	\$339,778	\$374,118	\$524,070	\$1,734,627
Total Attending ADM: 232.165	Per ADM Amounts:	\$2,012	\$128	\$1,464	\$1,611	\$2,257	\$7,472
Harvest Power Community Development Group, Inc.	148760000	\$2,773,863	\$86,812	\$1,021,473	\$383,686	\$2,375,529	\$6,641,363
Total Attending ADM: 859.872	Per ADM Amounts:	\$3,226	\$101	\$1,188	\$446	\$2,763	\$7,724
Juniper Tree Academy	148759000	\$1,554,985	\$133,428	\$300,962	\$427,766	\$390,899	\$2,808,040
Total Attending ADM: 442.628	Per ADM Amounts:	\$3,513	\$301	\$680	\$966	\$883	\$6,344
Yuma Private Industry Council, Inc.	148758000	\$448,843	\$19,902	\$131,491	\$142,469	\$136,970	\$879,675
Total Attending ADM: 119.770	Per ADM Amounts:	\$3,748	\$166	\$1,098	\$1,190	\$1,144	\$7,345
Yuma Totals		\$5,531,814	\$276,940	\$1,916,501	\$1,385,877	\$3,473,534	\$12,584,666
Total Attending ADM: 1,739.985	Per ADM Amounts:	\$3,179	\$159	\$1,101	\$796	\$1,996	\$7,233

Current Expenditures for Charter Sch	ools	Classroom Instruction	Classroom Supplies	Administration	Student Support Services	Other Support Services	Total Current Expenditures
State Totals		\$334,720,948	\$23,578,360	\$138,448,700	\$41,886,304	\$173,162,294	\$711,796,606
Total Attending ADM: 106,882.220	Per ADM Amounts:	\$3,132	\$221	\$1,295	\$392	\$1,620	\$6,660

Expenditures by Fund for Districts		Maintenance & Operation CSF & IIF Expenditures	Capital Expenditures		State & Federal Project Expenditures	Other Expenditures	Total Expenditures
Apache County							
Alpine Elementary District (010307000	\$651,603	\$157,484	\$25,060	\$213,563	\$17,112	\$1,064,822
Total ADM: 63.840 F	Per ADM Amounts:	\$10,207	\$2,467	\$393	\$3,345	\$268	\$16,680
Chinle Unified District (010224000	\$36,423,179	\$6,117,280	\$0	\$9,010,426	\$5,693,726	\$57,244,611
Total ADM: 3,670.472	Per ADM Amounts:	\$9,923	\$1,667	\$0	\$2,455	\$1,551	\$15,596
Concho Elementary District (010306000	\$2,805,189	\$160,058	\$99,013	\$257,140	\$157,645	\$3,479,045
Total ADM: 257.548 F	Per ADM Amounts:	\$10,892	\$621	\$384	\$998	\$612	\$13,508
Ganado Unified School District (010220000	\$18,418,409	\$510,850	\$0	\$2,758,750	\$1,404,405	\$23,092,414
Total ADM: 1,533.908 F	Per ADM Amounts:	\$12,008	\$333	\$0	\$1,799	\$916	\$15,055
Mcnary Elementary District (010323000	\$1,537,285	\$59,129	\$3,588	\$376,429	\$130,472	\$2,106,903
Total ADM: 172.810 F	Per ADM Amounts:	\$8,896	\$342	\$21	\$2,178	\$755	\$12,192
Red Mesa Unified District (010227000	\$15,226,906	\$1,269,439	\$1,059,412	\$3,352,246	\$1,012,887	\$21,920,890
Total ADM: 1,003.212 F	Per ADM Amounts:	\$15,178	\$1,265	\$1,056	\$3,342	\$1,010	\$21,851
Round Valley Unified District (010210000	\$9,648,116	\$151,791	\$1,289,382	\$1,183,956	\$1,279,738	\$13,552,983
Total ADM: 1,423.215 F	Per ADM Amounts:	\$6,779	\$107	\$906	\$832	\$899	\$9,523
Sanders Unified District (010218000	\$11,729,681	\$1,872,410	\$455,953	\$2,587,166	\$962,968	\$17,608,178
Total ADM: 994.380 F	Per ADM Amounts:	\$11,796	\$1,883	\$459	\$2,602	\$968	\$17,708
St Johns Unified District (010201000	\$7,139,641	\$72,532	\$24,763	\$892,407	\$635,212	\$8,764,555
Total ADM: 881.295 F	Per ADM Amounts:	\$8,101	\$82	\$28	\$1,013	\$721	\$9,945
Vernon Elementary District (010309000	\$1,710,025	\$48,811	\$0	\$138,442	\$15,238	\$1,912,516
Total ADM: 161.332	Per ADM Amounts:	\$10,599	\$303	\$0	\$858	\$94	\$11,855
Window Rock Unified District (010208000	\$36,649,416	\$23,227,502	\$802,225	\$3,639,510	\$3,935,397	\$68,254,050
Total ADM: 2,510.325	Per ADM Amounts:	\$14,599	\$9,253	\$320	\$1,450	\$1,568	\$27,189
Apache Totals		\$141,939,450	\$33,647,286	\$3,759,396	\$24,410,035	\$15,244,800	\$219,000,967
Total ADM: 12,672.337	Per ADM Amounts:	\$11,201	\$2,655	\$297	\$1,926	\$1,203	\$17,282

Expenditures by Fund for Districts		Maintenance & Operation CSF & IIF Expenditures	Capital Expenditures	Facilities Expenditures	State & Federal Project Expenditures		Total Expenditures
Cochise County							
Apache Elementary District	020342000	\$145,499			\$36,742	. ,	\$184,975
Total ADM: 7.000	Per ADM Amounts:	\$20,786	\$121	\$0	\$5,249	\$270	\$26,425
Ash Creek Elementary District	020453000	\$690,690	\$38,733	\$0	\$74,895	\$28,000	\$832,318
Total ADM: 33.565	Per ADM Amounts:	\$20,578	\$1,154	\$0	\$2,231	\$834	\$24,797
Benson Unified School District	020209000	\$6,875,580	\$342,806	\$1,059,235	\$1,111,052	\$1,166,004	\$10,554,677
Total ADM: 1,086.915	Per ADM Amounts:	\$6,326	\$315	\$975	\$1,022	\$1,073	\$9,711
Bisbee Unified District	020202000	\$6,366,890	\$100,356	\$1,302,851	\$876,633	\$455,236	\$9,101,966
Total ADM: 901.508	Per ADM Amounts:	\$7,062	\$111	\$1,445	\$972	\$505	\$10,096
Bowie Unified District	020214000	\$1,378,850	\$66,763	\$12,629	\$95,905	\$145,281	\$1,699,428
Total ADM: 85.320	Per ADM Amounts:	\$16,161	\$783	\$148	\$1,124	\$1,703	\$19,918
Cochise Co Educational Service	020199000	\$0	\$0	\$0	\$0	\$0	\$0
Total ADM: 0.000	Per ADM Amounts:						
Cochise Elementary District	020326000	\$1,201,742	\$132,332	\$5,813	\$44,326	\$33,422	\$1,417,635
Total ADM: 96.078	Per ADM Amounts:	\$12,508	\$1,377	\$61	\$461	\$348	\$14,755
Cochise Technology District	020801000	\$2,217,405	\$244,359	\$0	\$297,445	\$0	\$2,759,209
Total ADM: 553.332	Per ADM Amounts:	\$4,007	\$442	\$0	\$538	\$0	\$4,987
Double Adobe Elementary District	020345000	\$619,128	\$19,820	\$0	\$23,336	\$286	\$662,570
Total ADM: 74.005	Per ADM Amounts:	\$8,366	\$268	\$0	\$315	\$4	\$8,953
Douglas Unified District	020227000	\$20,160,590	\$830,669	\$1,169,890	\$8,261,734	\$3,408,247	\$33,831,130
Total ADM: 4,058.578	Per ADM Amounts:	\$4,967	\$205	\$288	\$2,036	\$840	\$8,336
Elfrida Elementary District	020412000	\$1,144,714	\$34,931	\$0	\$210,966	\$99,176	\$1,489,787
Total ADM: 115.038	Per ADM Amounts:	\$9,951	\$304	\$0	\$1,834	\$862	\$12,950
Fort Huachuca Accommodation District	020100000	\$9,209,734	\$452,058	\$0	\$530,164	\$312,691	\$10,504,647
Total ADM: 973.710	Per ADM Amounts:	\$9,458	\$464	\$0	\$544	\$321	\$10,788
McNeal Elementary District	020355000	\$757,328	\$16,210	\$1,208	\$71,565	\$23,820	\$870,131
Total ADM: 71.072	Per ADM Amounts:	\$10,656	\$228	\$17	\$1,007	\$335	\$12,243
Naco Elementary District	020323000	\$2,597,125	\$125,855	\$114,789	\$542,314	\$281,614	\$3,661,697
Total ADM: 383.262	Per ADM Amounts:	\$6,776	\$328	\$300	\$1,415	\$735	\$9,554

Expenditures by Fund for Districts		Maintenance & Operation CSF & IIF Expenditures		Facilities Expenditures	State & Federal Project Expenditures		Total Expenditures
Cochise County							
Palominas Elementary District	020349000	\$9,794,292	\$277,632	\$2,095	\$502,213	\$471,291	\$11,047,523
Total ADM: 1,408.788	Per ADM Amounts:	\$6,952	\$197	\$1	\$356	\$335	\$7,842
Pearce Elementary District	020422000	\$1,225,526	\$58,784	\$0	\$145,006	\$30,168	\$1,459,484
Total ADM: 89.962	Per ADM Amounts:	\$13,623	\$653	\$0	\$1,612	\$335	\$16,223
Pomerene Elementary District	020364000	\$1,021,411	\$11,561	(\$560)	\$105,906	\$38,575	\$1,176,893
Total ADM: 163.522	Per ADM Amounts:	\$6,246	\$71	(\$3)	\$648	\$236	\$7,197
Rucker Elementary District	020366000	\$1,217	\$0	\$0	\$0	\$0	\$1,217
Total ADM: 0.000	Per ADM Amounts:						
San Simon Unified District	020218000	\$1,803,818	\$29,179	\$50,441	\$114,006	\$118,729	\$2,116,173
Total ADM: 84.120	Per ADM Amounts:	\$21,443	\$347	\$600	\$1,355	\$1,411	\$25,157
Sierra Vista Unified District	020268000	\$36,831,395	\$508,248	\$3,395,577	\$4,393,352	\$3,507,390	\$48,635,962
Total ADM: 6,019.278	Per ADM Amounts:	\$6,119	\$84	\$564	\$730	\$583	\$8,080
St David Unified District	020221000	\$3,107,164	\$86,296	\$13,000	\$487,227	\$135,082	\$3,828,769
Total ADM: 440.608	Per ADM Amounts:	\$7,052	\$196	\$30	\$1,106	\$307	\$8,690
Tombstone Unified District	020201000	\$5,347,635	\$185,299	\$72,495	\$1,117,974	\$691,826	\$7,415,229
Total ADM: 869.382	Per ADM Amounts:	\$6,151	\$213	\$83	\$1,286	\$796	\$8,529
Valley Union High School District	020522000	\$1,491,739	\$90,083	\$161,400	\$150,049	\$183,686	\$2,076,957
Total ADM: 159.665	Per ADM Amounts:	\$9,343	\$564	\$1,011	\$940	\$1,150	\$13,008
Willcox Unified District	020213000	\$7,634,030	\$384,291	\$81,322	\$1,313,320	\$1,022,613	\$10,435,576
Total ADM: 1,247.652	Per ADM Amounts:	\$6,119	\$308	\$65	\$1,053	\$820	\$8,364
Cochise Totals		\$121,623,502	\$4,037,111	\$7,442,185	\$20,506,130	\$12,155,025	\$165,763,953
Total ADM: 18,922.360	Per ADM Amounts:	\$6,428	\$213	\$393	\$1,084	\$642	\$8,760

Expenditures by Fund for Districts		Maintenance & Operation CSF & IIF Expenditures	Capital Expenditures	Facilities Expenditures	State & Federal Project Expenditures	Other Expenditures	Total Expenditures
Coconino County							
Chevelon Butte School District 0.	30305000	\$447,413	\$49,340	\$0	\$1,465	\$457	\$498,675
Total ADM: 26.232 Pr	er ADM Amounts:	\$17,056	\$1,881	\$0	\$56	\$17	\$19,010
Coconino Association for Vocation Industry and 0	30801000	\$2,671,195	\$776,621	\$0	\$200	\$47,830	\$3,495,846
Total ADM: 662.812 Pe	er ADM Amounts:	\$4,030	\$1,172	\$0	\$0	\$72	\$5,274
Coconino County Regional Accommodation SD 0	30199000	\$1,840,147	\$73,272	\$0	\$184,994	\$41,171	\$2,139,584
Total ADM: 137.430 Po	er ADM Amounts:	\$13,390	\$533	\$0	\$1,346	\$300	\$15,569
Flagstaff Unified District 0	30201000	\$66,955,333	\$4,241,046	\$11,551,577	\$11,098,915	\$8,197,399	\$102,044,270
Total ADM: 10,181.958 Po	er ADM Amounts:	\$6,576	\$417	\$1,135	\$1,090	\$805	\$10,022
Fredonia-Moccasin Unified District 0	30206000	\$2,196,136	\$391,912	\$14,796	\$413,504	\$330,175	\$3,346,523
Total ADM: 286.462 Po	er ADM Amounts:	\$7,666	\$1,368	\$52	\$1,443	\$1,153	\$11,682
Grand Canyon Unified District 0	30204000	\$3,044,861	\$213,866	\$968,864	\$152,780	\$390,980	\$4,771,351
Total ADM: 268.612 Po	er ADM Amounts:	\$11,336	\$796	\$3,607	\$569	\$1,456	\$17,763
Maine Consolidated School District 0.	30310000	\$1,931,501	\$87,423	\$30,823	\$75,545	\$76,130	\$2,201,422
Total ADM: 154.248 Po	er ADM Amounts:	\$12,522	\$567	\$200	\$490	\$494	\$14,272
Page Unified District 0	30208000	\$19,847,303	\$1,769,027	\$136,998	\$5,817,496	\$2,744,341	\$30,315,165
Total ADM: 2,922.688 Po	er ADM Amounts:	\$6,791	\$605	\$47	\$1,990	\$939	\$10,372
Tuba City Unified District 0	30215000	\$16,905,722	\$2,347,024	\$1,179,526	\$3,540,027	\$4,241,214	\$28,213,513
Total ADM: 1,825.932 Po	er ADM Amounts:	\$9,259	\$1,285	\$646	\$1,939	\$2,323	\$15,452
Williams Unified District 0	30202000	\$4,613,865	\$276,819	\$17,487	\$1,129,357	\$825,758	\$6,863,286
	er ADM Amounts:	\$7,188	\$431	\$27	\$1,759	\$1,286	\$10,692
Coconino Totals		\$120,453,476	\$10,226,350	\$13,900,071	\$22,414,283	\$16,895,456	\$183,889,636
Total ADM: 17,108.296 Pe	er ADM Amounts:	\$7,041	\$598	\$812	\$1,310	\$988	\$10,749

Expenditures by Fund for Districts		Maintenance & Operation CSF & IIF Expenditures		Facilities Expenditures	State & Federal Project Expenditures	Other Expenditures	Total Expenditures
Gila County							
Gila County Regional School District	040149000	\$760,278	\$29,697	\$0	\$282,123	\$60,320	\$1,132,418
Total ADM: 114.452	Per ADM Amounts:	\$6,643	\$259	\$0	\$2,465	\$527	\$9,894
Globe Unified District	040201000	\$10,272,801	\$633,782	\$691,448	\$1,733,387	\$1,068,075	\$14,399,493
Total ADM: 1,778.725	Per ADM Amounts:	\$5,775	\$356	\$389	\$975	\$600	\$8,095
Hayden-Winkelman Unified District	040241000	\$2,728,540	\$111,849	\$734,090	\$521,407	\$371,148	\$4,467,034
Total ADM: 361.415	Per ADM Amounts:	\$7,550	\$309	\$2,031	\$1,443	\$1,027	\$12,360
Miami Unified District	040240000	\$6,901,615	\$274,884	\$5,723	\$1,177,962	\$760,420	\$9,120,604
Total ADM: 1,143.232	Per ADM Amounts:	\$6,037	\$240	\$5	\$1,030	\$665	\$7,978
Payson Unified District	040210000	\$15,651,417	\$849,607	\$2,466,438	\$3,036,280	\$1,600,008	\$23,603,750
Total ADM: 2,531.605	Per ADM Amounts:	\$6,182	\$336	\$974	\$1,199	\$632	\$9,324
Pine Strawberry Elementary District	040312000	\$2,225,498	\$140,711	\$12,274	\$409,789	\$65,262	\$2,853,534
Total ADM: 156.382	Per ADM Amounts:	\$14,231	\$900	\$78	\$2,620	\$417	\$18,247
San Carlos Unified District	040220000	\$15,893,637	\$7,921,328	\$534,782	\$2,874,272	\$1,392,104	\$28,616,123
Total ADM: 1,258.940	Per ADM Amounts:	\$12,625	\$6,292	\$425	\$2,283	\$1,106	\$22,730
Tonto Basin Elementary District	040333000	\$957,468	\$55,373	\$0	\$168,691	\$72,923	\$1,254,455
Total ADM: 96.475	Per ADM Amounts:	\$9,925	\$574	\$0	\$1,749	\$756	\$13,003
Young Elementary District	040305000	\$1,250,726	\$17,277	\$334,139	\$191,061	\$47,180	\$1,840,383
Total ADM: 60.650	Per ADM Amounts:	\$20,622	\$285	\$5,509	\$3,150	\$778	\$30,344
Gila Totals		\$56,641,980	\$10,034,508	\$4,778,894	\$10,394,972	\$5,437,440	\$87,287,795
Total ADM: 7,501.876	Per ADM Amounts:	\$7,550	\$1,338	\$637	\$1,386	\$725	\$11,635

Expenditures by Fund for Districts	Maintenance & Operation CSF & IIF Expenditures	Expenditures	Facilities Expenditures	State & Federal Project Expenditures	Other Expenditures	Total Expenditures
Graham County						
Bonita Elementary District 05031	6000 \$1,381,165	5 \$136,943	\$9,500	\$27,399	\$39,060	\$1,594,067
Total ADM: 86.802 Per AD	M Amounts: \$15,912	2 \$1,578	\$109	\$316	\$450	\$18,364
Ft Thomas Unified District 05020	7000 \$6,317,408	\$1,345,787	\$35,064	\$2,776,196	\$493,614	\$10,968,069
Total ADM: 532.885 Per AD	M Amounts: \$11,855	5 \$2,525	\$66	\$5,210	\$926	\$20,582
Gila Institute for Technology 05080	2000 \$1,321,664	\$298,712	\$0	\$276,982	\$5,390	\$1,902,748
Total ADM: 376.742 Per AD	M Amounts: \$3,508	\$793	\$0	\$735	\$14	\$5,051
Klondyke Elementary District 05030	9000 \$73,706	\$ \$792	\$0	\$0	\$0	\$74,498
Total ADM: 3.000 Per AD	M Amounts: \$24,569	\$264	\$0	\$0	\$0	\$24,833
Pima Unified District 05020	6000 \$4,306,502	\$240,412	\$130,721	\$542,713	\$506,885	\$5,727,233
Total ADM: 731.708 Per AD	M Amounts: \$5,886	\$329	\$179	\$742	\$693	\$7,827
Safford Unified District 05020	1000 \$16,318,862	2 \$450,229	\$1,031,905	\$2,573,390	\$2,451,759	\$22,826,145
Total ADM: 3,013.060 Per AD	M Amounts: \$5,416	\$ \$149	\$342	\$854	\$814	\$7,576
Solomon Elementary District 05030	5000 \$1,512,390	\$79,294	\$35,293	\$147,010	\$74,335	\$1,848,322
Total ADM: 236.170 Per AD	M Amounts: \$6,404	\$336	\$149	\$622	\$315	\$7,826
Thatcher Unified District 05020	4000 \$6,690,902	\$375,332	\$742,277	\$345,833	\$1,006,961	\$9,161,305
Total ADM: 1,286.130 Per AD	M Amounts: \$5,202	2 \$292	\$577	\$269	\$783	\$7,123
Graham Totals	\$37,922,599	9 \$2,927,501	\$1,984,760	\$6,689,523	\$4,578,004	\$54,102,387
Total ADM: 6,266.497 Per AD	M Amounts: \$6,052	2 \$467	\$317	\$1,068	\$731	\$8,634

Expenditures by Fund for Districts		Maintenance & Operation CSF & IIF Expenditures	•	Facilities Expenditures	State & Federal Project Expenditures	Other Expenditures	Total Expenditures
Greenlee County							
Blue Elementary District	060322000	\$88,015	\$0	\$0	\$14,612	\$500	\$103,127
Total ADM: 6.420	Per ADM Amounts:	\$13,710	\$0	\$0	\$2,276	\$78	\$16,063
Clifton Unified District	060203000	\$1,065,678	\$37,450	\$173,135	\$169,648	\$78,460	\$1,524,371
Total ADM: 109.265	Per ADM Amounts:	\$9,753	\$343	\$1,585	\$1,553	\$718	\$13,951
Duncan Unified District	060202000	\$3,409,255	\$137,870	\$911,567	\$329,133	\$315,171	\$5,102,996
Total ADM: 420.408	Per ADM Amounts:	\$8,109	\$328	\$2,168	\$783	\$750	\$12,138
Eagle Elementary District	060345000	\$5,433	\$0	\$0	\$0	\$0	\$5,433
Total ADM: 0.000	Per ADM Amounts:						
Morenci Unified District	060218000	\$7,143,146	\$384,058	\$732,788	\$290,670	\$775,209	\$9,325,871
Total ADM: 1,075.888	Per ADM Amounts:	\$6,639	\$357	\$681	\$270	\$721	\$8,668
Greenlee Totals		\$11,711,527	\$559,378	\$1,817,490	\$804,063	\$1,169,340	\$16,061,798
Total ADM: 1,611.981	Per ADM Amounts:	\$7,265	\$347	\$1,127	\$499	\$725	\$9,964

Expenditures by Fund for Districts		Maintenance & Operation CSF & IIF Expenditures	·	Facilities Expenditures	State & Federal Project Expenditures	Other Expenditures	Total Expenditures
La Paz County							
Bicentennial Union High School District	150576000	\$1,413,340	\$80,568	\$505,505	\$353,338	\$183,437	\$2,536,188
Total ADM: 127.200	Per ADM Amounts:	\$11,111	\$633	\$3,974	\$2,778	\$1,442	\$19,939
Bouse Elementary District	150426000	\$698,099	\$33,671	\$3,065	\$70,651	\$40,946	\$846,432
Total ADM: 42.770	Per ADM Amounts:	\$16,322	\$787	\$72	\$1,652	\$957	\$19,790
Parker Unified School District	150227000	\$12,960,673	\$1,145,674	\$0	\$2,018,280	\$1,319,441	\$17,444,068
Total ADM: 1,778.640	Per ADM Amounts:	\$7,287	\$644	\$0	\$1,135	\$742	\$9,808
Quartzsite Elementary District	150404000	\$1,786,458	\$34,131	\$192,155	\$232,402	\$311,050	\$2,556,196
Total ADM: 246.390	Per ADM Amounts:	\$7,251	\$139	\$780	\$943	\$1,262	\$10,375
Salome Consolidated Elementary District	150430000	\$1,075,242	\$29,580	\$75,370	\$133,263	\$68,283	\$1,381,738
Total ADM: 97.210	Per ADM Amounts:	\$11,061	\$304	\$775	\$1,371	\$702	\$14,214
Wenden Elementary District	150419000	\$1,223,903	\$51,541	\$13,042	\$151,728	\$151,956	\$1,592,170
Total ADM: 81.725	Per ADM Amounts:	\$14,976	\$631	\$160	\$1,857	\$1,859	\$19,482
La Paz Totals		\$19,157,715	\$1,375,165	\$789,137	\$2,959,662	\$2,075,112	\$26,356,791
Total ADM: 2,373.935	Per ADM Amounts:	\$8,070	\$579	\$332	\$1,247	\$874	\$11,103

Expenditures by Fund for Districts		Maintenance & Operation CSF & IIF Expenditures	Capital Expenditures	Facilities Expenditures	State & Federal Project Expenditures	·	Total Expenditures
Maricopa County							
Agua Fria Union High School District	070516000	\$38,871,377					
Total ADM: 6,405.680	Per ADM Amounts:	\$6,068	\$166	\$951	\$380		\$8,177
Aguila Elementary District	070363000	\$1,478,544	\$52,864	\$4,131	\$621,840) \$187,927	\$2,345,306
Total ADM: 212.200	Per ADM Amounts:	\$6,968	\$249	\$19	\$2,930) \$886	\$11,052
Alhambra Elementary District	070468000	\$77,045,190	\$2,605,706	\$5,545,124	\$15,166,001	l \$11,354,412	\$111,716,433
Total ADM: 13,583.801	Per ADM Amounts:	\$5,672	\$192	\$408	\$1,116	\$836	\$8,224
Arlington Elementary District	070447000	\$2,042,211	\$37,882	\$0	\$462,498	3 \$195,781	\$2,738,372
Total ADM: 256.468	Per ADM Amounts:	\$7,963	\$148	\$0	\$1,803	3 \$763	\$10,677
Avondale Elementary District	070444000	\$34,612,408	\$1,155,194	\$7,622,166	\$3,821,940	\$3,290,826	\$50,502,534
Total ADM: 5,854.322	Per ADM Amounts:	\$5,912	\$197	\$1,302	\$653	3 \$562	\$8,627
Balsz Elementary District	070431000	\$18,086,626	\$486,739	\$2,414,910	\$4,309,659	9 \$2,074,138	\$27,372,072
Total ADM: 2,639.502	Per ADM Amounts:	\$6,852	\$184	\$915	\$1,633	3 \$786	\$10,370
Buckeye Elementary District	070433000	\$23,755,861	\$1,570,337	\$8,666,308	\$2,136,396	\$\$2,112,060	\$38,240,962
Total ADM: 4,181.152	Per ADM Amounts:	\$5,682	\$376	\$2,073	\$511	I \$505	\$9,146
Buckeye Union High School District	070501000	\$20,642,609	\$980,583	\$16,776,109	\$1,614,468	3 \$3,599,136	\$43,612,905
Total ADM: 3,462.852	Per ADM Amounts:	\$5,961	\$283	\$4,845	\$466	§ \$1,039	\$12,595
Cartwright Elementary District	070483000	\$102,898,710	\$4,044,886	\$288,528	\$18,420,235	5 \$8,515,520	\$134,167,879
Total ADM: 17,190.860	Per ADM Amounts:	\$5,986	\$235	\$17	\$1,072	2 \$495	\$7,805
Cave Creek Unified District	070293000	\$35,083,233	\$583,546	\$5,833,099	\$2,282,968	\$5,723,679	\$49,506,525
Total ADM: 5,607.010	Per ADM Amounts:	\$6,257	, \$104	\$1,040	\$407	7 \$1,021	\$8,829
Chandler Unified District	070280000	\$214,265,518	\$4,229,560	\$25,689,036	\$13,946,848	3 \$29,295,364	\$287,426,326
Total ADM: 36,440.020	Per ADM Amounts:	\$5,880	\$116	\$705	\$383	3 \$804	\$7,888
Creighton Elementary District	070414000	\$42,267,789	\$1,957,773	\$2,730,997	\$13,382,886	5 \$4,579,112	\$64,918,557
Total ADM: 6,712.452	Per ADM Amounts:	\$6,297	\$292	\$407	\$1,994	\$682	\$9,671
Deer Valley Unified District	070297000	\$197,748,049	\$9,466,290	\$36,459,300	\$18,873,329	9 \$24,910,946	\$287,457,914
Total ADM: 34,637.012	Per ADM Amounts:	\$5,709	\$273	\$1,053	\$545	5 \$719	\$8,299
Dysart Unified District	070289000	\$145,217,504	\$4,356,750	\$19,144,489	\$8,597,363	3 \$17,553,769	\$194,869,875
Total ADM: 23,153.149	Per ADM Amounts:	\$6,272	\$188	\$827	\$371	\$758	\$8,417

Expenditures by Fund for Districts		Maintenance & Operation CSF & IIF Expenditures	Capital Expenditures	Facilities Expenditures	State & Federal Project Expenditures	·	Total Expenditures
Maricopa County							
East Valley Institute of Technology	070801000	\$26,054,511	\$2,561,739	\$0	\$1,315,556	\$1,744,336	\$31,676,142
Total ADM: 7,933.232	Per ADM Amounts:	\$3,284	\$323	\$0	\$166	•	
Fountain Hills Unified District	070298000	\$13,493,325	\$1,025,904	\$4,776,461	\$789,869	\$2,146,750	\$22,232,309
Total ADM: 2,118.478	Per ADM Amounts:	\$6,369	\$484	\$2,255	\$373	8 \$1,013	\$10,494
Fowler Elementary District	070445000	\$25,747,989	\$1,034,417	\$4,236,844	\$3,068,783	\$3,824,881	\$37,912,914
Total ADM: 4,267.298	Per ADM Amounts:	\$6,034	\$242	\$993	\$719	\$896	\$8,885
Gila Bend Unified District	070224000	\$3,159,774	\$155,635	\$47,735	\$801,103	\$322,648	\$4,486,895
Total ADM: 476.325	Per ADM Amounts:	\$6,634	\$327	\$100	\$1,682	\$677	\$9,420
Gilbert Unified District	070241000	\$208,927,344	\$13,819,467	\$24,258,246	\$13,810,792	\$30,597,149	\$291,412,998
Total ADM: 36,893.860	Per ADM Amounts:	\$5,663	\$375	\$658	\$374	\$829	\$7,899
Glendale Elementary District	070440000	\$70,227,503	\$1,246,052	\$904,233	\$12,638,462	\$7,647,396	\$92,663,646
Total ADM: 12,431.020	Per ADM Amounts:	\$5,649	\$100	\$73	\$1,017	' \$615	\$7,454
Glendale Union High School District	070505000	\$94,131,515	\$1,408,412	\$14,650,624	\$13,454,763	\$\$16,704,116	\$140,349,430
Total ADM: 14,794.560	Per ADM Amounts:	\$6,363	\$95	\$990	\$909	\$1,129	\$9,487
Higley Unified School District	070260000	\$59,485,328	\$2,383,845	\$14,219,106	\$2,385,743	\$\$15,386,483	\$93,860,505
Total ADM: 9,263.765	Per ADM Amounts:	\$6,421	\$257	\$1,535	\$258	\$1,661	\$10,132
Isaac Elementary District	070405000	\$44,709,228	\$3,487,155	\$2,843,318	\$10,632,744	\$2,642,827	\$64,315,272
Total ADM: 7,343.340	Per ADM Amounts:	\$6,088	\$475	\$387	\$1,448	\$360	\$8,758
Kyrene Elementary District	070428000	\$104,075,660	\$6,306,801	\$24,833,210	\$6,274,360	\$15,537,351	\$157,027,382
Total ADM: 16,846.578	Per ADM Amounts:	\$6,178	\$374	\$1,474	\$372	\$922	\$9,321
Laveen Elementary District	070459000	\$22,668,689	\$1,445,803	\$2,865,281	\$2,503,640	\$2,421,214	\$31,904,627
Total ADM: 4,561.715	Per ADM Amounts:	\$4,969	\$317	\$628	\$549	\$531	\$6,994
Liberty Elementary District	070425000	\$21,564,675	\$846,535	\$1,301,906	\$1,359,625	5 \$1,927,243	\$26,999,984
Total ADM: 3,476.605	Per ADM Amounts:	\$6,203	\$243	\$374	\$391	\$554	\$7,766
Litchfield Elementary District	070479000	\$51,128,179	\$2,201,300	\$8,552,496	\$2,431,111	\$5,928,851	\$70,241,937
Total ADM: 9,494.820	Per ADM Amounts:	\$5,385	\$232	\$901	\$256	\$ \$624	\$7,398
Littleton Elementary District	070465000	\$28,502,195	\$837,879	\$3,401,375	\$2,701,380	\$3,332,677	\$38,775,506
Total ADM: 4,760.068	Per ADM Amounts:	\$5,988	\$176	\$715	\$568	\$700	\$8,146

Expenditures by Fund for Districts		Maintenance & Operation CSF & IIF Expenditures	Capital Expenditures	Facilities Expenditures	State & Federal Project Expenditures	·	Total Expenditures
Maricopa County							
Madison Elementary District	070438000	\$36,752,294			\$2,961,700		
Total ADM: 5,427.492	Per ADM Amounts:	\$6,772	\$909	\$1,486	\$546	§ \$1,452	
Maricopa County Regional District	070199000	\$2,082,428	\$249,602	\$0	\$849,186	\$\$\$\$\$\$\$\$\$\$\$\$\$\$	\$3,478,466
Total ADM: 278.748	Per ADM Amounts:	\$7,471	\$895	\$0	\$3,046	\$	\$12,479
Mesa Unified District	070204000	\$411,141,098	\$8,875,800	\$44,191,658	\$49,355,179	\$46,928,130	\$560,491,865
Total ADM: 63,791.599	Per ADM Amounts:	\$6,445	\$139	\$693	\$774	\$736	\$8,786
Mobile Elementary District	070386000	\$652,873	\$14,849	\$39,562	\$19,154	\$35,307	\$761,745
Total ADM: 12.685	Per ADM Amounts:	\$51,468	\$1,171	\$3,119	\$1,510	\$2,783	\$60,051
Morristown Elementary District	070375000	\$1,432,792	\$71,575	\$0	\$190,292	2 \$103,274	\$1,797,933
Total ADM: 191.778	Per ADM Amounts:	\$7,471	\$373	\$0	\$992	2 \$539	\$9,375
Murphy Elementary District	070421000	\$13,527,042	\$391,740	\$1,257,680	\$6,212,178	\$2,170,347	\$23,558,987
Total ADM: 2,175.732	Per ADM Amounts:	\$6,217	\$180	\$578	\$2,855	5 \$998	\$10,828
Nadaburg Unified School District	070281000	\$8,021,451	\$441,387	\$797,331	\$675,265	5 \$723,917	\$10,659,351
Total ADM: 1,110.418	Per ADM Amounts:	\$7,224	\$397	\$718	\$608	\$652	\$9,599
Osborn Elementary District	070408000	\$18,835,720	\$264,187	\$6,831,731	\$5,012,325	5 \$2,228,467	\$33,172,430
Total ADM: 3,117.755	Per ADM Amounts:	\$6,041	\$85	\$2,191	\$1,608	3 \$715	\$10,640
Palo Verde Elementary District	070449000	\$2,779,391	\$128,101	\$281,959	\$450,941	\$343,128	\$3,983,520
Total ADM: 483.620	Per ADM Amounts:	\$5,747	\$265	\$583	\$932	2 \$709	\$8,237
Paloma School District	070394000	\$890,564	\$99,983	\$21,047	\$68,996	\$\$91,024	\$1,171,614
Total ADM: 90.552	Per ADM Amounts:	\$9,835	\$1,104	\$232	\$762	2 \$1,005	\$12,939
Paradise Valley Unified District	070269000	\$193,300,717	\$6,096,836	\$55,867,954	\$19,818,386	\$\$24,481,490	\$299,565,383
Total ADM: 31,856.890	Per ADM Amounts:	\$6,068	\$191	\$1,754	\$622	2 \$768	\$9,403
Pendergast Elementary District	070492000	\$60,594,212	\$1,747,280	\$12,338,419	\$6,008,280	\$6,068,481	\$86,756,672
Total ADM: 9,721.538	Per ADM Amounts:	\$6,233	\$180	\$1,269	\$618	3 \$624	\$8,924
Peoria Unified School District	070211000	\$203,245,643	\$6,892,076	\$41,035,948	\$18,647,983	\$\$24,290,148	\$294,111,798
Total ADM: 36,168.919	Per ADM Amounts:	\$5,619	\$191	\$1,135	\$516	\$ \$672	\$8,132
Phoenix Elementary District	070401000	\$53,668,700	\$4,560,169	\$12,641,085	\$14,657,549	9 \$12,199,716	\$97,727,219
Total ADM: 6,666.160	Per ADM Amounts:	\$8,051	\$684	\$1,896	\$2,199	9 \$1,830	\$14,660

Expenditures by Fund for Districts		Maintenance & Operation CSF & IIF Expenditures	Capital Expenditures	Facilities Expenditures	State & Federal Project Expenditures	·	Total Expenditures
Maricopa County		\$040.044.504	<u> </u>		<u> </u>	¢40.007.440	<u> </u>
Phoenix Union High School District	070510000	\$218,341,521					
Total ADM: 25,127.462	Per ADM Amounts:				\$1,177		
Queen Creek Unified District	070295000	\$30,738,334					
Total ADM: 5,250.578	Per ADM Amounts:				\$473		. ,
Riverside Elementary District	070402000	\$4,908,544			\$633,384		. , ,
Total ADM: 632.885	Per ADM Amounts:	\$7,756	\$814	\$3,460	\$1,001	\$1,180	
Roosevelt Elementary District	070466000	\$72,097,513	\$6,058,692	\$1,563,668	\$18,620,877	\$6,720,693	\$105,061,443
Total ADM: 10,467.235	Per ADM Amounts:	\$6,888	\$579	\$149	\$1,779	\$642	\$10,037
Saddle Mountain Unified School District	070290000	\$9,604,466	\$1,588,891	\$6,939,476	\$610,081	\$1,249,266	\$19,992,180
Total ADM: 1,426.882	Per ADM Amounts:	\$6,731	\$1,114	\$4,863	\$428	\$\$876	\$14,011
Scottsdale Unified District	070248000	\$171,009,201	\$11,992,043	\$70,063,608	\$15,852,434	\$27,980,578	\$296,897,864
Total ADM: 25,504.568	Per ADM Amounts:	\$6,705	\$470	\$2,747	\$622	\$1,097	\$11,641
Sentinel Elementary District	070371000	\$847,128	\$152,525	\$0	\$20,416	\$\$41,121	\$1,061,190
Total ADM: 38.658	Per ADM Amounts:	\$21,913	\$3,945	\$0	\$528	\$\$1,064	\$27,451
Tempe School District	070403000	\$85,264,880	\$7,236,567	\$13,804,035	\$11,262,434	\$7,253,948	\$124,821,864
Total ADM: 11,778.338	Per ADM Amounts:	\$7,239	\$614	\$1,172	\$956	\$616	\$10,598
Tempe Union High School District	070513000	\$78,821,661	\$6,906,034	\$26,819,517	\$7,316,172	\$17,077,792	\$136,941,176
Total ADM: 13,266.750	Per ADM Amounts:	\$5,941	\$521	\$2,022	\$551	\$1,287	\$10,322
Tolleson Elementary District	070417000	\$16,341,541	\$1,059,362	\$3,640,775	\$2,923,246	\$1,618,648	\$25,583,572
Total ADM: 2,636.500	Per ADM Amounts:	\$6,198	\$402	\$1,381	\$1,109	\$614	\$9,704
Tolleson Union High School District	070514000	\$51,606,197	\$5,150,932	\$869,896	\$3,738,304	\$3,173,683	\$64,539,012
Total ADM: 9,264.565	Per ADM Amounts:	\$5,570	\$556	\$94	\$404	\$343	\$6,966
Union Elementary District	070462000	\$8,865,309	\$520,886	\$444,124	\$700,811	\$981,287	\$11,512,417
Total ADM: 1,575.252	Per ADM Amounts:	\$5,628	\$331	\$282	\$445	\$623	\$7,308
Washington Elementary School District	070406000	\$133,366,688	\$3,611,325	\$16,263,438	\$23,360,177	\$17,350,523	\$193,952,151
Total ADM: 21,740.055	Per ADM Amounts:	\$6,135	\$166	\$748	\$1,075	\$798	\$8,921
West-MEC - Western Maricopa Education Center	070802000	\$14,963,650	\$5,969,438	\$0	\$2,626,274	\$377,970	
Total ADM: 6,446.500	Per ADM Amounts:	\$2,321	\$926	\$0	\$407		

Expenditures by Fund for Districts		Maintenance & Operation CSF & IIF Expenditures	•	Facilities Expenditures	State & Federal Project Expenditures	Other Expenditures	Total Expenditures
Maricopa County							
Wickenburg Unified District	070209000	\$9,047,161	\$343,136	\$2,104,735	\$847,717	\$1,707,392	\$14,050,141
Total ADM: 1,525.968	Per ADM Amounts:	\$5,929	\$225	\$1,379	\$556	\$1,119	\$9,207
Wilson Elementary District	070407000	\$8,013,652	\$1,106,148	\$3,186,562	\$2,703,901	\$847,947	\$15,858,210
Total ADM: 1,155.790	Per ADM Amounts:	\$6,933	\$957	\$2,757	\$2,339	\$734	\$13,721
Maricopa Totals		\$3,648,653,915	\$167,032,650	\$622,401,285	\$428,431,329	\$459,203,001	\$5,325,722,180
Total ADM: 593,930.016	Per ADM Amounts:	\$6,143	\$281	\$1,048	\$721	\$773	\$8,967

Expenditures by Fund for Districts		Maintenance & Operation CSF & IIF Expenditures	Capital Expenditures	-	State & Federal Project Expenditures		Total Expenditures
Mohave County							
Bullhead City School District	080415000	\$16,075,682	\$936,986	\$771,500	\$3,913,728	\$3,253,588	\$24,951,484
Total ADM: 3,224.025	Per ADM Amounts:	\$4,986	\$291	\$239	\$1,214	\$1,009	\$7,739
Colorado City Unified District	080214000	\$2,608,118	\$457,416	\$180,824	\$1,721,185	\$455,362	\$5,422,905
Total ADM: 405.775	Per ADM Amounts:	\$6,427	\$1,127	\$446	\$4,242	\$1,122	\$13,364
Colorado River Union High School District	080502000	\$12,005,830	\$1,001,749	\$2,442,169	\$2,070,174	\$2,764,674	\$20,284,596
Total ADM: 2,316.122	Per ADM Amounts:	\$5,184	\$433	\$1,054	\$894	\$1,194	\$8,758
Hackberry School District	080303000	\$710,295	\$8,985	\$0	\$170,543	\$19,551	\$909,374
Total ADM: 41.125	Per ADM Amounts:	\$17,272	\$218	\$0	\$4,147	\$475	\$22,112
Kingman Unified School District	080220000	\$35,324,530	\$2,419,976	\$11,768,348	\$5,878,519	\$3,399,438	\$58,790,811
Total ADM: 6,991.772	Per ADM Amounts:	\$5,052	\$346	\$1,683	\$841	\$486	\$8,409
Lake Havasu Unified District	080201000	\$33,646,683	\$1,835,598	\$4,673,245	\$3,933,056	\$3,596,880	\$47,685,462
Total ADM: 6,129.672	Per ADM Amounts:	\$5,489	\$299	\$762	\$642	\$587	\$7,779
Littlefield Unified District	080209000	\$3,519,881	\$257,174	\$184,403	\$265,156	\$73,770	\$4,300,384
Total ADM: 528.798	Per ADM Amounts:	\$6,656	\$486	\$349	\$501	\$140	\$8,132
Mohave Valley Elementary District	080416000	\$9,856,319	\$460,952	\$1,208,621	\$1,470,649	\$711,988	\$13,708,529
Total ADM: 1,680.174	Per ADM Amounts:	\$5,866	\$274	\$719	\$875	\$424	\$8,159
Owens-Whitney Elementary District	080306000	\$476,123	\$17,347	\$9,258	\$22,632	\$16,255	\$541,615
Total ADM: 35.112	Per ADM Amounts:	\$13,560	\$494	\$264	\$645	\$463	\$15,425
Peach Springs Unified District	080208000	\$2,503,907	\$365,825	\$179,800	\$674,531	\$179,392	\$3,903,455
Total ADM: 214.718	Per ADM Amounts:	\$11,661	\$1,704	\$837	\$3,141	\$835	\$18,179
Topock Elementary District	080412000	\$953,000	\$76,947	\$0	\$274,350	\$23,987	\$1,328,284
Total ADM: 143.285	Per ADM Amounts:	\$6,651	\$537	\$0	\$1,915	\$167	\$9,270
Valentine Elementary District	080322000	\$726,190	\$38,656	\$0	\$2,545	\$0	\$767,391
Total ADM: 64.400	Per ADM Amounts:	\$11,276	\$600	\$0	\$40	\$0	\$11,916
Western Arizona Vocational District #50	080850000	\$1,598,756	\$30,284	\$0	\$0	\$0	\$1,629,040
Total ADM: 416.230	Per ADM Amounts:	\$3,841	\$73	\$0	\$0	\$0	\$3,914
Yucca Elementary District	080313000	\$420,242	\$23,610	\$4,760	\$46,807	\$9,699	\$505,118
Total ADM: 34.995	Per ADM Amounts:	\$12,009	\$675	\$136	\$1,338	\$277	\$14,434
Mohave Totals		\$120,425,556	\$7,931,505	\$21,422,928	\$20,443,875	\$14,504,584	\$184,728,448
Total ADM: 22,226.203	Per ADM Amounts:	\$5,418	\$357	\$964	\$920	\$653	\$8,311
	Fiscal Year 2009 - 2	010 Annual Report	for the Arizona Dep	artment of Education	n		III- 14

Expenditures by Fund for Districts		Maintenance & Operation CSF & IIF Expenditures	Capital Expenditures	Facilities Expenditures	State & Federal Project Expenditures	Other Expenditures	Total Expenditures
Navajo County							
Blue Ridge Unified District	090232000	\$14,451,964	\$724,630	\$2,779,098	\$1,624,369	\$3,728,556	\$23,308,617
Total ADM: 2,510.855	Per ADM Amounts:	\$5,756	\$289	\$1,107	\$647	\$1,485	\$9,283
Cedar Unified District	090225000	\$3,027,647	\$590,842	\$79,244	\$1,655,213	\$367,939	\$5,720,885
Total ADM: 335.430	Per ADM Amounts:	\$9,026	\$1,761	\$236	\$4,935	\$1,097	\$17,055
Heber-Overgaard Unified District	090206000	\$3,840,940	\$119,836	\$877,979	\$591,847	\$465,744	\$5,896,346
Total ADM: 487.535	Per ADM Amounts:	\$7,878	\$246	\$1,801	\$1,214	\$955	\$12,094
Holbrook Unified District	090203000	\$15,864,649	\$1,490,621	\$421,209	\$3,628,801	\$1,552,292	\$22,957,572
Total ADM: 1,942.920	Per ADM Amounts:	\$8,165	\$767	\$217	\$1,868	\$799	\$11,816
Joseph City Unified District	090202000	\$4,576,984	\$169,609	\$758,650	\$508,337	\$273,701	\$6,287,281
Total ADM: 470.952	Per ADM Amounts:	\$9,719	\$360	\$1,611	\$1,079	\$581	\$13,350
Kayenta Unified District	090227000	\$33,866,238	\$8,006,254	\$50,486	\$4,272,699	\$2,759,368	\$48,955,045
Total ADM: 2,011.405	Per ADM Amounts:	\$16,837	\$3,980	\$25	\$2,124	\$1,372	\$24,339
Northeast Arizona Technological Institute of Vocational	090836000	\$2,076,796	\$1,069,753	\$0	\$131,544	\$1,599	\$3,279,692
Total ADM: 759.038	Per ADM Amounts:	\$2,736	\$1,409	\$0	\$173	\$2	\$4,321
Northern Arizona Vocational Institute of Technology	090835000	\$4,679,887	\$877,617	\$0	\$8,531	\$49,645	\$5,615,680
Total ADM: 1,120.245	Per ADM Amounts:	\$4,178	\$783	\$0	\$8	\$44	\$5,013
Pinon Unified District	090204000	\$18,912,212	\$802,278	\$0	\$3,955,039	\$3,587,414	\$27,256,943
Total ADM: 1,248.368	Per ADM Amounts:	\$15,150	\$643	\$0	\$3,168	\$2,874	\$21,834
Rainbow Accommodation School	090199000	\$1,359,200	\$35,455	\$0	\$16,567	\$5,521	\$1,416,743
Total ADM: 0.000	Per ADM Amounts:						
Show Low Unified District	090210000	\$14,584,612	\$1,307,787	\$1,412,379	\$1,834,506	\$2,003,446	\$21,142,730
Total ADM: 2,314.102	Per ADM Amounts:	\$6,302	\$565	\$610	\$793	\$866	\$9,136
Snowflake Unified District	090205000	\$13,445,431	\$362,106	\$1,061,436	\$1,763,926	\$1,515,418	\$18,148,317
Total ADM: 2,504.688	Per ADM Amounts:	\$5,368	\$145	\$424	\$704	\$605	\$7,246
Whiteriver Unified District	090220000	\$22,399,242	\$4,097,365	\$326,484	\$5,349,809	\$1,047,985	\$33,220,885
Total ADM: 2,038.082	Per ADM Amounts:	\$10,990	\$2,010	\$160	\$2,625	\$514	\$16,300
Winslow Unified District	090201000	\$12,766,656	\$510,850	\$496,973	\$2,545,003	\$1,510,475	\$17,829,957
Total ADM: 2,169.245	Per ADM Amounts:	\$5,885	\$235	\$229	\$1,173	\$696	\$8,219
Navajo Totals		\$165,852,458	\$20,165,003	\$8,263,938	\$27,886,191	\$18,869,102	\$241,036,692
Total ADM: 19,912.865	Per ADM Amounts:	\$8,329			\$1,400	\$948	\$12,105
	Fiscal Year 2009 - 2	010 Annual Report	for the Arizona Dep	artment of Education	n		III- 15

Expenditures by Fund for Districts		Maintenance & Operation CSF & IIF Expenditures	Capital Expenditures	Facilities Expenditures	State & Federal Project Expenditures		Total Expenditures
Pima County							
Ajo Unified District	100215000	\$2,926,251	\$134,470		\$510,558		
Total ADM: 427.040	Per ADM Amounts:	\$6,852	\$315	\$171	\$1,196	\$955	\$9,488
Altar Valley Elementary District	100351000	\$6,784,653	\$278,071	\$30,999	\$1,449,925	\$504,300	\$9,047,948
Total ADM: 933.278	Per ADM Amounts:	\$7,270	\$298	\$33	\$1,554	\$540	\$9,695
Amphitheater Unified District	100210000	\$95,775,111	\$645,627	\$19,167,080	\$18,858,305	\$19,216,029	\$153,662,152
Total ADM: 15,062.859	Per ADM Amounts:	\$6,358	\$43	\$1,272	\$1,252	\$1,276	\$10,201
Catalina Foothills Unified District	100216000	\$27,359,130	\$3,468,208	\$9,642,504	\$1,564,996	\$6,435,009	\$48,469,847
Total ADM: 4,812.078	Per ADM Amounts:	\$5,686	\$721	\$2,004	\$325	\$1,337	\$10,073
Continental Elementary District	100339000	\$3,986,852	\$106,622	\$520,475	\$300,329	\$367,959	\$5,282,237
Total ADM: 644.362	Per ADM Amounts:	\$6,187	\$165	\$808	\$466	\$571	\$8,198
Empire Elementary District	100337000	\$212,240	\$0	\$0	\$0	\$0	\$212,240
Total ADM: 12.330	Per ADM Amounts:	\$17,213	\$0	\$0	\$0	\$0	\$17,213
Flowing Wells Unified District	100208000	\$31,709,460	\$835,060	\$2,651,677	\$4,317,166	\$4,724,030	\$44,237,393
Total ADM: 5,394.140	Per ADM Amounts:	\$5,879	\$155	\$492	\$800	\$876	\$8,201
Indian Oasis-Baboquivari Unified District	100240000	\$10,869,124	\$1,321,861	\$457,561	\$3,510,479	\$496,839	\$16,655,864
Total ADM: 912.792	Per ADM Amounts:	\$11,908	\$1,448	\$501	\$3,846	\$544	\$18,247
Marana Unified District	100206000	\$75,308,970	\$933,670	\$10,495,323	\$6,608,315	\$9,917,735	\$103,264,013
Total ADM: 12,388.835	Per ADM Amounts:	\$6,079	\$75	\$847	\$533	\$801	\$8,335
Pima Accommodation District	100100000	\$841,433	\$183,313	\$0	\$239,818	\$100,579	\$1,365,143
Total ADM: 122.780	Per ADM Amounts:	\$6,853	\$1,493	\$0	\$1,953	\$819	\$11,119
Pima County JTED	100811000	\$16,183,238	\$8,193,983	\$0	\$0	\$6,366	\$24,383,587
Total ADM: 4,538.575	Per ADM Amounts:	\$3,566	\$1,805	\$0	\$0	\$1	\$5,373
Redington Elementary District	100344000	\$117,170	\$0	\$0	\$0	\$0	\$117,170
Total ADM: 11.570	Per ADM Amounts:	\$10,127	\$0	\$0	\$0	\$0	\$10,127
Sahuarita Unified District	100230000	\$27,236,887	\$1,700,509	\$5,947,411	\$1,746,519	\$5,053,126	\$41,684,452
Total ADM: 4,801.558	Per ADM Amounts:	\$5,673	\$354	\$1,239	\$364	\$1,052	\$8,681
San Fernando Elementary District	100335000	\$276,689	\$75,124	\$0	\$34,076	\$3,882	\$389,771
Total ADM: 22.835	Per ADM Amounts:	\$12,117	\$3,290	\$0	\$1,492	\$170	\$17,069

Expenditures by Fund for Districts		Maintenance & Operation CSF & IIF Expenditures	eration Expenditures Expenditures Federal & IIF Project		Federal	Other Expenditures	Total Expenditures
Pima County							
Sunnyside Unified District	100212000	\$99,936,095	\$2,127,539	\$12,126,744	\$20,920,987	\$12,279,409	\$147,390,774
Total ADM: 16,615.092	Per ADM Amounts:	\$6,015	\$128	\$730	\$1,259	\$739	\$8,871
Tanque Verde Unified District	100213000	\$9,698,665	\$235,245	\$1,230,568	\$661,582	\$1,541,368	\$13,367,428
Total ADM: 1,511.518	Per ADM Amounts:	\$6,417	\$156	\$814	\$438	\$1,020	\$8,844
Tucson Unified District	100201000	\$354,209,686	\$15,151,098	\$46,962,260	\$56,699,361	\$34,319,721	\$507,342,126
Total ADM: 52,676.695	Per ADM Amounts:	\$6,724	\$288	\$892	\$1,076	\$652	\$9,631
Vail Unified District	100220000	\$58,999,372	\$1,337,509	\$4,537,271	\$2,547,466	\$9,044,164	\$76,465,782
Total ADM: 9,718.966	Per ADM Amounts:	\$6,071	\$138	\$467	\$262	\$931	\$7,868
Pima Totals		\$822,431,026	\$36,727,909	\$113,842,810	\$119,969,882	\$104,418,268	\$1,197,389,895
Total ADM: 130,607.303	Per ADM Amounts:	\$6,297	\$281	\$872	\$919	\$799	\$9,168

Expenditures by Fund for Districts		Maintenance & Operation CSF & IIF Expenditures	Capital Expenditures	Facilities Expenditures	State & Federal Project Expenditures	·	Total Expenditures
Pinal County							
Apache Junction Unified District	110243000	\$32,786,613	\$351,337	\$6,368,267	\$3,489,169	\$3,591,727	\$46,587,113
Total ADM: 5,230.269	Per ADM Amounts:			\$1,218	\$667	\$687	\$8,907
Casa Grande Elementary District	110404000	\$44,080,706	\$1,487,166	\$3,825,966	\$5,753,384	\$4,189,856	\$59,337,078
Total ADM: 7,415.289	Per ADM Amounts:	\$5,945	\$201	\$516	\$776	\$565	\$8,002
Casa Grande Union High School District	110502000	\$22,927,219	\$2,015,885	\$6,239,230	\$2,979,611	\$3,656,882	\$37,818,827
Total ADM: 3,693.005	Per ADM Amounts:	\$6,208	\$546	\$1,689	\$807	\$990	\$10,241
Central Arizona Valley Institute of Technology	110801000	\$1,717,309	\$2,024,804	\$0	\$35,780	\$34,598	\$3,812,491
Total ADM: 799.768	Per ADM Amounts:	\$2,147	\$2,532	\$0	\$45	5 \$43	\$4,767
Cobre Valley Institute of Technology District	110802000	\$738,371	\$104,432	\$0	\$C) \$0	\$842,803
Total ADM: 194.668	Per ADM Amounts:	\$3,793	\$536	\$0	\$C	\$0	\$4,329
Coolidge Unified District	110221000	\$26,748,187	\$403,784	\$3,286,916	\$3,976,909	\$2,002,366	\$36,418,162
Total ADM: 4,258.860	Per ADM Amounts:	\$6,281	\$95	\$772	\$934	\$470	\$8,551
Eloy Elementary District	110411000	\$6,174,688	\$383,410	\$654	\$1,653,022	\$861,398	\$9,073,172
Total ADM: 1,094.154	Per ADM Amounts:	\$5,643	\$350	\$1	\$1,511	\$787	\$8,292
Florence Unified School District	110201000	\$46,769,935	\$2,234,400	\$9,886,107	\$2,363,575	\$3,275,629	\$64,529,646
Total ADM: 7,622.779	Per ADM Amounts:	\$6,136	\$293	\$1,297	\$310	\$430	\$8,465
J O Combs Unified School District	110244000	\$23,655,391	\$731,208	\$2,771,784	\$1,156,012	\$1,850,406	\$30,164,801
Total ADM: 4,249.462	Per ADM Amounts:	\$5,567	\$172	\$652	\$272	2 \$435	\$7,098
Mammoth-San Manuel Unified District	110208000	\$6,553,186	\$228,716	\$817,560	\$1,157,989	\$680,030	\$9,437,481
Total ADM: 1,093.442	Per ADM Amounts:	\$5,993	\$209	\$748	\$1,059	\$622	\$8,631
Maricopa Unified School District	110220000	\$36,204,303	\$1,678,416	\$6,993,020	\$2,724,585	\$3,034,552	\$50,634,876
Total ADM: 6,126.420	Per ADM Amounts:	\$5,910	\$274	\$1,141	\$445	5 \$495	\$8,265
Mary C O'Brien Accommodation District	110100000	\$3,771,584	\$544,447	\$0	\$485,089	\$133,710	\$4,934,830
Total ADM: 205.682	Per ADM Amounts:	\$18,337	\$2,647	\$0	\$2,358	\$650	\$23,993
Oracle Elementary District	110302000	\$5,296,817	\$191,340	\$0	\$381,051	\$502,100	\$6,371,308
Total ADM: 733.432	Per ADM Amounts:	\$7,222	\$261	\$0	\$520	\$685	\$8,687
Picacho Elementary District	110433000	\$1,418,321	\$58,461	\$80	\$94,962	\$146,658	\$1,718,482
Total ADM: 181.078	Per ADM Amounts:	\$7,833	\$323	\$0	\$524	\$810	\$9,490

Pinal County Pinal County Special Education Program 110199000 \$0	
Total ADM: 9.902 Per ADM Amounts: \$0 \$0 \$0 \$0 \$0 Ray Unified District 110203000 \$3,721,963 \$317,800 \$283,386 \$664,481 \$240,294 Total ADM: 528.108 Per ADM Amounts: \$7,048 \$602 \$537 \$1,258 \$455 Red Rock Elementary District 110405000 \$1,881,014 \$238,511 \$208,120 \$32,021 \$84,817 Total ADM: 289.852 Per ADM Amounts: \$6,490 \$823 \$718 \$110 \$293 Sacaton Elementary District 110418000 \$4,329,537 \$591,220 \$6,178 \$2,383,672 \$784,632 Total ADM: 483.755 Per ADM Amounts: \$8,950 \$1,222 \$13 \$4,927 \$1,622	^
Ray Unified District 110203000 \$3,721,963 \$317,800 \$283,386 \$664,481 \$240,294 Total ADM: 528.108 Per ADM Amounts: \$7,048 \$602 \$537 \$1,258 \$455 Red Rock Elementary District 110405000 \$1,881,014 \$238,511 \$208,120 \$32,021 \$84,817 Total ADM: 289.852 Per ADM Amounts: \$6,490 \$823 \$718 \$110 \$293 Sacaton Elementary District 110418000 \$4,329,537 \$591,220 \$6,178 \$2,383,672 \$784,632 Total ADM: 483.755 Per ADM Amounts: \$8,950 \$1,222 \$13 \$4,927 \$1,622	\$0
Total ADM: 528.108 Per ADM Amounts: \$7,048 \$602 \$537 \$1,258 \$455 Red Rock Elementary District 110405000 \$1,881,014 \$238,511 \$208,120 \$32,021 \$84,817 Total ADM: 289.852 Per ADM Amounts: \$6,490 \$823 \$718 \$110 \$293 Sacaton Elementary District 110418000 \$4,329,537 \$591,220 \$6,178 \$2,383,672 \$784,632 Total ADM: 483.755 Per ADM Amounts: \$8,950 \$1,222 \$13 \$4,927 \$1,622	\$0
Red Rock Elementary District 110405000 \$1,881,014 \$238,511 \$208,120 \$32,021 \$84,817 Total ADM: 289.852 Per ADM Amounts: \$6,490 \$823 \$718 \$110 \$293 Sacaton Elementary District 110418000 \$4,329,537 \$591,220 \$6,178 \$2,383,672 \$784,632 Total ADM: 483.755 Per ADM Amounts: \$8,950 \$1,222 \$13 \$4,927 \$1,622	\$5,227,924
Total ADM: 289.852 Per ADM Amounts: \$6,490 \$823 \$718 \$110 \$293 Sacaton Elementary District 110418000 \$4,329,537 \$591,220 \$6,178 \$2,383,672 \$784,632 Total ADM: 483.755 Per ADM Amounts: \$8,950 \$1,222 \$13 \$4,927 \$1,622	\$9,899
Sacaton Elementary District 110418000 \$4,329,537 \$591,220 \$6,178 \$2,383,672 \$784,632 Total ADM: 483.755 Per ADM Amounts: \$8,950 \$1,222 \$13 \$4,927 \$1,622	\$2,444,483
Total ADM: 483.755 Per ADM Amounts: \$8,950 \$1,222 \$13 \$4,927 \$1,622	\$8,434
	\$8,095,239
Santa Cruz Valley Union High School District 110540000 \$3,753,560 \$137,849 \$1,778,652 \$512,435 \$157,613	\$16,734
	\$6,340,109
Total ADM: 424.248 Per ADM Amounts: \$8,848 \$325 \$4,192 \$1,208 \$372	\$14,944
Stanfield Elementary District 110424000 \$4,195,787 \$272,290 \$80,258 \$744,317 \$541,825	\$5,834,477
Total ADM: 664.658 Per ADM Amounts: \$6,313 \$410 \$1,120 \$815	\$8,778
Superior Unified School District 110215000 \$3,075,676 \$88,094 \$234,830 \$622,116 \$371,536	\$4,392,252
Total ADM: 443.568 Per ADM Amounts: \$6,934 \$199 \$529 \$1,403 \$838	\$9,902
Toltec Elementary District 110422000 \$7,789,892 \$157,636 \$260,057 \$646,887 \$724,200	\$9,578,672
Total ADM: 1,279.140 Per ADM Amounts: \$6,090 \$123 \$203 \$506 \$566	\$7,488
Pinal Totals \$287,590,059 \$14,241,206 \$43,041,065 \$31,857,067 \$26,864,829	\$403,594,226
Total ADM: 47,021.539 Per ADM Amounts: \$6,116 \$303 \$915 \$677 \$571	\$8,583

Expenditures by Fund for Districts		Maintenance & Operation CSF & IIF Expenditures		Facilities Expenditures	State & Federal Project Expenditures	Other Expenditures	Total Expenditures
Santa Cruz County							
Nogales Unified District	120201000	\$31,579,510	\$1,598,805	\$1,570	\$6,280,671	\$4,171,737	\$43,632,293
Total ADM: 5,800.732	Per ADM Amounts:	\$5,444	\$276	\$0	\$1,083	\$719	\$7,522
Patagonia Elementary District	120406000	\$934,001	\$25,204	\$47	\$127,557	\$15,975	\$1,102,784
Total ADM: 78.132	Per ADM Amounts:	\$11,954	\$323	\$1	\$1,633	\$204	\$14,114
Patagonia Union High School District	120520000	\$1,378,097	\$59,528	\$0	\$60,753	\$133,147	\$1,631,525
Total ADM: 76.188	Per ADM Amounts:	\$18,088	\$781	\$0	\$797	\$1,748	\$21,414
Santa Cruz County Regional School District	120199000	\$200,572	\$13,552	\$0	\$1,487,694	\$33,640	\$1,735,458
Total ADM: 44.735	Per ADM Amounts:	\$4,484	\$303	\$0	\$33,256	\$752	\$38,794
Santa Cruz Elementary District	120328000	\$2,072,661	\$75,708	\$7,052	\$150,112	\$149,904	\$2,455,437
Total ADM: 261.638	Per ADM Amounts:	\$7,922	\$289	\$27	\$574	\$573	\$9,385
Santa Cruz Valley Unified District	120235000	\$18,924,035	\$625,800	\$1,589,650	\$3,053,861	\$2,494,463	\$26,687,809
Total ADM: 3,469.668	Per ADM Amounts:	\$5,454	\$180	\$458	\$880	\$719	\$7,692
Sonoita Elementary District	120425000	\$1,925,956	\$192,835	\$0	\$179,617	\$38,377	\$2,336,785
Total ADM: 120.490	Per ADM Amounts:	\$15,984	\$1,600	\$0	\$1,491	\$319	\$19,394
Santa Cruz Totals		\$57,014,832	\$2,591,432	\$1,598,319	\$11,340,265	\$7,037,243	\$79,582,091
Total ADM: 9,851.583	Per ADM Amounts:	\$5,787	\$263	\$162	\$1,151	\$714	\$8,078

Expenditures by Fund for Districts		Maintenance & Operation CSF & IIF Expenditures	Capital Expenditures	Facilities Expenditures	State & Federal Project Expenditures	·	Total Expenditures
Yavapai County							
Ash Fork Joint Unified District	130231000	\$2,720,100	\$653,180	\$0	\$223,237	\$151,467	\$3,747,984
Total ADM: 295.270	Per ADM Amounts:	\$9,212	\$2,212	\$0	\$756	\$513	\$12,693
Bagdad Unified District	130220000	\$2,928,587	\$172,480	\$0	\$116,645	\$1,124,528	\$4,342,240
Total ADM: 386.402	Per ADM Amounts:	\$7,579	\$446	\$0	\$302	\$2,910	\$11,238
Beaver Creek Elementary District	130326000	\$2,634,473	\$146,365	\$182,611	\$224,249	\$347,229	\$3,534,927
Total ADM: 452.665	Per ADM Amounts:	\$5,820	\$323	\$403	\$495	\$767	\$7,809
Camp Verde Unified District	130228000	\$8,329,119	\$340,808	\$529,923	\$1,186,244	\$1,647,090	\$12,033,184
Total ADM: 1,437.692	Per ADM Amounts:	\$5,793	\$237	\$369	\$825	\$1,146	\$8,370
Canon Elementary District	130350000	\$1,965,241	\$103,242	\$11,607	\$94,770	\$161,378	\$2,336,238
Total ADM: 274.715	Per ADM Amounts:	\$7,154	\$376	\$42	\$345	\$587	\$8,504
Chino Valley Unified District	130251000	\$13,890,012	\$309,668	\$1,416,414	\$2,392,141	\$808,712	\$18,816,947
Total ADM: 2,453.011	Per ADM Amounts:	\$5,662	\$126	\$577	\$975	\$330	\$7,671
Clarkdale-Jerome Elementary District	130403000	\$2,435,742	\$78,239	\$13,886	\$234,232	\$514,067	\$3,276,166
Total ADM: 347.948	Per ADM Amounts:	\$7,000	\$225	\$40	\$673	\$\$1,477	\$9,416
Congress Elementary District	130317000	\$1,397,069	\$74,159	\$177,106	\$109,934	\$70,045	\$1,828,313
Total ADM: 153.670	Per ADM Amounts:	\$9,091	\$483	\$1,153	\$715	\$456	\$11,898
Cottonwood-Oak Creek Elementary District	130406000	\$12,702,578	\$368,176	\$87,361	\$2,580,886	\$1,603,373	\$17,342,374
Total ADM: 2,225.340	Per ADM Amounts:	\$5,708	\$165	\$39	\$1,160	\$721	\$7,793
Crown King Elementary District	130341000	\$90,055	\$11,170	\$7,000	\$11,528	\$9,700	\$129,453
Total ADM: 5.745	Per ADM Amounts:	\$15,675	\$1,944	\$1,218	\$2,007	' \$1,688	\$22,533
Hillside Elementary District	130335000	\$287,334	\$29,552	\$0	\$22,289	\$2,556	\$341,731
Total ADM: 25.488	Per ADM Amounts:	\$11,273	\$1,159	\$0	\$874	\$100	\$13,408
Humboldt Unified District	130222000	\$31,219,879	\$649,005	\$5,417,405	\$4,287,567	\$7,277,161	\$48,851,017
Total ADM: 5,877.288	Per ADM Amounts:	\$5,312	\$110	\$922	\$730	\$1,238	\$8,312
Kirkland Elementary District	130323000	\$1,004,192	\$29,804	\$4,101	\$38,186	\$31,619	\$1,107,902
Total ADM: 114.040	Per ADM Amounts:	\$8,806	\$261	\$36	\$335	\$ \$277	\$9,715
Mayer Unified School District	130243000	\$3,397,284	\$261,591	\$152,300	\$729,542	\$461,722	\$5,002,439
Total ADM: 437.575	Per ADM Amounts:	\$7,764	\$598	\$348	\$1,667	' \$1,055	\$11,432

Expenditures by Fund for Districts		Maintenance & Operation CSF & IIF Expenditures	Capital Expenditures	Facilities Expenditures	State & Federal Project Expenditures	Other Expenditures	Total Expenditures
Yavapai County							
Mingus Union High School District	130504000	\$7,211,191	\$414,471	\$1,273,431	\$889,238	\$1,151,096	\$10,939,427
Total ADM: 1,277.132	Per ADM Amounts:	\$5,646	\$325	\$997	\$696	\$901	\$8,566
Mountain Institute Joint Technology Education District	130802000	\$1,216,953	\$34,402	\$0	\$0	\$2,365	\$1,253,720
Total ADM: 288.658	Per ADM Amounts:	\$4,216	\$119	\$0	\$0	\$8	\$4,343
Prescott Unified District	130201000	\$29,322,294	\$323,637	\$2,454,449	\$2,476,830	\$5,177,289	\$39,754,499
Total ADM: 5,405.852	Per ADM Amounts:	\$5,424	\$60	\$454	\$458	\$958	\$7,354
Sedona-Oak Creek JUSD #9	130209000	\$8,203,396	\$621,358	\$6,329,531	\$1,010,690	\$1,356,824	\$17,521,799
Total ADM: 1,257.498	Per ADM Amounts:	\$6,524	\$494	\$5,033	\$804	\$1,079	\$13,934
Seligman Unified District	130240000	\$2,576,937	\$209,466	\$2,942	\$205,630	\$92,561	\$3,087,536
Total ADM: 160.162	Per ADM Amounts:	\$16,090	\$1,308	\$18	\$1,284	\$578	\$19,278
Skull Valley Elementary District	130315000	\$530,460	\$3,652	\$3,773	\$22,167	\$19,556	\$579,608
Total ADM: 49.822	Per ADM Amounts:	\$10,647	\$73	\$76	\$445	\$393	\$11,634
Valley Academy for Career and Technology Education	130801000	\$1,533,107	\$184,224	\$0	\$251,138	\$109,537	\$2,078,006
Total ADM: 317.702	Per ADM Amounts:	\$4,826	\$580	\$0	\$790	\$345	\$6,541
Walnut Grove Elementary District	130307000	\$121,939	\$0	\$0	\$0	\$0	\$121,939
Total ADM: 4.320	Per ADM Amounts:	\$28,227	\$0	\$0	\$0	\$0	\$28,227
Williamson Valley Elementary School District	130302000	\$241,059	\$148	\$0	\$0	\$1,800	\$243,007
Total ADM: 40.640	Per ADM Amounts:	\$5,932	\$4	\$0	\$0	\$44	\$5,980
Yarnell Elementary District	130352000	\$898,833	\$67,630	\$0	\$54,726	\$48,508	\$1,069,697
Total ADM: 75.198	Per ADM Amounts:	\$11,953	\$899	\$0	\$728	\$645	\$14,225
Yavapai Accommodation School District	130199000	\$746,349	\$42,077	\$0	\$50,877	\$12,443	\$851,746
Total ADM: 74.098	Per ADM Amounts:	\$10,072	\$568	\$0	\$687	\$168	\$11,495
Yavapai Totals		\$137,604,183	\$5,128,504	\$18,063,840	\$17,212,746	\$22,182,626	\$200,191,899
Total ADM: 23,437.931	Per ADM Amounts:	\$5,871	\$219	\$771	\$734	\$946	\$8,541

Expenditures by Fund for Districts		Maintenance & Operation CSF & IIF Expenditures		Facilities Expenditures	State & Federal Project Expenditures	Other Expenditures	Total Expenditures
Yuma County							
Antelope Union High School District	140550000	\$2,577,938	\$99,159	\$268,876	\$224,249	\$99,775	\$3,269,997
Total ADM: 320.995	Per ADM Amounts:	\$8,031	\$309	\$838	\$699	\$311	\$10,187
Crane Elementary District	140413000	\$30,361,513	\$1,281,221	\$2,136,175	\$5,722,119	\$3,101,528	\$42,602,556
Total ADM: 5,753.922	Per ADM Amounts:	\$5,277	\$223	\$371	\$994	\$539	\$7,404
Gadsden Elementary District	140432000	\$24,218,154	\$625,180	\$405,251	\$5,558,439	\$3,454,566	\$34,261,590
Total ADM: 4,704.355	Per ADM Amounts:	\$5,148	\$133	\$86	\$1,182	\$734	\$7,283
Hyder Elementary District	140416000	\$1,285,192	\$26,057	\$18,689	\$235,918	\$121,458	\$1,687,314
Total ADM: 117.650	Per ADM Amounts:	\$10,924	\$221	\$159	\$2,005	\$1,032	\$14,342
Mohawk Valley Elementary District	140417000	\$1,233,043	\$69,043	\$174,930	\$181,999	\$172,327	\$1,831,342
Total ADM: 150.272	Per ADM Amounts:	\$8,205	\$459	\$1,164	\$1,211	\$1,147	\$12,187
Somerton Elementary District	140411000	\$12,875,423	\$330,153	\$842,400	\$4,476,311	\$3,201,416	\$21,725,703
Total ADM: 2,568.468	Per ADM Amounts:	\$5,013	\$129	\$328	\$1,743	\$1,246	\$8,459
Wellton Elementary District	140424000	\$2,315,299	\$93,265	\$122,491	\$690,605	\$197,307	\$3,418,967
Total ADM: 358.448	Per ADM Amounts:	\$6,459	\$260	\$342	\$1,927	\$550	\$9,538
Yuma Elementary District	140401000	\$45,227,808	\$1,537,511	\$3,092,461	\$10,808,779	\$6,137,248	\$66,803,807
Total ADM: 9,412.978	Per ADM Amounts:	\$4,805	\$163	\$329	\$1,148	\$652	\$7,097
Yuma Union High School District	140570000	\$57,052,375	\$1,228,053	\$11,418,263	\$5,838,830	\$7,087,232	\$82,624,753
Total ADM: 11,079.118	Per ADM Amounts:	\$5,150	\$111	\$1,031	\$527	\$640	\$7,458
Yuma Totals		\$177,146,745	\$5,289,642	\$18,479,536	\$33,737,249	\$23,572,856	\$258,226,028
Total ADM: 34,466.206	Per ADM Amounts:	\$5,140	\$153	\$536	\$979	\$684	\$7,492

Expenditures by Fund for Districts		Maintenance & Operation CSF & IIF Expenditures	Expenditures	al Facilities State & tures Expenditures Federal Project Expenditures		Other Expenditures	Total Expenditures
State Totals		\$5,926,169,023	\$321,915,150	\$881,585,654	\$779,057,272	\$734,207,688	\$8,642,934,787
Total ADM: 947,910.928	Per ADM Amounts:	\$6,252	\$340	\$930	\$822	\$775	\$9,118

Expenditures by Project for Charter Schools		General Projects	CSP & IIP	State & Federal Projects	Total Project Expenditures
Apache County					
Kin Dah Lichii Olta, Inc.	018759000	\$228,355	\$18,658	\$212,564	\$459,577
Total Attending ADM: 38.850	Per ADM Amounts:	\$5,878	\$480	\$5,471	\$11,830
Nazlini Community School, Inc.	018760000	\$139,903	\$6,739	\$84,456	\$231,098
Total Attending ADM: 21.210	Per ADM Amounts:	\$6,596	\$318	\$3,982	\$10,896
Apache Totals		\$368,258	\$25,397	\$297,020	\$690,675
Total Attending ADM: 60.060	Per ADM Amounts:	\$6,132	\$423	\$4,945	\$11,500

Expenditures by Project for Charter Schools Cochise County		General Projects	CSP & IIP	State & Federal Projects	Total Project Expenditures
Center for Academic Success, Inc.	028750000	\$5,205,830	\$326,119	\$1,219,510	\$6,751,459
Total Attending ADM: 808.345	Per ADM Amounts:	\$6,440	\$403	\$1,509	\$8,352
Cochise Community Development Corporation	028701000	\$2,094,795	\$95,425	\$30,918	\$2,221,138
Total Attending ADM: 286.362	Per ADM Amounts:	\$7,315	\$333	\$108	\$7,756
Omega Alpha Academy	028751000	\$3,025,973	\$115,849	\$875,535	\$4,017,357
Total Attending ADM: 437.190	Per ADM Amounts:	\$6,921	\$265	\$2,003	\$9,189
Sierra Summit Academy	028752000	\$228,285	\$4,492	\$93,982	\$326,759
Total Attending ADM: 34.228	Per ADM Amounts:	\$6,670	\$131	\$2,746	\$9,547
Cochise Totals		\$10,554,883	\$541,885	\$2,219,945	\$13,316,713
Total Attending ADM: 1,566.125	Per ADM Amounts:	\$6,739	\$346	\$1,417	\$8,503

Expenditures by Project for Charter S	Schools	General Projects	CSP & IIP	State & Federal Projects	Total Project Expenditures
Coconino County					
Flagstaff Arts And Leadership Academy	038750000	\$1,053,492	\$26,756	\$281,555	\$1,361,803
Total Attending ADM: 180.520	Per ADM Amounts:	\$5,836	\$148	\$1,560	\$7,544
Flagstaff Junior Academy	038752000	\$1,405,448	\$75,431	\$105,654	\$1,586,533
Total Attending ADM: 225.525	Per ADM Amounts:	\$6,232	\$334	\$468	\$7,035
Haven Montessori Children's House, Inc.	038755000	\$81,133	\$0	\$20,709	\$101,842
Total Attending ADM: 8.370	Per ADM Amounts:	\$9,693	\$0	\$2,474	\$12,168
Montessori Charter School of Flagstaff, Inc.	038705000	\$1,754,280	\$69,211	\$0	\$1,823,491
Total Attending ADM: 262.048	Per ADM Amounts:	\$6,694	\$264	\$0	\$6,959
Mountain School, Inc.	038751000	\$1,185,320	\$34,908	\$0	\$1,220,228
Total Attending ADM: 198.898	Per ADM Amounts:	\$5,959	\$176	\$0	\$6,135
Northland Preparatory Academy	038701000	\$1,956,802	\$160,267	\$503,622	\$2,620,691
Total Attending ADM: 367.042	Per ADM Amounts:	\$5,331	\$437	\$1,372	\$7,140
Painted Desert Demonstration Projects, Inc.	038753000	\$710,463	\$38,659	\$1,741,526	\$2,490,648
Total Attending ADM: 86.202	Per ADM Amounts:	\$8,242	\$448	\$20,203	\$28,893
PEAK School Inc., The	038702000	\$871,788	\$55,802	\$317,705	\$1,245,295
Total Attending ADM: 145.630	Per ADM Amounts:	\$5,986	\$383	\$2,182	\$8,551
Pine Forest Education Association, Inc.	038706000	\$1,467,238	\$32,854	\$383,275	\$1,883,367
Total Attending ADM: 200.930	Per ADM Amounts:	\$7,302	\$164	\$1,908	\$9,373
Visions Unlimited Academy, Inc.	038708000	\$522,755	\$25,354	\$37,283	\$585,392
Total Attending ADM: 37.065	Per ADM Amounts:	\$14,104	\$684	\$1,006	\$15,794
Coconino Totals		\$11,008,719	\$519,242	\$3,391,329	\$14,919,290
Total Attending ADM: 1,712.230	Per ADM Amounts:	\$6,429	\$303	\$1,981	\$8,713

Expenditures by Project for Charter Schools Gila County		General Projects	CSP & IIP	State & Federal Projects	Total Project Expenditures
Destiny School, Inc.	048701000	\$1,591,848	\$57,316	\$810,496	\$2,459,660
Total Attending ADM: 231.752	Per ADM Amounts:	\$6,869	\$247	\$3,497	\$10,613
Liberty High School	048750000	\$529,160	\$33,314	\$6,195	\$568,669
Total Attending ADM: 65.715	Per ADM Amounts:	\$8,052	\$507	\$94	\$8,654
Shelby School The	048703000	\$436,215	\$23,994	\$97,689	\$557,898
Total Attending ADM: 69.015	Per ADM Amounts:	\$6,321	\$348	\$1,415	\$8,084
Gila Totals		\$2,557,223	\$114,624	\$914,380	\$3,586,227
Total Attending ADM: 366.482	Per ADM Amounts:	\$6,978	\$313	\$2,495	\$9,786

Expenditures by Project for Charter Schools Graham County		General Projects	CSP & IIP	State & Federal Projects	Total Project Expenditures
Discovery Plus Academy	050700000	\$504,564	\$37,269	\$105,247	\$647,080
Discovery Plus Academy	058703000	\$204,264	\$37,209	\$105,247	\$647,080
Total Attending ADM: 85.245	Per ADM Amounts:	\$5,919	\$437	\$1,235	\$7,591
Gila Educational Group dba Gila Preparatory	058701000	\$549,920	\$45,232	\$126,185	\$721,337
Total Attending ADM: 99.122	Per ADM Amounts:	\$5,548	\$456	\$1,273	\$7,277
Triumphant Learning Center	058702000	\$548,728	\$49,441	\$11,025	\$609,194
Total Attending ADM: 91.335	Per ADM Amounts:	\$6,008	\$541	\$121	\$6,670
Graham Totals		\$1,603,212	\$131,942	\$242,457	\$1,977,611
Total Attending ADM: 275.702	Per ADM Amounts:	\$5,815	\$479	\$879	\$7,173

Expenditures by Project for Charter Schools		General Projects	CSP & IIP	State & Federal Projects	Total Project Expenditures
La Paz County					
E.Q. Scholars, Inc.	158701000	\$1,083,052	\$33,474	\$162,286	\$1,278,812
Total Attending ADM: 108.310	Per ADM Amounts:	\$10,000	\$309	\$1,498	\$11,807
La Paz Totals		\$1,083,052	\$33,474	\$162,286	\$1,278,812
Total Attending ADM: 108.310	Per ADM Amounts:	\$10,000	\$309	\$1,498	\$11,807

Expenditures by Project for Charter Sch	ools	General Projects	CSP & IIP	State & Federal Projects	Total Project Expenditures
Maricopa County					
Academy of Arizona	078799000	\$1,335,653	\$49,066	\$103,699	\$1,488,418
Total Attending ADM: 169.898	Per ADM Amounts:	\$7,861	\$289	\$610	\$8,761
Academy Of Excellence, Inc.	078604000	\$630,681	\$71,865	\$408,700	\$1,111,246
Total Attending ADM: 132.098	Per ADM Amounts:	\$4,774	\$544	\$3,094	
Academy with Community Partners Inc	078794000	\$1,163,188	\$51,275	\$153,686	\$1,368,149
Total Attending ADM: 147.622	Per ADM Amounts:	\$7,880	\$347	\$1,041	\$9,268
Accelerated Learning Center, Inc.	078979000	\$1,153,085	\$157,507	\$0	
Total Attending ADM: 235.898	Per ADM Amounts:	\$4,888	\$668	\$0	\$5,556
Acclaim Charter School	078701000	\$2,548,976	\$73,477	\$443,563	\$3,066,016
Total Attending ADM: 372.792	Per ADM Amounts:	\$6,838	\$197	\$1,190	\$8,224
Advanced Education Services, Inc.	078782000	\$900,474	\$42,456	\$177,532	\$1,120,462
Total Attending ADM: 106.718	Per ADM Amounts:	\$8,438	\$398	\$1,664	\$10,499
Ahwatukee Foothills Prep, Inc.	078501000	\$3,303,041	\$104,759	\$99,318	\$3,507,118
Total Attending ADM: 304.532	Per ADM Amounts:	\$10,846	\$344	\$326	\$11,516
AIBT Non-Profit Charter High School - Phoenix	078793000	\$1,932,089	\$99,249	\$106,641	\$2,137,979
Total Attending ADM: 277.478	Per ADM Amounts:	\$6,963	\$358	\$384	\$7,705
Alhambra Education Partnerships, Inc.	078554000	\$952,500	\$41,550	\$59,161	\$1,053,211
Total Attending ADM: 0.000	Per ADM Amounts:				
All Aboard Charter School dba All Aboard Charter	078967000	\$646,206	\$29,981	\$67,204	\$743,391
Total Attending ADM: 82.728	Per ADM Amounts:	\$7,811	\$362	\$812	\$8,986
Allen-Cochran Enterprises, Inc.	078724000	\$1,863,488	\$75,439	\$0	\$1,938,927
Total Attending ADM: 267.730	Per ADM Amounts:	\$6,960	\$282	\$0	\$7,242
Ambassador Academy	078529000	\$302,774	\$7,616	\$9,920	\$320,310
Total Attending ADM: 0.000	Per ADM Amounts:				
American Basic Schools LLC	078989000	\$4,196,102	\$186,027	\$18,125	\$4,400,254
Total Attending ADM: 666.315	Per ADM Amounts:	\$6,297	\$279	\$27	\$6,604
American Charter Schools Foundation d.b.a.	078950000	\$1,434,513	\$106,169	\$630,548	\$2,171,230
Total Attending ADM: 241.335	Per ADM Amounts:	\$5,944	\$440	\$2,613	\$8,997
American Charter Schools Foundation d.b.a. Desert	078947000	\$2,860,578	\$221,414	\$905,728	\$3,987,720
Total Attending ADM: 0.000	Per ADM Amounts:				
American Charter Schools Foundation d.b.a. Estrella	078948000	\$2,386,975	\$184,597	\$876,101	\$3,447,673
Total Attending ADM: 434.790	Per ADM Amounts:	\$5,490	\$425	\$2,015	\$7,930
American Charter Schools Foundation d.b.a. Peoria	078951000	\$2,326,873	\$180,077	\$838,383	\$3,345,333
Total Attending ADM: 397.965	Per ADM Amounts:	\$5,847	\$452	\$2,107	\$8,406
American Charter Schools Foundation d.b.a. South	078983000	\$3,620,487	\$298,600	\$1,391,801	\$5,310,888
Total Attending ADM: 694.205	Per ADM Amounts:	\$5,215	\$430	\$2,005	\$7,650
American Charter Schools Foundation d.b.a. South	078517000	\$2,362,487	\$186,956	\$851,944	\$3,401,387
Total Attending ADM: 419.198	Per ADM Amounts:	\$5,636	\$446	\$2,032	\$8,114
American Charter Schools Foundation d.b.a. Sun	078953000	\$3,163,949	\$249,239	\$964,675	\$4,377,863
Total Attending ADM: 566.060	Per ADM Amounts:	\$5,589	\$440	\$1,704	\$7,734
American Charter Schools Foundation d.b.a. West	078956000	\$3,395,260	\$285,798	\$1,198,481	\$4,879,539
Total Attending ADM: 636.992	Per ADM Amounts:	\$5,330	\$449	\$1,881	\$7,660
American Leadership Academy, Inc.	078725000	\$2,823,385	\$152,004	\$55,138	\$3,030,527
Total Attending ADM: 504.765	Per ADM Amounts:	\$5,593	\$301	\$109	\$6,004
	078665000	\$692,830	\$44,762	\$77,954	
Arizona Academy of Science And Technology. Inc.					+
Arizona Academy of Science And Technology, Inc. Total Attending ADM: 111.185			\$403	\$701	\$7.335
Arizona Academy of Science And Technology, Inc. Total Attending ADM: 111.185 Arizona Agribusiness & Equine Center, Inc	Per ADM Amounts: 078993000	\$6,231 \$2,198,688	\$403 \$74,153	\$701 \$270,339	\$7,335 \$2,543,180

Expenditures by Project for Charter Sch	ools	General Projects	CSP & IIP	State & Federal Projects	Total Project Expenditures
Maricopa County		•	•	•	••••••
Arizona Agribusiness & Equine Center, Inc.	078707000	\$1,744,047	\$74,637	\$56,000	\$1,874,684
Total Attending ADM: 293.982	Per ADM Amounts:	\$5,932	\$254	\$190	\$6,377
Arizona Agribusiness & Equine Center, Inc.	078510000	\$1,119,594	\$18,574	\$26,566	\$1,164,734
Total Attending ADM: 156.168	Per ADM Amounts:	\$7,169	\$119	\$170	\$7,458
Arizona Call-a-Teen Youth Resources, Inc.	078723000	\$653,469	\$49,963	\$236,938	\$940,370
Total Attending ADM: 125.818	Per ADM Amounts:	\$5,194	\$397	\$1,883	\$7,474
Arizona Connections Academy Charter School, Inc.	078511000	\$5,537,139	\$297,642	\$1,914,745	\$7,749,526
Total Attending ADM: 1,069.525	Per ADM Amounts:	\$5,177	\$278	\$1,790	\$7,246
Arizona Montessori Charter School at Anthem	078991000	\$1,305,837	\$60,619	\$14,628	\$1,381,084
Total Attending ADM: 184.915	Per ADM Amounts:	\$7,062	\$328	\$79	\$7,469
Arizona School for Integrated Academics and	078922000	\$2,667,231	\$245,544	\$0	\$2,912,775
Total Attending ADM: 396.340	Per ADM Amounts:	\$6,730	\$620	\$0	\$7,349
Arizona School For The Arts	078722000	\$4,879,585	\$108,097	\$81,699	\$5,069,381
Total Attending ADM: 588.262	Per ADM Amounts:	\$8,295	\$184	\$139	\$8,618
Avondale Learning dba Precision Academy	078614000	\$600,020	\$20,974	\$36,848	\$657,842
Total Attending ADM: 66.942	Per ADM Amounts:	\$8,963	\$313	\$550	\$9,827
AZ Compass Schools, Inc.	078542000	\$265,759	\$7,213	\$84,206	\$357,178
Total Attending ADM: 22.925	Per ADM Amounts:	\$11,593	\$315	\$3,673	\$15,580
Back-to-Basics School	078731000	\$746,519	\$22,796	\$83,612	\$852,927
Total Attending ADM: 85.855	Per ADM Amounts:	\$8,695	\$266	\$974	\$9,935
Ball Charter Schools (Dobson)	078988000	\$3,491,497	\$139,179	\$231,909	\$3,862,585
Total Attending ADM: 573.635	Per ADM Amounts:	\$6,087	\$243	\$404	\$6,734
Ball Charter Schools (Hearn)	078987000	\$2,914,608	\$182,732	\$311,134	\$3,408,474
Total Attending ADM: 560.388	Per ADM Amounts:	\$5,201	\$326	\$555	\$6,082
BASIS School, Inc.	078736000	\$4,181,736	\$180,701	\$40,621	\$4,403,058
Total Attending ADM: 592.620	Per ADM Amounts:	\$7,056	\$305	\$69	\$7,430
Bell Canyon Charter School, Inc	078972000	\$1,937,133	\$112,694	\$610,006	\$2,659,833
Total Attending ADM: 275.728	Per ADM Amounts:	\$7,026	\$409	\$2,212	\$9,647
Benchmark School, Inc.	078766000	\$2,389,216	\$108,938	\$41,667	\$2,539,821
Total Attending ADM: 386.890	Per ADM Amounts:	\$6,175	\$282	\$108	\$6,565
Benjamin Franklin Charter School	078754000	\$10,996,680	\$575,234	\$0	\$11,571,914
Total Attending ADM: 2,030.900	Per ADM Amounts:	\$5,415	\$283	\$0	\$5,698
Blueprint Education	078745000	\$1,184,950	\$104,958	\$702,680	\$1,992,588
Total Attending ADM: 266.302	Per ADM Amounts:	\$4,450	\$394	\$2,639	\$7,482
Boys & Girls Clubs of the East Valley dba Mesa Arts	078613000	\$1,361,322	\$68,650	\$168,322	
Total Attending ADM: 212.985	Per ADM Amounts:	\$6,392	\$322	\$790	\$7,504
Bradley Academy of Excellence, Inc.		\$793,311	\$54,896	\$105,067	\$953,274
Total Attending ADM: 134.132	078746000 Per ADM Amounts:	\$5,914	\$409	\$783	\$353,274
¥					
Bright Beginnings School, Inc.	078762000	\$2,420,171	\$93,728	\$0 \$0	\$2,513,899
Total Attending ADM: 401.810	Per ADM Amounts:	\$6,023	\$233	\$0	\$6,256
CAFA, Inc. dba Learning Foundation and Performing	078565000	\$764,831	\$39,400	\$70,054	\$874,285
Total Attending ADM: 115.918	Per ADM Amounts:	\$6,598	\$340	\$604	\$7,542
CAFA, Inc. dba Learning Foundation and Performing	078564000	\$1,287,149	\$78,821	\$117,540	\$1,483,510
Total Attending ADM: 235.130	Per ADM Amounts:	\$5,474	\$335	\$500	\$6,309
CAFA, Inc. dba Learning Foundation Performing	098749000	\$861,367	\$81,398	\$194,603	\$1,137,368
Total Attending ADM: 152.172	Per ADM Amounts:	\$5,660	\$535	\$1,279	\$7,474
Cambridge Academy East, Inc	078768000	\$2,504,788	\$113,090	\$63,086	\$2,680,964
Total Attending ADM: 272.585	Per ADM Amounts:	\$9,189	\$415	\$231	\$9,835

Expenditures by Project for Charter Scl	nools	General Projects	CSP & IIP	State & Federal Projects	Total Project Expenditures
Maricopa County					
Camelback Education, Inc	078959000	\$2,351,957	\$79,488	\$115,207	\$2,546,652
Total Attending ADM: 365.358	Per ADM Amounts:	\$6,437	\$218	\$315	\$6,970
Candeo Schools, Inc.	078534000	\$1,989,997	\$110,441	\$71,032	\$2,171,470
Total Attending ADM: 362.822	Per ADM Amounts:	\$5,485	\$304	\$196	\$5,985
Carden Traditional School of Glendale, Inc.	078902000	\$1,393,554	\$49,434	\$231,133	\$1,674,121
Total Attending ADM: 127.988	Per ADM Amounts:	\$10,888	\$386	\$1,806	\$13,080
Carden Traditional School of Surprise, Inc.	078909000	\$2,173,711	\$151,545	\$911,161	\$3,236,417
Total Attending ADM: 494.562	Per ADM Amounts:	\$4,395	\$306	\$1,842	\$6,544
Career Success High School - Mesa	078748000	\$724,661	\$31,294	\$39,369	\$795,324
Total Attending ADM: 78.272	Per ADM Amounts:	\$9,258	\$400	\$503	\$10,161
Career Success Schools	078524000	\$4,763,687	\$359,004	\$690,602	\$5,813,293
Total Attending ADM: 886.400	Per ADM Amounts:	\$5,374	\$405	\$779	\$6,558
Challenge Foundation Academies of Arizona, Inc.	078550000	\$306,860	\$12,499	\$354,600	\$673,959
Total Attending ADM: 0.000	Per ADM Amounts:				
Challenge School, Inc.	078772000	\$3,472,861	\$138,437	\$238,740	\$3,850,038
Total Attending ADM: 550.840	Per ADM Amounts:	\$6,305	\$251	\$433	\$6,989
Challenger Basic School, Inc.	078957000	\$1,577,587	\$71,745	\$42,166	\$1,691,498
Total Attending ADM: 226.822	Per ADM Amounts:	\$6,955	\$316	\$186	\$7,457
Champion Schools, Inc.	078785000	\$1,844,479	\$100,393	\$0	\$1,944,872
Total Attending ADM: 276.145	Per ADM Amounts:	\$6,679	\$364	\$0	\$7,043
Chandler Preparatory Academy	078515000	\$3,758,314	\$182,181	\$35,817	\$3,976,312
Total Attending ADM: 546.590	Per ADM Amounts:	\$6,876	\$333	\$66	\$7,275
Choice Academies, Inc.	078549000	\$1,389,457	\$48,188	\$226,767	\$1,664,412
Total Attending ADM: 184.210	Per ADM Amounts:	\$7,543	\$262	\$1,231	\$9,035
Choice Education & Development Corp Sequoia	078744000	\$1,768,463	\$27,339	\$5,852	\$1,801,654
Total Attending ADM: 67.562	Per ADM Amounts:	\$26,175	\$405	\$87	\$26,667
Choice Education and Development Corporation -	078916000	\$1,248,114	\$47,886	\$85,209	\$1,381,209
Total Attending ADM: 117.658	Per ADM Amounts:	\$10,608	\$407	\$724	\$11,739
Choice Education and Development Corporation -	078915000	\$6,213,457	\$305,320	\$675,627	\$7,194,404
Total Attending ADM: 646.185	Per ADM Amounts:	\$9,616	\$472	\$1,046	
Choice Education and Development Corporation -	078917000	\$1,338,101	\$49,075	\$234,282	
Total Attending ADM: 188.905	Per ADM Amounts:	\$7,083	\$260	\$1,240	
Choice Education and Development Corporation	078971000	\$2,255,987	\$154,166	\$66,488	
Total Attending ADM: 353.220	Per ADM Amounts:	\$6,387	\$436	\$188	
Cholla Academy	078995000	\$1,729,209	\$129,061	\$0	
Total Attending ADM: 253.855	Per ADM Amounts:	\$6,812	\$508	\$0	
Concordia Charter School, Inc.	078530000	\$417,504	\$14,858	\$23,024	
Total Attending ADM: 44.550	Per ADM Amounts:	\$9,372	\$334	\$517	
Cornerstone Charter School,Inc	078994000	\$1,291,966	\$117,211	\$197,908	\$1,607,085
Total Attending ADM: 166.502	Per ADM Amounts:	\$7,759	\$704	\$1,189	\$9,652
Cortez Park Charter Middle School, Inc.	078975000	\$1,277,359	\$46,643	\$107,636	
Total Attending ADM: 166.135	Per ADM Amounts:	\$7,689	\$281	\$648	
		\$2,261,742	\$114,480	\$48,883	
Country Gardens Educational Services, LLC	078513000 Per ADM Amounts:			\$40,003 \$138	
Total Attending ADM: 355.390 Crown Charter School, Inc	Per ADM Amounts:	\$6,364	\$322	\$138	
	078921000 Por ADM Amounts:	\$2,025,792 \$5,102	\$112,061 \$282		
Total Attending ADM: 397.088	Per ADM Amounts:	\$5,102	\$282	\$354	
Daisy Education Corporation dba Sonoran Science	078569000	\$848,417	\$22,581	\$16,558	\$887,556
Total Attending ADM: 74.150	Per ADM Amounts:	\$11,442	\$305	\$223	\$11,970

Expenditures by Project for Charter Sc	hools	General Projects	CSP & IIP	State & Federal Projects	Total Project Expenditures
Maricopa County					
DCS Partner, Inc. dba Destiny Community School.	078704000	\$1,143,724	\$58,618	\$77,976	
Total Attending ADM: 117.122	Per ADM Amounts:	\$9,765	\$500	\$666	
Deer Valley Charter Schools, Inc.	078934000	\$310,425	\$22,747	\$84,117	\$417,289
Total Attending ADM: 62.002	Per ADM Amounts:	\$5,007	\$367	\$1,357	
East Mesa Charter Elementary School, Inc.	078509000	\$3,846,905	\$171,163	\$369,340	
Total Attending ADM: 514.668	Per ADM Amounts:	\$7,475	\$333	\$718	
East Valley Academy	078683000	\$133,856	\$6,142	\$0	\$139,998
Total Attending ADM: 18.642	Per ADM Amounts:	\$7,180	\$329	\$0	\$7,510
E-cademie, A Charter School	078990000	\$1,182,163	\$74,184	\$521,414	\$1,777,761
Total Attending ADM: 158.442	Per ADM Amounts:	\$7,461	\$468	\$3,291	\$11,220
Edkey, Inc Pathfinder Academy	078742000	\$467,946	\$34,373	\$3,901	\$506,220
Total Attending ADM: 78.780	Per ADM Amounts:	\$5,940	\$436	\$50	\$6,426
Edkey, Inc Redwood Academy	078740000	\$677,442	\$32,462	\$54,218	\$764,122
Total Attending ADM: 60.345	Per ADM Amounts:	\$11,226	\$538	\$898	\$12,663
Educational Enterprises, Inc.	078541000	\$1,928,105	\$83,206	\$278,122	\$2,289,433
Total Attending ADM: 239.200	Per ADM Amounts:	\$8,061	\$348	\$1,163	\$9,571
Educational Options Foundation	078558000	\$698,769	\$6,502	\$5,791	\$711,062
Total Attending ADM: 0.000	Per ADM Amounts:				
EduPreneurship, Inc.	078717000	\$547,584	\$44,415	\$71,139	\$663,138
Total Attending ADM: 69.455	Per ADM Amounts:	\$7,884	\$639	\$1,024	\$9,548
Edu-Prize, Inc.	078634000	\$6,917,364	\$306,022	\$286,162	\$7,509,548
Total Attending ADM: 1,091.625	Per ADM Amounts:	\$6,337	\$280	\$262	\$6,879
E-Institute Charter Schools, Inc.	078911000	\$1,620,100	\$113,651	\$625,761	\$2,359,512
Total Attending ADM: 483.118	Per ADM Amounts:	\$3,353	\$235	\$1,295	\$4,884
El Dorado Public Charter High School	078718000	\$1,439,535	\$115,725	\$446,985	\$2,002,245
Total Attending ADM: 237.868	Per ADM Amounts:	\$6,052	\$487	\$1,879	\$8,417
Employ-Ability Unlimited, Inc.	078664000	\$1,753,096	\$116,263	\$208,616	\$2,077,975
Total Attending ADM: 277.258	Per ADM Amounts:	\$6,323	\$419	\$752	\$7,495
Esperanza Community Collegial Academy	078505000	\$302,707	\$9,856	\$102,499	
Total Attending ADM: 47.230	Per ADM Amounts:	\$6,409	\$209	\$2,170	
Espiritu Community Development Corp.	078711000	\$5,695,611	\$239,179	\$1,869,676	
Total Attending ADM: 802.495	Per ADM Amounts:	\$7,097	\$298	\$2,330	
Excalibur Charter School Inc	078901000	\$2,959,757	\$96,224	\$271,810	
Total Attending ADM: 305.122	Per ADM Amounts:	\$9,700	\$315	\$891	\$10,906
Florence Crittenton Services of Arizona, Inc.	078608000	\$1,548,807	\$92,425	\$250,033	
Total Attending ADM: 184.488	Per ADM Amounts:	\$8,395	\$501	\$1,355	
Foothills Academy	078628000	\$2,059,358	\$128,098	\$69,247	
Total Attending ADM: 307.535	Per ADM Amounts:	\$6,696	\$417	\$225	
Fountain Hills Charter School		\$875,210	\$70,048	\$13,000	
Total Attending ADM: 123.075	078755000 Per ADM Amounts:	\$073,210 \$7,111	\$569	\$10,000	
				\$100	
Freedom Academy, Inc.	078528000	\$2,095,473	\$93,140		
Total Attending ADM: 243.995	Per ADM Amounts:	\$8,588	\$382	\$0	
Friendly House, Inc.	078611000	\$1,543,578	\$53,825	\$644,775	
Total Attending ADM: 246.700	Per ADM Amounts:	\$6,257	\$218	\$2,614	
GAR, LLC dba Student Choice High School	078679000	\$441,637	\$41,522	\$2,980	
Total Attending ADM: 120.108	Per ADM Amounts:	\$3,677	\$346	\$25	
Gem Charter School, Inc.	078774000	\$397,010	\$20,820	\$10,378	
Total Attending ADM: 65.225	Per ADM Amounts:	\$6,087	\$319	\$159	\$6,565

Expenditures by Project for Charter Sc	hools	General Projects	CSP & IIP	State & Federal Projects	Total Project Expenditures
Maricopa County				-	
Genesis Program, Inc.	078708000	\$894,116	\$56,474	\$475,933	\$1,426,523
Total Attending ADM: 174.668	Per ADM Amounts:	\$5,119	\$323	\$2,725	\$8,167
Gilbert Arts Academy Public Charter Elementary	078570000	\$912,761	\$47,619	\$251,468	\$1,211,848
Total Attending ADM: 138.902	Per ADM Amounts:	\$6,571	\$343	\$1,810	\$8,724
Glendale Preparatory Academy	078540000	\$1,634,775	\$89,227	\$15,426	\$1,739,428
Total Attending ADM: 265.110	Per ADM Amounts:	\$6,166	\$337	\$58	\$6,561
Global Renaissance Academy of Distinguished	078663000	\$576,814	\$18,957	\$6,982	\$602,753
Total Attending ADM: 52.312	Per ADM Amounts:	\$11,026	\$362	\$133	\$11,522
Happy Valley School, Inc.	078998000	\$3,415,703	\$178,249	\$888,052	\$4,482,004
Total Attending ADM: 638.345	Per ADM Amounts:	\$5,351	\$279	\$1,391	\$7,021
Heritage Academy, Inc.	078712000	\$3,201,294	\$170,676	\$0	\$3,371,970
Total Attending ADM: 503.825	Per ADM Amounts:	\$6,354	\$339	\$0	\$6,693
Heritage Elementary School	078985000	\$6,168,849	\$205,876	\$617,971	\$6,992,696
Total Attending ADM: 977.958	Per ADM Amounts:	\$6,308	\$211	\$632	\$7,150
Horizon Community Learning Center, Inc.	078752000	\$9,059,492	\$521,168	\$140,561	\$9,721,221
Total Attending ADM: 1,460.310	Per ADM Amounts:	\$6,204	\$357	\$96	\$6,657
Humanities and Sciences Academy of the United	078713000	\$2,380,302	\$82,981	\$0	\$2,463,283
Total Attending ADM: 209.712	Per ADM Amounts:	\$11,350	\$396	\$0	\$11,746
Imagine Charter Elementary at Camelback, Inc.	078519000	\$3,056,767	\$28,426	\$680,607	\$3,765,800
Total Attending ADM: 310.332	Per ADM Amounts:	\$9,850	\$92	\$2,193	
Imagine Charter Elementary at Desert West, Inc.	078520000	\$4,032,559	\$131,322	\$984,176	
Total Attending ADM: 512.190	Per ADM Amounts:	\$7,873	\$256	\$1,922	
Imagine Elementary at Avondale, LLC	078535000	\$3,329,172	\$85,738	\$4,260	
Total Attending ADM: 361.528	Per ADM Amounts:	\$9,209	\$237	\$12	
Imagine Elementary at Coolidge, LLC	078536000	\$3,268,882	\$114,959	\$5,337	
Total Attending ADM: 400.550	Per ADM Amounts:	\$8,161	\$287	\$13	
Imagine Elementary at Tempe, Inc.	078523000	\$2,434,917	\$83,614	\$612,690	\$3,131,221
Total Attending ADM: 252.855	Per ADM Amounts:	\$9,630	\$331	\$2,423	
Imagine Middle at Avondale, LLC	078553000	\$380,117	\$7,462	\$0	
Total Attending ADM: 0.000	Per ADM Amounts:	<i>\\\\\\\\\\\\\\\\\\\\\\\\\\\\\\\\\\\\\</i>	¢1,102	ψŪ	<i>\\\\\\\\\\\\\\\\\\\\\\\\\\\\\\\\\\\\\</i>
Imagine Middle at Camelback, LLC	078531000	\$739,632	\$18,073	\$0	\$757,705
Total Attending ADM: 129.038	Per ADM Amounts:	\$5,732	\$140	¢0 \$0	
Imagine Middle at Coolidge, LLC		\$919,114	\$36,055	\$0 \$0	
Total Attending ADM: 123.475	078547000 Per ADM Amounts:	\$919,114 \$7,444	\$292	\$0 \$0	
Imagine Middle at Desert West, LLC		\$1,237,464	\$48,242	\$85,336	
5	078532000 Per ADM Amounts:		\$40,242 \$242	\$429	
Total Attending ADM: 199.070		\$6,216		· · · · · · · · · · · · · · · · · · ·	\$6,887
Imagine Middle at East Mesa, Inc.	078521000	\$471,833	\$19,933	\$40,089 \$595	
Total Attending ADM: 68.498	Per ADM Amounts:	\$6,888	\$291	\$585	
Imagine Middle at Superstition, LLC	078552000	\$416,733	\$7,208	\$0	\$423,941
Total Attending ADM: 0.000	Per ADM Amounts:	\$4 557 044			¢4.077.000
Imagine Middle at Surprise, Inc.	078522000	\$1,557,944	\$45,048	\$274,371	\$1,877,363
Total Attending ADM: 186.005	Per ADM Amounts:	\$8,376	\$242	\$1,475	
Imagine Preparatory at Superstition, LLC	078537000	\$2,260,137	\$32,311	\$0	
Total Attending ADM: 105.972	Per ADM Amounts:	\$21,328	\$305	\$0	
Imagine Preparatory High School at Surprise, LLC	078538000	\$2,619,391	\$65,279	\$0	
Total Attending ADM: 131.015	Per ADM Amounts:	\$19,993	\$498	\$0	
Integrity Education Incorporated	078751000	\$471,355	\$53,385	\$70,879	\$595,619
Total Attending ADM: 65.210	Per ADM Amounts:	\$7,228	\$819	\$1,087	\$9,134

Expenditures by Project for Charter Sc	hools	General Projects	CSP & IIP	State & Federal Projects	Total Project Expenditures
Maricopa County					
Intelli-School, Inc.	078741000	\$1,108,977	\$53,844	\$58,287	
Total Attending ADM: 146.785	Per ADM Amounts:	\$7,555	\$367	\$397	. ,
International Commerce Secondary Schools, Inc.	078710000	\$2,121,036	\$163,270	\$0	\$2,284,306
Total Attending ADM: 417.865	Per ADM Amounts:	\$5,076	\$391	\$0	
James Madison Preparatory School	078795000	\$1,394,850	\$75,193	\$39,679	\$1,509,722
Total Attending ADM: 190.980	Per ADM Amounts:	\$7,304	\$394	\$208	\$7,905
James Sandoval Preparatory High School	078928000	\$1,298,876	\$66,072	\$94,393	\$1,459,341
Total Attending ADM: 151.192	Per ADM Amounts:	\$8,591	\$437	\$624	\$9,652
Kachina Country Day School	078753000	\$840,128	\$44,817	\$21,960	\$906,905
Total Attending ADM: 134.632	Per ADM Amounts:	\$6,240	\$333	\$163	\$6,736
Keystone Montessori Charter School, Inc.	078779000	\$2,700,789	\$74,486	\$304,437	\$3,079,712
Total Attending ADM: 200.628	Per ADM Amounts:	\$13,462	\$371	\$1,517	\$15,350
Khalsa Montessori Elementary Schools	078759000	\$1,075,300	\$53,177	\$30,679	\$1,159,156
Total Attending ADM: 146.565	Per ADM Amounts:	\$7,337	\$363	\$209	\$7,909
LEAD Charter Schools	078968000	\$3,683,689	\$195,989	\$358,824	\$4,238,502
Total Attending ADM: 606.765	Per ADM Amounts:	\$6,071	\$323	\$591	\$6,985
Legacy Education Group	078507000	\$1,903,983	\$56,724	\$0	\$1,960,707
Total Attending ADM: 156.255	Per ADM Amounts:	\$12,185	\$363	\$0	\$12,548
Legacy Schools	078685000	\$1,931,587	\$89,996	\$0	\$2,021,583
Total Attending ADM: 282.410	Per ADM Amounts:	\$6,840	\$319	\$0	\$7,158
Liberty Arts Academy Public Charter Elementary	078571000	\$1,016,766	\$56,367	\$281,516	\$1,354,649
Total Attending ADM: 166.438	Per ADM Amounts:	\$6,109	\$339	\$1,691	
Liberty Traditional Charter School	078784000	\$2,669,794	\$77,310	\$456,080	\$3,203,184
Total Attending ADM: 380.975	Per ADM Amounts:	\$7,008	\$203	\$1,197	
Life Skills Center of Arizona, Inc. dba Life Skills	078980000	\$2,094,204	\$151,598	\$0	
Total Attending ADM: 338.300	Per ADM Amounts:	\$6,190	\$448	\$0	
Little Lamb Community School	078997000	\$1,144,909	\$36,821	\$294,857	
Total Attending ADM: 176.205	Per ADM Amounts:	\$6,498	\$209	\$1,673	
Maricopa County Community College District dba	078647000	\$1,363,930	\$124,720	\$191,902	
Total Attending ADM: 239.480	Per ADM Amounts:	\$5,695	\$521	\$801	
Maricopa County Community College District on	078743000	\$482,859	\$34,212	\$5,225	
Total Attending ADM: 77.442	Per ADM Amounts:	\$6,235	\$442	\$67	
Maya Public Charter High School		\$2,665,250	\$223,309	\$1,000,495	
Total Attending ADM: 466.645	078949000 Per ADM Amounts:	\$5,712	\$479	\$1,000,433	
Mesa Preparatory Academy, Inc.		\$1,876,047	\$94,786	\$18,263	
	078527000 Per ADM Amounts:				
Total Attending ADM: 284.512		\$6,594	\$333	\$64	
Metropolitan Arts Institute, Inc.	078906000	\$1,299,248	\$96,864	\$381,650	
Total Attending ADM: 247.785	Per ADM Amounts:	\$5,243	\$391	\$1,540	
Midtown Primary School	078976000	\$550,575	\$41,576	\$97,552	
Total Attending ADM: 86.238	Per ADM Amounts:	\$6,384	\$482	\$1,131	
Milestones Charter School	078791000	\$2,326,393	\$91,648	\$55,709	
Total Attending ADM: 263.918	Per ADM Amounts:	\$8,815	\$347	\$211	
Mission Charter School, Inc.	078904000	\$2,392,081	\$128,244	\$752,682	
Total Attending ADM: 520.420	Per ADM Amounts:	\$4,596	\$246	\$1,446	
Montessori Academy, Inc.	078977000	\$900,449	\$3,302	\$17,649	\$921,400
Total Attending ADM: 90.158	Per ADM Amounts:	\$9,987	\$37	\$196	\$10,220
Montessori Day Public Schools Chartered, Inc.	078758000	\$1,501,898	\$105,579	\$184,543	\$1,792,020
Total Attending ADM: 219.072	Per ADM Amounts:	\$6,856	\$482	\$842	\$8,180

Expenditures by Project for Charter Sch	ools	General Projects	CSP & IIP	State & Federal Projects	Total Project Expenditures
Maricopa County					
Montessori Education Centre Charter School	078763000	\$2,465,332	\$82,536	\$72,500	\$2,620,368
Total Attending ADM: 393.375	Per ADM Amounts:	\$6,267	\$210	\$184	\$6,661
Montessori House, Inc.	078936000	\$261,360	\$12,623	\$9,916	\$283,899
Total Attending ADM: 35.415	Per ADM Amounts:	\$7,380	\$356	\$280	\$8,016
Montezuma Public Charter Middle School	078982000	\$88,342	\$11,707	\$15,670	\$115,719
Total Attending ADM: 16.562	Per ADM Amounts:	\$5,334	\$707	\$946	\$6,987
Morrison Education Group, Inc.	078556000	\$565,343	\$11,296	\$431,384	\$1,008,023
Total Attending ADM: 0.000	Per ADM Amounts:				
New Destiny Leadership Charter School	078555000	\$192,874	\$4,041	\$0	\$196,915
Total Attending ADM: 0.000	Per ADM Amounts:				
New Horizon School for the Performing Arts	078771000	\$1,017,233	\$32,681	\$142,163	\$1,192,077
Total Attending ADM: 134.740	Per ADM Amounts:	\$7,550	\$243	\$1,055	\$8,847
New School For The Arts	078903000	\$1,407,664	\$71,403	\$325,717	\$1,804,784
Total Attending ADM: 197.205	Per ADM Amounts:	\$7,138	\$362	\$1,652	\$9,152
New School for the Arts Middle School	078981000	\$319,754	\$25,057	\$117,672	\$462,483
Total Attending ADM: 71.560	Per ADM Amounts:	\$4,468	\$350	\$1,644	\$6,463
New World Educational Center	078760000	\$1,589,852	\$80,523	\$261,369	\$1,931,744
Total Attending ADM: 253.748	Per ADM Amounts:	\$6,265	\$317	\$1,030	
Noah Webster Basic School	078930000	\$6,546,363	\$325,497	\$377,132	
Total Attending ADM: 1,042.820	Per ADM Amounts:	\$6,278	\$312	\$362	
North Star Charter School, Inc.	078945000	\$929,692	\$48,586	\$206,958	
Total Attending ADM: 134.702	Per ADM Amounts:	\$6,902	\$361	\$1,536	
Ombudsman Educational Services, LTD, a	078563000	\$1,709,281	\$141,741	\$6,090	
Total Attending ADM: 218.940	Per ADM Amounts:	\$7,807	\$647	\$28	
Ombudsman Educational Services, Ltd.,a subsidiary	078767000	\$2,002,726	\$156,566	\$440	
Total Attending ADM: 316.865	Per ADM Amounts:	\$6,320	\$494	\$1	\$6,816
OMEGA SCHOOLS d.b.a. Omega Academy, Inc.	078603000	\$3,300,109	\$57,825	\$1,327,928	
Total Attending ADM: 434.360	Per ADM Amounts:	\$7,598	\$133	\$3,057	
Opportunities for Youth, Inc.		\$526,010	\$6,842	\$184,119	
Total Attending ADM: 0.000	078557000 Per ADM Amounts:	\$520,010	φ0,04Z	\$104,119	\$710,971
P.L.C. Charter Schools		¢5 402 906	\$256,489	\$697,676	¢6 256 071
	078907000	\$5,402,806 \$5,205			
Total Attending ADM: 1,018.480	Per ADM Amounts:	\$5,305	\$252	\$685	
Pan-American Elementary Charter	078940000	\$2,663,573	\$180,817	\$539,897	
Total Attending ADM: 390.688	Per ADM Amounts:	\$6,818	\$463	\$1,382	
Paragon Education Corporation	078544000	\$2,468,685	\$102,430	\$364,587	
Total Attending ADM: 343.882	Per ADM Amounts:	\$7,179	\$298	\$1,060	
Paragon Management, Inc.	078912000	\$8,286,380	\$476,703	\$440,325	
Total Attending ADM: 1,408.298	Per ADM Amounts:	\$5,884	\$338	\$313	
Paramount Education Studies Inc	078905000	\$2,152,314	\$101,832	\$0	
Total Attending ADM: 346.518	Per ADM Amounts:	\$6,211	\$294	\$0	
Partnership with Parents, Inc., dba Desert Heights	078621000	\$3,484,058	\$142,811	\$274,539	
Total Attending ADM: 483.155	Per ADM Amounts:	\$7,211	\$296	\$568	
PAS Charter, Inc., dba Intelli-School	078963000	\$2,196,872	\$96,634	\$71,734	\$2,365,240
Total Attending ADM: 171.722	Per ADM Amounts:	\$12,793	\$563	\$418	\$13,774
Pathfinder Charter School Foundation	078792000	\$3,489,403	\$136,450	\$472,013	\$4,097,866
Total Attending ADM: 479.380	Per ADM Amounts:	\$7,279	\$285	\$985	\$8,548
Patriot Academy, Inc.	078733000	\$643,195	\$19,440	\$6,792	\$669,427
Total Attending ADM: 105.508	Per ADM Amounts:	\$6,096	\$184	\$64	\$6,345

Expenditures by Project for Charter So	chools	General Projects	CSP & IIP	State & Federal Projects	Total Project Expenditures
Maricopa County					
Phoenix Advantage Charter School, Inc.	078714000	\$3,674,843	\$223,546	\$676,869	\$4,575,258
Total Attending ADM: 523.475	Per ADM Amounts:	\$7,020	\$427	\$1,293	\$8,740
Phoenix Collegiate Academy, Inc.	078559000	\$533,711	\$22,086	\$42,390	\$598,187
Total Attending ADM: 0.000	Per ADM Amounts:				
Phoenix Education Management, LLC,	078716000	\$6,034,813	\$182,818	\$7,549	\$6,225,180
Total Attending ADM: 632.598	Per ADM Amounts:	\$9,540	\$289	\$12	\$9,841
Phoenix School of Academic Excellence The	078776000	\$733,310	\$40,039	\$123,020	\$896,369
Total Attending ADM: 100.665	Per ADM Amounts:	\$7,285	\$398	\$1,222	\$8,904
Pillar Charter School	078504000	\$246,824	\$8,045	\$38,323	\$293,192
Total Attending ADM: 23.108	Per ADM Amounts:	\$10,681	\$348	\$1,658	\$12,688
Pinnacle Education-Mesa, Inc.	078720000	\$624,924	\$33,172	\$0	\$658,096
Total Attending ADM: 83.052	Per ADM Amounts:	\$7,524	\$399	\$0	\$7,924
Pinnacle Education-Tempe, Inc.	078726000	\$4,786,752	\$366,589	\$0	\$5,153,341
Total Attending ADM: 1,224.828	Per ADM Amounts:	\$3,908	\$299	\$0	\$4,207
Pinnacle Education-WMCB, Inc.	078920000	\$625,491	\$44,534	\$0	\$670,025
Total Attending ADM: 110.648	Per ADM Amounts:	\$5,653	\$402	\$0	
Pointe Educational Services	078925000	\$6,618,951	\$365,008	\$180,913	\$7,164,872
Total Attending ADM: 1,235.288	Per ADM Amounts:	\$5,358	\$295	\$146	\$5,800
Precision Academy Systems, Inc	078670000	\$3,430,704	\$282,883	\$459,246	\$4,172,833
Total Attending ADM: 504.155	Per ADM Amounts:	\$6,805	\$561	\$911	\$8,277
Premier Charter High School	078939000	\$1,518,229	\$107,893	\$318,837	\$1,944,959
Total Attending ADM: 272.445	Per ADM Amounts:	\$5,573	\$396	\$1,170	\$7,139
Primavera Technical Learning Center	078926000	\$16,563,846	\$744,575	\$358,083	\$17,666,504
Total Attending ADM: 3,874.270	Per ADM Amounts:	\$4,275	\$192	\$92	\$4,560
Research Based Education Corporation	078560000	\$439,237	\$16,512	\$51,750	\$507,499
Total Attending ADM: 0.000	Per ADM Amounts:	φ+00,201	ψ10,012	<i>ф</i> от,700	φ001,400
Rosefield Charter Elementary School, Inc.		\$3,498,338	\$312,080	\$1,197,404	\$5,007,822
Total Attending ADM: 0.000	078508000 Per ADM Amounts:	ψ0,490,000	ψ312,000	ψ1,197,404	\$3,007,02Z
RSD Charter School, Inc.		\$1,142,906	\$103,785	\$259,314	\$1,506,005
Total Attending ADM: 198.502	078735000 Per ADM Amounts:	\$1,142,900	\$103,783	\$2,39,314	
Sage Academy, Inc.		\$456,922	\$14,560	\$6,041	·
5	078688000				\$477,523 \$10,472
Total Attending ADM: 45.595	Per ADM Amounts:	\$10,021	\$319	\$132	
Salt River Pima-Maricopa Community Schools	078656000	\$5,021,237	\$96,522	\$2,855,573	\$7,973,332
Total Attending ADM: 287.485	Per ADM Amounts:	\$17,466	\$336	\$9,933	\$27,735
San Tan Montessori School, Inc.	078539000	\$767,833	\$17,510	\$26,415	\$811,758
Total Attending ADM: 76.278	Per ADM Amounts:	\$10,066	\$230	\$346	\$10,642
SC Jensen Corporation, Inc. dba Intelli-School	078962000	\$568,081	\$26,205	\$22,879	\$617,165
Total Attending ADM: 45.438	Per ADM Amounts:	\$12,502	\$577	\$504	\$13,583
Scottsdale Horizons Charter School	078734000	\$997,247	\$27,262	\$73,735	\$1,098,244
Total Attending ADM: 113.220	Per ADM Amounts:	\$8,808	\$241	\$651	\$9,700
Scottsdale Preparatory Academy	078533000	\$2,965,045	\$124,113	\$25,001	\$3,114,159
Total Attending ADM: 380.330	Per ADM Amounts:	\$7,796	\$326	\$66	\$8,188
Self Development Charter School	078796000	\$0	\$86,852	\$0	\$86,852
Total Attending ADM: 271.280	Per ADM Amounts:	\$0	\$320	\$0	·
Sequoia Choice Schools, LLLP	078705000	\$6,157,504	\$245,489	\$0	\$6,402,993
Total Attending ADM: 873.680	Per ADM Amounts:	\$7,048	\$281	\$0	\$7,329
Sierra Vista Charter School, Inc.	078973000	\$2,778,646	\$90,402	\$158,111	\$3,027,159
Total Attending ADM: 388.238	Per ADM Amounts:	\$7,157	\$233	\$407	\$7,797

Expenditures by Project for Charter So	chools	General Projects	CSP & IIP	State & Federal Projects	Total Project Expenditures
Maricopa County				-	
Skyline Gila River Schools, LLC	078566000	\$1,032,592	\$24,562	\$265,918	\$1,323,072
Total Attending ADM: 131.068	Per ADM Amounts:	\$7,878	\$187	\$2,029	\$10,095
Skyline Schools, Inc.	078914000	\$3,633,958	\$161,426	\$818,235	\$4,613,619
Total Attending ADM: 273.272	Per ADM Amounts:	\$13,298	\$591	\$2,994	\$16,883
Sonoran Desert School	078786000	\$404,210	\$42,413	\$112,779	\$559,402
Total Attending ADM: 92.108	Per ADM Amounts:	\$4,388	\$460	\$1,224	\$6,073
South Pointe Public Charter Elementary School	078999000	\$1,813,454	\$120,403	\$779,314	\$2,713,171
Total Attending ADM: 335.260	Per ADM Amounts:	\$5,409	\$359	\$2,325	\$8,093
South Pointe Public Charter Junior High School	078765000	\$1,192,888	\$67,850	\$413,399	\$1,674,137
Total Attending ADM: 0.000	Per ADM Amounts:				
StarShine Academy	078992000	\$1,724,729	\$57,431	\$0	\$1,782,160
Total Attending ADM: 146.818	Per ADM Amounts:	\$11,747	\$391	\$0	\$12,139
Stepping Stones Academy	078781000	\$890,748	\$52,034	\$12,323	\$955,105
Total Attending ADM: 160.565	Per ADM Amounts:	\$5,548	\$324	\$77	\$5,948
Success School	078924000	\$2,980,288	\$232,980	\$481,318	\$3,694,586
Total Attending ADM: 444.132	Per ADM Amounts:	\$6,710	\$525	\$1,084	\$8,319
Summit Public Charter High School	078952000	\$2,013,399	\$144,448	\$648,747	\$2,806,594
Total Attending ADM: 341.475	Per ADM Amounts:	\$5,896	\$423	\$1,900	\$8,219
Superior School	078923000	\$674,893	\$120,321	\$148,942	\$944,156
Total Attending ADM: 90.828	Per ADM Amounts:	\$7,430	\$1,325	\$1,640	\$10,395
Teleos Preparatory Academy	078551000	\$2,063,906	\$192,996	\$62,746	\$2,319,648
Total Attending ADM: 233.665	Per ADM Amounts:	\$8,833	\$826	\$269	\$9,927
Tempe Accelerated Public Charter High School	078954000	\$1,559,502	\$119,156	\$526,417	\$2,205,075
Total Attending ADM: 252.795	Per ADM Amounts:	\$6,169	\$471	\$2,082	\$8,723
Tempe Preparatory Academy	078761000	\$2,955,334	\$113,325	\$0	\$3,068,659
Total Attending ADM: 330.565	Per ADM Amounts:	\$8,940	\$343	\$0	\$9,283
Tempe Preparatory Junior Academy	078545000	\$414,901	\$20,162	\$0	
Total Attending ADM: 64.648	Per ADM Amounts:	\$6,418	\$312	\$0	
Tertulia	078747000	\$1,509,502	\$36,349	\$299,222	
Total Attending ADM: 190.852	Per ADM Amounts:	\$7,909	\$190	\$1,568	
The Odyssey Preparatory Academy, Inc.	078561000	\$2,833,743	\$115,176	\$54,089	
Total Attending ADM: 0.000	Per ADM Amounts:	* ,, -	* - <i>)</i> -	· · · · · · ·	÷-,,
Twenty First Century Charter School, Inc. dba:	078630000	\$682,564	\$39,686	\$188,661	\$910,911
Total Attending ADM: 120.995	Per ADM Amounts:	\$5,641	\$328	\$1,559	
Twenty First Century Charter Schools, Inc.	078944000	\$403,564	\$11,926	\$69,732	
Total Attending ADM: 36.195	Per ADM Amounts:	\$11,150	\$329	\$1,927	
University Public Schools, Inc.	078546000	\$6,408,067	\$223,980	\$324,561	
Total Attending ADM: 876.312	Per ADM Amounts:	\$7,313	\$256	\$370	
US Mental Math Federation Incorp	078572000	\$516,871	\$1,998	\$0	
Total Attending ADM: 79.338	Per ADM Amounts:	\$6,515	\$25	\$0 \$0	
Valley Academy, Inc.		\$2,788,196	\$337,414	\$971,229	\$4,096,839
Total Attending ADM: 729.345	078749000 Per ADM Amounts:	\$3,823	\$463	\$1,332	
Valley of the Sun Waldorf Education Association,		\$1,425,367	\$66,094	\$41,201	\$1,532,662
Total Attending ADM: 202.932	078964000 Per ADM Amounts:	\$1,423,307 \$7,024	\$00,094	\$203	
Vector School District, Inc.			\$326	\$203 \$109,130	
·	078562000 Per ADM Amounts:	\$312,875	ΦΙ Ο, Ι <i>Ι</i> 4	φ109,130	\$432,179
Total Attending ADM: 0.000		¢600.940	¢26 667	¢050 000	¢007.000
Ventana Academic Charter School	078609000	\$692,812 \$6.260	\$36,667	\$258,390 \$2,328	
Total Attending ADM: 110.522	Per ADM Amounts:	\$6,269	\$332	\$2,338	\$8,938

Expenditures by Project for Charter Schools		General Projects	CSP & IIP	State & Federal Projects	Total Project Expenditures
Maricopa County					
Veritas Preparatory Academy	078984000	\$2,684,309	\$114,902	\$28,636	\$2,827,847
Total Attending ADM: 333.208	Per ADM Amounts:	\$8,056	\$345	\$86	\$8,487
Vicki A. Romero High School	078775000	\$1,913,095	\$202,373	\$1,890,221	\$4,005,689
Total Attending ADM: 363.770	Per ADM Amounts:	\$5,259	\$556	\$5,196	\$11,012
Victory High School, Inc.	078757000	\$292,450	\$26,309	\$20,881	\$339,640
Total Attending ADM: 27.412	Per ADM Amounts:	\$10,669	\$960	\$762	\$12,390
Villa Montessori Charter School	078715000	\$5,026,832	\$147,449	\$90,775	\$5,265,056
Total Attending ADM: 453.485	Per ADM Amounts:	\$11,085	\$325	\$200	\$11,610
Vista Charter School	078960000	\$342,473	\$8,433	\$24,215	\$375,121
Total Attending ADM: 27.188	Per ADM Amounts:	\$12,596	\$310	\$891	\$13,797
Vista Grove Preparatory Academy Public Charter	078567000	\$1,164,069	\$33,602	\$234,331	\$1,432,002
Total Attending ADM: 118.012	Per ADM Amounts:	\$9,864	\$285	\$1,986	\$12,134
Vista Grove Preparatory Academy Public Charter	078946000	\$176,688	\$12,267	\$72,521	\$261,476
Total Attending ADM: 36.758	Per ADM Amounts:	\$4,807	\$334	\$1,973	\$7,113
West Gilbert Charter Elementary School, Inc.	078935000	\$3,111,248	\$165,765	\$195,842	\$3,472,855
Total Attending ADM: 388.395	Per ADM Amounts:	\$8,011	\$427	\$504	\$8,942
West Gilbert Charter Middle School, Inc.	078974000	\$646,220	\$36,323	\$41,109	\$723,652
Total Attending ADM: 104.100	Per ADM Amounts:	\$6,208	\$349	\$395	\$6,952
West Valley Arts and Technology Academy, Inc.	078548000	\$1,568,448	\$75,128	\$240,562	\$1,884,138
Total Attending ADM: 259.178	Per ADM Amounts:	\$6,052	\$290	\$928	\$7,270
Westwind Children's Services	078773000	\$2,077,472	\$103,366	\$241,185	\$2,422,023
Total Attending ADM: 274.068	Per ADM Amounts:	\$7,580	\$377	\$880	\$8,837
Westwind Middle School Academy	078931000	\$346,214	\$24,399	\$56,805	\$427,418
Total Attending ADM: 55.095	Per ADM Amounts:	\$6,284	\$443	\$1,031	\$7,758
Youngtown Public Charter School	078933000	\$937,232	\$39,602	\$36,227	\$1,013,061
Total Attending ADM: 143.792	Per ADM Amounts:	\$6,518	\$275	\$252	\$7,045
Maricopa Totals		\$474,705,108	\$24,112,539	\$58,515,323	\$557,332,970
Total Attending ADM: 69,459.343	Per ADM Amounts:	\$6,834	\$347	\$842	\$8,024

Expenditures by Project for Charter Schools Mohave County		General Projects	CSP & IIP	State & Federal Projects	Total Project Expenditures
Academy of Building Industries, Inc.	088704000	\$598,107	\$52,184	\$253,540	\$903,831
Total Attending ADM: 105.008	Per ADM Amounts:	\$5,696	\$497	\$2,414	\$8,607
Kingman Academy Of Learning	088620000	\$7,216,334	\$438,643	\$659,570	\$8,314,547
Total Attending ADM: 1,405.945	Per ADM Amounts:	\$5,133	\$312	\$469	\$5,914
Lake Havasu Charter School, Inc.	088750000	\$726,060	\$73,562	\$0	\$799,622
Total Attending ADM: 105.285	Per ADM Amounts:	\$6,896	\$699	\$0	\$7,595
Masada Charter School, Inc.	088759000	\$2,378,915	\$140,292	\$342,641	\$2,861,848
Total Attending ADM: 449.675	Per ADM Amounts:	\$5,290	\$312	\$762	\$6,364
Mohave Accelerated Elementary School, Inc.	088703000	\$1,228,117	\$71,584	\$160,070	\$1,459,771
Total Attending ADM: 164.280	Per ADM Amounts:	\$7,476	\$436	\$974	\$8,886
Mohave Accelerated Learning Center	088758000	\$2,531,373	\$108,210	\$437,090	\$3,076,673
Total Attending ADM: 378.960	Per ADM Amounts:	\$6,680	\$286	\$1,153	\$8,119
Telesis Center for Learning, Inc.	088702000	\$1,956,591	\$108,138	\$213,649	\$2,278,378
Total Attending ADM: 306.640	Per ADM Amounts:	\$6,381	\$353	\$697	\$7,430
Young Scholars Academy Charter School Corp.	088755000	\$2,136,547	\$112,257	\$133,366	\$2,382,170
Total Attending ADM: 404.180	Per ADM Amounts:	\$5,286	\$278	\$330	\$5,894
Mohave Totals		\$18,772,044	\$1,104,870	\$2,199,926	\$22,076,840
Total Attending ADM: 3,319.973	Per ADM Amounts:	\$5,654	\$333	\$663	\$6,650

Expenditures by Project for Charter Schools		General Projects	CSP & IIP	State & Federal Projects	Total Project Expenditures
Navajo County		***	<u> </u>	<u> </u>	.
Career Development, Inc.	098745000	\$665,964	\$56,798	\$640,148	\$1,362,910
Total Attending ADM: 119.262	Per ADM Amounts:	\$5,584	\$476	\$5,368	\$11,428
Developing Innovations in Navajo Education, Inc.	098651000	\$154,458	\$11,233	\$191,410	\$357,101
Total Attending ADM: 24.260	Per ADM Amounts:	\$6,367	\$463	\$7,890	\$14,720
Founding Fathers Academies, Inc	098750000	\$1,327,905	\$53,268	\$473,529	\$1,854,702
Total Attending ADM: 164.572	Per ADM Amounts:	\$8,069	\$324	\$2,877	\$11,270
Little Singer Community School Board Inc.	098748000	\$156,479	\$2,807	\$173,925	\$333,211
Total Attending ADM: 30.110	Per ADM Amounts:	\$5,197	\$93	\$5,776	\$11,066
Shonto Governing Board of Education, Inc.	098747000	\$7,321,905	\$76,992	\$2,257,028	\$9,655,925
Total Attending ADM: 0.000	Per ADM Amounts:				
Shonto Governing Board of Education, Inc.	098746000	\$1,647,768	\$45,191	\$149,684	\$1,842,643
Total Attending ADM: 133.225	Per ADM Amounts:	\$12,368	\$339	\$1,124	\$13,831
Successful Beginnings Charter School	098751000	\$202,982	\$5,725	\$0	\$208,707
Total Attending ADM: 0.000	Per ADM Amounts:				
Navajo Totals		\$11,477,461	\$252,014	\$3,885,724	\$15,615,199
Total Attending ADM: 471.429	Per ADM Amounts:	\$24,346	\$535	\$8,242	\$33,123

Expenditures by Project for Charter Sch	nools	General Projects	CSP & IIP	State & Federal Projects	Total Project Expenditures
Pima County		4045 000	.		
A Child's View School, Inc.	108731000	\$315,903	\$19,903	\$0	. ,
Total Attending ADM: 54.858	Per ADM Amounts:	\$5,759	\$363	\$0	+ - 1
Academy Del Sol, Inc.	108734000	\$543,991	\$10,227	\$23,465	\$577,683
Total Attending ADM: 51.848	Per ADM Amounts:	\$10,492	\$197	\$453	
Academy of Math and Science, Inc.	108713000	\$1,462,832	\$91,571	\$308,805	
Total Attending ADM: 280.078	Per ADM Amounts:	\$5,223	\$327	\$1,103	+ - 1
Academy of Tucson, Inc.	108665000	\$3,934,551	\$292,487	\$49,736	
Total Attending ADM: 568.065	Per ADM Amounts:	\$6,926	\$515	\$88	\$7,529
Accelerated Elementary and Secondary Schools	108767000	\$1,083,005	\$73,635	\$0	
Total Attending ADM: 214.655	Per ADM Amounts:	\$5,045	\$343	\$0	
Allsport Academy	108716000	\$471,576	\$21,569	\$36,333	\$529,478
Total Attending ADM: 60.438	Per ADM Amounts:	\$7,803	\$357	\$601	\$8,761
American Charter Schools Foundation d.b.a. Alta	108794000	\$2,644,831	\$207,339	\$920,820	\$3,772,990
Total Attending ADM: 469.525	Per ADM Amounts:	\$5,633	\$442	\$1,961	\$8,036
Aprender Tucson	108785000	\$1,124,226	\$78,028	\$192,266	\$1,394,520
Total Attending ADM: 243.388	Per ADM Amounts:	\$4,619	\$321	\$790	\$5,730
Arizona Academy of Leadership, Inc.	108733000	\$1,538,138	\$0	\$680,970	\$2,219,108
Total Attending ADM: 228.738	Per ADM Amounts:	\$6,724	\$0	\$2,977	\$9,702
Arizona Community Development Corporation	108709000	\$8,138,860	\$362,650	\$1,155,934	\$9,657,444
Total Attending ADM: 1,385.785	Per ADM Amounts:	\$5,873	\$262	\$834	\$6,969
BASIS School, Inc.	108725000	\$3,849,765	\$190,899	\$41,974	\$4,082,638
Total Attending ADM: 649.495	Per ADM Amounts:	\$5,927	\$294	\$65	\$6,286
Blue Adobe Project	108501000	\$270,246	\$19,665	\$0	\$289,911
Total Attending ADM: 59.058	Per ADM Amounts:	\$4,576	\$333	\$0	\$4,909
Canyon Rose Academy, Inc.	108715000	\$2,285,096	\$118,169	\$0	\$2,403,265
Total Attending ADM: 349.158	Per ADM Amounts:	\$6,545	\$338	\$0	\$6,883
Carden of Tucson, Inc.	108777000	\$638,262	\$39,398	\$212,713	\$890,373
Total Attending ADM: 132.905	Per ADM Amounts:	\$4,802	\$296	\$1,600	\$6,699
Children's Success Academy, Inc.	108776000	\$418,236	\$21,893	\$49,092	\$489,221
Total Attending ADM: 79.478	Per ADM Amounts:	\$5,262	\$275	\$618	\$6,155
Compass High School, Inc.	108788000	\$2,885,007	\$143,688	\$0	\$3,028,695
Total Attending ADM: 429.212	Per ADM Amounts:	\$6,722	\$335	\$0	\$7,056
CPLC Community Schools dba Calli Ollin High	108727000	\$523,367	\$20,058	\$125,411	\$668,836
Total Attending ADM: 56.865	Per ADM Amounts:	\$9,204	\$353	\$2,205	\$11,762
CPLC Community Schools dba Hiaki High School	108505000	\$328,546	\$14,898	\$292,320	\$635,764
Total Attending ADM: 74.125	Per ADM Amounts:	\$4,432	\$201	\$3,944	\$8,577
CPLC Community Schools dba Toltecalli High	108793000	\$775,444	\$31,716	\$169,604	\$976,764
Total Attending ADM: 134.892	Per ADM Amounts:	\$5,749	\$235	\$1,257	
Daisy Education Corporation dba Sonoran Science	108666000	\$5,088,094	\$235,457	\$477,184	
Total Attending ADM: 972.808	Per ADM Amounts:	\$5,230	\$242	\$491	\$5,963
Daisy Education Corporation dba Sonoran Science	108502000	\$2,082,657	\$70,227	\$106,017	
Total Attending ADM: 0.000	Per ADM Amounts:	<i><i><i><i></i></i></i></i>	¢: 0, <u></u> :	¢,0,0	<i><i><i><i><i><i><i><i><i><i><i></i></i></i></i></i></i></i></i></i></i></i>
Desert Rose Academy,Inc.		\$2,277,629	\$118,271	\$0	\$2,395,900
Total Attending ADM: 348.755	108787000 Per ADM Amounts:	\$6,531	\$339	\$0 \$0	
Desert Sky Community School, Inc.		\$263,934	\$339 \$12,758	\$173,802	
	108732000 Per ADM Amounts:		\$12,758 \$295		
Total Attending ADM: 43.262	Per ADM Amounts:	\$6,101		\$4,017	
Desert Springs Academy	108771000	\$730,539 \$5,532	\$64,590	\$0 \$0	
Total Attending ADM: 132.300	Per ADM Amounts:	\$5,522	\$488	\$0	\$6,010

Pina County Easponte Hugh School, Inc. 108781000 \$1.383.541 S90.153 \$0 \$1.473.694 Total Attending ADM: 210.445 Per ADM Amounts: \$6.574 \$428 \$0 \$7.003 EDGE School Inc. The 108653000 \$1.445.572 \$112.986 \$170.140 \$1.928.468 Educational Impact, Inc. 108717000 \$867.085 \$38.825 \$0 \$996.910 Total Attending ADM: 227.002 Per ADM Amounts: \$7.335 \$328 \$0 \$7.663 El Centro for the Study of Primary and Secondary 108792000 \$899.926 \$33.668 \$11.425.511.027.507 El Paubio Integral - Teachting & Learning 1087921000 \$11.024.816 \$17.708 \$82.278 \$1.025.012 El Aubiding ADM: 73.322 Per ADM Amounts: \$2.043 \$346 \$8.08.871 \$1.026.92 Total Attending ADM: 73.32 Per ADM Amounts: \$2.043 \$346 \$8.68.71 Glaval Education Foundation 108721000 \$1.025.83 \$73.735 \$18.421.709 \$1.421.709 Total Attending ADM: 23.23.484 Per ADM Amounts:	Expenditures by Project for Charter Schools		General Projects	CSP & IIP	State & Federal Projects	Total Project Expenditures
Total Attending ADM: 210.445 Per ADM Amounts: \$6,574 \$428 \$0 \$7,003 EDGE School Inc. The 108653000 \$1,645.372 \$112,956 \$170,140 \$1,929,448 Educational Impact, Inc. 108717000 \$867,085 \$38,825 \$0 \$905,910 Total Attending ADM: 118,220 Per ADM Amounts: \$7,335 \$328 \$0 \$7,603 Educational Impact, Inc. 108717000 \$867,085 \$33,566 \$11,425 \$10,47,507 Total Attending ADM: 102,092 Per ADM Amounts: \$5,575 \$329 \$1,123 \$10,260 El Puetdo Integral - Traeching & Learning 1087797000 \$31,227,105 \$32,485 \$10,005 \$22,628 \$10,005 \$22,628 \$10,005 \$20,043 \$346 \$1,227 \$21,110 \$11,213 \$11,052,422 Total Attending ADM: \$1,227 \$21,110 \$11,213 \$11,052,422 \$11,010,112 \$11,010,112 \$11,012,013 \$12,228 \$11,052,428 \$12,273 \$31,010,5242 \$12,344 \$14,112,170 \$14,21,700 \$14,21,700 <th></th> <th></th> <th>• • • • • • • • •</th> <th></th> <th></th> <th></th>			• • • • • • • • •			
EDGE School Inc. The 108653000 \$1,645,372 \$112,956 \$170,140 \$1,928,468 Total Attending ADM: 227,002 Per ADM Amounts: \$7,246 \$498 \$760 \$58,485 Educational Impact, Inc. 108717000 \$807,085 \$33,885 \$10 \$500 Total Attending ADM: 118,220 Per ADM Amounts: \$7,335 \$328 \$11,425 \$1,047,507 Total Attending ADM: 102,092 Per ADM Amounts: \$8,809 \$3229 \$1,142 \$1,0260 Total Attending ADM: 102,092 Per ADM Amounts: \$5,075 \$309 \$1,488 \$63,03,08 Total Attending ADM: 51,32 Per ADM Amounts: \$5,075 \$309 \$1,421,78 \$1,105,242 Total Attending ADM: 51,32 Per ADM Amounts: \$5,047 \$346 \$1,227 \$21,615 Total Attending ADM: 51,32 Per ADM Amounts: \$7,376 \$299 \$84 \$6,360 Orital Attending ADM: 23,548 Per ADM Amounts: \$7,376 \$229 \$24,45 \$3,433 \$3,433,844 Total Attending ADM: 142,318 Per ADM Amounts:						
Total Attending ADM: 227.002 Per ADM Amounts: \$7.248 \$488 \$750 \$8.495 Educational Impact, Inc. 108717000 \$897.085 \$33.825 \$0 \$57.683 El Centro for the Study of Primary and Secondary 108792000 \$899.296 \$33.586 \$114.625 \$11.047.507 Total Attending ADM: 118.20 Per ADM Amounts: \$57.335 \$328 \$51.047.507 Total Attending ADM: 102.092 Per ADM Amounts: \$8,809 \$329 \$1.148 \$60.871 Total Attending ADM: 73.322 Per ADM Amounts: \$50.075 \$339 \$1.488 \$60.871 Global Education Foundation 1087721000 \$1.329.532 \$73.558 \$18.700 \$1.421.70 Total Attending ADM: 232.548 Per ADM Amounts: \$5.947 \$329 \$344 \$42.70 Total Attending ADM: 381.486 Per ADM Amounts: \$7.316 \$228 \$37.63 \$37.979 Total Attending ADM: 381.486 Per ADM Amounts: \$7.316 \$32.89 \$3.72 \$37.797 Total Attending ADM: 142.318 Per ADM Amounts: \$7.331						·
Educational Impact, Inc. 108717000 \$867,085 \$38,825 \$0 \$905,910 Total Attending ADM: 118,220 Per ADM Amounts: \$7,335 \$3228 \$0 \$7,663 El Centro for the Study of Primary and Secondary 108792000 \$899,266 \$33,586 \$114,425 \$11,047,507 Total Attending ADM: 102,092 Per ADM Amounts: \$5,075 \$309 \$1,488 \$68,871 Global Education Foundation 108721000 \$1,024,816 \$17,708 \$52,718 \$1105,242 Total Attending ADM: \$1,322 Per ADM Amounts: \$20,043 \$3446 \$1,227 \$21,417,90 Great Expectations Academy 108770000 \$1,024,816 \$5,947 \$322 \$84 \$68,090 Griffin Foundation, Inc. The 108789000 \$2,790,830 \$110,201 \$142,933 \$3,043,964 Total Attending ADM: \$23,258 Per ADM Amounts: \$7,316 \$289 \$37,76 \$7,979 Total Attending ADM: \$24,548 Per ADM Amounts: \$7,316 \$208 \$37,719 \$12	EDGE School Inc. The		\$1,645,372	\$112,956	\$170,140	\$1,928,468
Total Attending ADM: 118.220 Per ADM Amounts: \$7.335 \$328 \$0 \$7.663 El Centro for the Study of Primary and Secondary 108792/000 \$899.296 \$33.666 \$114.625 \$1.047.507 Total Attending ADM: 102.092 Per ADM Amounts: \$88,809 \$22.92 \$1.123 \$10.260 El Pueblo Integrial - Teaching & Learning 108797000 \$377.105 \$22.023 \$108.095 \$503.828 Total Attending ADM: 73.322 Per ADM Amounts: \$5.075 \$309 \$1.488 \$6.871 Global Education Foundation 108721000 \$1.024.816 \$17.708 \$62.718 \$1.105.242 Gridal Attending ADM: 323.548 Per ADM Amounts: \$5.947 \$329 \$84 \$6.309 Gridal Attending ADM: 323.548 Per ADM Amounts: \$7.316 \$2289 \$375 \$7.979 Total Attending ADM: 31.445 Per ADM Amounts: \$7.316 \$232.448 \$164.774 \$1.952.486 Total Attending ADM: 31.445 Per ADM Amounts: \$17.282.84 \$59.448 \$164.774 \$1.952.486 Total Attending ADM: 122.112 <td>Total Attending ADM: 227.002</td> <td>Per ADM Amounts:</td> <td>\$7,248</td> <td>\$498</td> <td>\$750</td> <td></td>	Total Attending ADM: 227.002	Per ADM Amounts:	\$7,248	\$498	\$750	
El Centro fre Biudy of Primary and Sacondary Total Attending ADM. 102.092 Per ADM Amounts: \$8.899 \$32.3586 \$114.825 \$1,047,507 Total Attending ADM. 102.092 Per ADM Amounts: \$8.809 \$322,05 \$1,123 \$10.020 El Pueblo Inlegral - Teaching & Learning 108797000 \$372,105 \$22,628 \$109,096 \$603,828 Total Attending ADM. 73.322 Per ADM Amounts: \$5.075 \$309 \$1,488 \$68,871 Total Attending ADM. 73.322 Per ADM Amounts: \$20,043 \$346 \$11,227 \$21,615 Great Expectations Academy 108770000 \$1,329,532 \$73,558 \$11,702 \$21,612 Great Expectations Academy 1087700000 \$1,728,264 \$41,421,780 \$14,217.90 Total Attending ADM: 31,485 Per ADM Amounts: \$7,316 \$229 \$84 \$63,60 Grill Attending ADM: 42,318 Per ADM Amounts: \$17,214 \$414,83 \$11,624 \$31,920 \$23,445 \$17,43,03 Total Attending ADM: 50,828 Per ADM Amounts: \$12,484 \$148,433 \$49,552,27 \$1,767,145	Educational Impact, Inc.	108717000		\$38,825	\$0	\$905,910
Total Attending ADM: 102.092 Per ADM Amounts: \$8.809 \$329 \$1.123 \$10.260 EI Pueblo Integral - Teaching & Learning 10.03797000 \$372.105 \$22.628 \$109.095 \$503.828 Total Attending ADM: 73.322 Per ADM Amounts: \$50.75 \$309 \$1.488 \$68.871 Global Education Foundation 10.03721000 \$1.024.816 \$17.708 \$62.718 \$11.105.242 Total Attending ADM: 51.322 Per ADM Amounts: \$20.043 \$346 \$1.227 \$21.615 Great Expectations Academy 10.03770000 \$1.328.532 \$73.758 \$11.05.24 \$51.417 \$32.99 \$84 \$6.300 Griftin Foundation, Inc. The 10.03770000 \$2.790.830 \$11.02.01 \$14.42.933 \$3.043.964 Total Attending ADM: 381.485 Per ADM Amounts: \$7.316 \$289 \$37.7 \$7.979 Ha:san Educational Services 10.08726000 \$1.726,264 \$50.448 \$144.771 \$1.962.466 Total Attending ADM: \$9.52.8 Per ADM Amounts: \$1.66	Total Attending ADM: 118.220	Per ADM Amounts:	\$7,335	\$328	\$0	\$7,663
El Pueblo Integral - Teaching & Learning 108797000 \$372,105 \$22,828 \$109,095 \$503,828 Total Attending ADM: 73,322 Per ADM Amounts: \$5,075 \$309 \$1,488 \$6,871 Global Education Foundation 108721000 \$1,024,816 \$17,708 \$62,718 \$1,105,242 Great Expectations Academy 108770000 \$1,329,532 \$73,558 \$18,700 \$1,421,790 Total Attending ADM: 223,548 Per ADM Amounts: \$5,947 \$329 \$84 \$66,300 Griffin Foundation, Inc. The 108775000 \$1,728,264 \$59,448 \$164,774 \$1,952,486 Total Attending ADM: 31.485 Per ADM Amounts: \$17,316 \$289 \$375 \$17,979 Ha:san Educational Services 108726000 \$1,728,264 \$59,448 \$164,774 \$1,952,486 Total Attending ADM: 142,318 Per ADM Amounts: \$11,664 \$339 \$495 \$12,488 Harsan Educational Services 10872000 \$1,424,924 \$67,994 \$56,227 \$1,767,145 Total Attending ADM: 224,112 Per ADM Amounts:	El Centro for the Study of Primary and Secondary	108792000	\$899,296	\$33,586	\$114,625	\$1,047,507
Total Attending ADM: 73.322 Per ADM Amounts: \$5,075 \$309 \$1,488 \$6,871 Global Education Foundation 108721000 \$1,024,816 \$17,708 \$82,718 \$1,105,242 Total Attending ADM: 51.132 Per ADM Amounts: \$20,043 \$346 \$1,227 \$21,615 Great Expectations Academy 108,770000 \$1,329,552 \$73,558 \$18,700 \$1,424,170 Total Attending ADM: 223,548 Per ADM Amounts: \$5,947 \$329 \$84 \$6,860 Griffin Foundation, Inc. The 108,770000 \$1,729,864 \$59,448 \$164,774 \$1,952,486 Total Attending ADM: 381,485 Per ADM Amounts: \$12,144 \$418 \$11,552,486 Total Attending ADM: 142,318 Per ADM Amounts: \$12,144 \$418 \$1,583 Total Attending ADM: 59,528 Per ADM Amounts: \$1,642,833 \$20,499 \$29,445 \$77,816 Total Attending ADM: 29,528 Per ADM Amounts: \$1,642,4339 \$495 \$12,866 \$57,394 \$42,627 \$1,767,145 Total Attending ADM: 24,112 Per ADM Am	Total Attending ADM: 102.092	Per ADM Amounts:	\$8,809	\$329	\$1,123	\$10,260
Global Education Foundation 108721000 \$1.024.816 \$17.708 \$62.718 \$1.105.242 Total Attending ADM: 51.322 Per ADM Amounts: \$20.043 \$346 \$1.227 \$21.615 Great Expectations Academy 108770000 \$1.329.532 \$7.358 \$18.700 \$1.421.790 Total Attending ADM: 223.548 Per ADM Amounts: \$5.947 \$329 \$84 \$6.360 Griffin Foundation, Inc. The 108776000 \$2.790.830 \$110.201 \$142.933 \$3.043.964 Total Attending ADM: 381.485 Per ADM Amounts: \$7.316 \$289 \$375 \$7.979 Harsan Educational Services 108726000 \$1.728.264 \$59.448 \$164.774 \$1.952.486 Total Attending ADM: 122.318 Per ADM Amounts: \$11.654 \$339 \$495 \$1.767.435 Total Attending ADM: 59.528 Per ADM Amounts: \$11.644 \$3303 \$22.1 \$7.784.403 Total Attending ADM: 224.112 Per ADM Amounts: \$7.331 \$3003 \$22.1 \$7.764.403 <td>El Pueblo Integral - Teaching & Learning</td> <td>108797000</td> <td>\$372,105</td> <td>\$22,628</td> <td>\$109,095</td> <td>\$503,828</td>	El Pueblo Integral - Teaching & Learning	108797000	\$372,105	\$22,628	\$109,095	\$503,828
Total Attending ADM: 51.132 Per ADM Amounts: \$20,043 \$346 \$1,227 \$21,615 Great Expectations Academy 108770000 \$1,329,532 \$73,558 \$18,700 \$1,421,790 Total Attending ADM: 223,548 Per ADM Amounts: \$5,947 \$229 \$84 \$6,360 Griffin Foundation, Inc. The 108778000 \$2,790,830 \$110,201 \$142,933 \$3,043,964 Total Attending ADM: 381,485 Per ADM Amounts: \$1,728,264 \$59,448 \$164,774 \$1,952,486 Total Attending ADM: 142,318 Per ADM Amounts: \$11,264 \$339 \$495 \$12,488 Total Attending ADM: 59,528 Per ADM Amounts: \$11,854 \$3339 \$495 \$12,488 Hermosa Montessori Charter School 108770000 \$1,642,924 \$57,994 \$56,227 \$1,767,145 Total Attending ADM: 224,112 Per ADM Amounts: \$7,331 \$303 \$251 \$7,885 Highland Free School 108775000 \$244,847 \$20,191 \$128,604 \$322,642 Total Attending ADM: 712,495 Per ADM Amounts:	Total Attending ADM: 73.322	Per ADM Amounts:	\$5,075	\$309	\$1,488	\$6,871
Great Expectations Academy 108770000 \$1,329,532 \$73,558 \$18,700 \$1,421,790 Total Attending ADM: 223,548 Per ADM Amounts: \$5,947 \$329 \$84 \$6,360 Griffin Foundation, Inc. The 108789000 \$2,790,830 \$110,201 \$14,421,733 \$3,043,984 Total Attending ADM: 381,485 Per ADM Amounts: \$7,316 \$289 \$375 \$7,779 Hasan Educational Services 108726000 \$1,728,264 \$56,448 \$164,774 \$1,952,486 Total Attending ADM: 142.318 Per ADM Amounts: \$12,144 \$418 \$1,758 \$13,719 Hasan Educational Services 108730000 \$693,749 \$20,209 \$29,445 \$743,403 Total Attending ADM: 224,112 Per ADM Amounts: \$11,654 \$339 \$495 \$12,488 Herrosa Montessori Charter School 108775000 \$243,847 \$20,191 \$128,604 \$392,642 Total Attending ADM: 54,448 Per ADM Amounts: \$6,55 \$304 \$7 \$6666	Global Education Foundation	108721000	\$1,024,816	\$17,708	\$62,718	\$1,105,242
Total Attending ADM: 223.548 Per ADM Amounts: \$5,947 \$329 \$84 \$6,360 Griffin Foundation, Inc. The 108789000 \$2,790,830 \$110,201 \$142,933 \$3,043,964 Total Attending ADM: 381,485 Per ADM Amounts: \$7,316 \$229 \$375 \$7,797 Harsan Educational Services 108726000 \$11,728,264 \$59,448 \$164,774 \$1,952,486 Total Attending ADM: 142,318 Per ADM Amounts: \$12,144 \$4418 \$1,158 \$13,719 Harsan Educational Services 108730000 \$693,749 \$20,209 \$29,445 \$743,403 Total Attending ADM: 59,528 Per ADM Amounts: \$11,654 \$339 \$495 \$12,488 Hermosa Montessori Charter School 108701000 \$1,642,924 \$67,994 \$56,227 \$1,767,145 Total Attending ADM: 224.112 Per ADM Amounts: \$7,331 \$303 \$251 \$7,885 Highland Free School 108772000 \$44,527,793 \$216,509 \$5,103 \$4,749,405 Total Attending ADM: 227,650 <	Total Attending ADM: 51.132	Per ADM Amounts:	\$20,043	\$346	\$1,227	\$21,615
Griffin Foundation, Inc. The 108789000 \$2,790,830 \$110,201 \$142,933 \$3,043,964 Total Attending ADM: 381.485 Per ADM Amounts: \$7,316 \$289 \$375 \$7,979 Ha:san Educational Services 108726000 \$1,728,264 \$59,448 \$164,774 \$1,952,486 Total Attending ADM: 142.318 Per ADM Amounts: \$11,654 \$339 \$495 \$12,488 Hersane Educational Services 108730000 \$693,749 \$20,209 \$22,445 \$743,403 Total Attending ADM: \$9,528 Per ADM Amounts: \$11,654 \$339 \$495 \$12,488 Hermosa Montessori Charter School 108701000 \$1,642,924 \$67,994 \$56,227 \$1,767,145 Total Attending ADM: \$24,412 Per ADM Amounts: \$7,331 \$303 \$221 \$7,885 Ideabanc, Inc. 108775000 \$243,847 \$20,191 \$128,604 \$339,495 Total Attending ADM: 712.495 Per ADM Amounts: \$6,355 \$304 \$7 \$6,666 Khalsa	Great Expectations Academy	108770000	\$1,329,532	\$73,558	\$18,700	\$1,421,790
Total Attending ADM: 381.485 Per ADM Amounts: \$7.316 \$289 \$375 \$7,979 Ha:san Educational Services 108726000 \$1.728,264 \$59,448 \$1164,774 \$1,952,486 Total Attending ADM: 142.318 Per ADM Amounts: \$12,144 \$418 \$1,158 \$13,719 Ha:san Educational Services 108730000 \$693,749 \$20,209 \$29,445 \$743,403 Total Attending ADM: 59,528 Per ADM Amounts: \$11,654 \$339 \$495 \$12,488 Herrnosa Montessori Chatrer School 108701000 \$1,642,924 \$67,994 \$56,227 \$1,767,145 Total Attending ADM: 224.112 Per ADM Amounts: \$7,331 \$303 \$251 \$7,885 Highland Free School 108775000 \$243,847 \$20,191 \$128,604 \$392,642 Total Attending ADM: 712.495 Per ADM Amounts: \$4,446 \$368 \$2,345 \$7,159 Ideabanc, Inc. 108726000 \$1,799,039 \$79,281 \$51,271 \$1,839,591 Total Attending ADM: 227,650 Per ADM Amounts: \$7,507	Total Attending ADM: 223.548	Per ADM Amounts:	\$5,947	\$329	\$84	\$6,360
Hasan Educational Services 108726000 \$1,728,264 \$59,448 \$164,774 \$1,952,486 Total Attending ADM: 142.318 Per ADM Amounts: \$12,144 \$418 \$1,158 \$13,719 Hassan Educational Services 108730000 \$693,749 \$20,209 \$29,445 \$743,403 Total Attending ADM: 59,528 Per ADM Amounts: \$11,654 \$339 \$495 \$12,488 Herrosea Montessori Charter School 108701000 \$1,642,924 \$67,994 \$56,227 \$1,767,145 Total Attending ADM: 224,112 Per ADM Amounts: \$7,331 \$303 \$221 \$7,865 Highland Free School 108775000 \$243,847 \$20,191 \$128,604 \$392,642 Total Attending ADM: 54.848 Per ADM Amounts: \$6,355 \$304 \$7 \$6,666 Khalsa Family Services 108726000 \$1,709,039 \$79,281 \$51,271 \$1,839,591 Total Attending ADM: 727,650 Per ADM Amounts: \$7,507 \$348 \$222,52 \$8,0666 Khal	Griffin Foundation, Inc. The	108789000	\$2,790,830	\$110,201	\$142,933	\$3,043,964
Total Attending ADM: 142.318 Per ADM Amounts: \$12,144 \$418 \$1,158 \$13,719 Ha:san Educational Services 108730000 \$693,749 \$20,209 \$29,445 \$743,403 Total Attending ADM: 59.528 Per ADM Amounts: \$11,654 \$339 \$495 \$12,488 Hermosa Montessori Charter School 108701000 \$1,642,924 \$67,994 \$56,227 \$1,767,145 Total Attending ADM: 224.112 Per ADM Amounts: \$7,31 \$303 \$221 \$7,885 Highland Free School 108775000 \$243,847 \$20,191 \$128,604 \$392,642 Total Attending ADM: 54.848 Per ADM Amounts: \$4,446 \$368 \$2,345 \$7,159 Ideabarc, Inc. 108722000 \$4,527,793 \$216,509 \$5,103 \$4,749,405 Total Attending ADM: 712.495 Per ADM Amounts: \$6,355 \$304 \$7 \$6,666 Khalsa Family Services 108708000 \$17.09,039 \$79,281 \$51,271 \$1,839,591 Total Attending ADM: 120.745 Per ADM Amounts: \$6,029 \$2	Total Attending ADM: 381.485	Per ADM Amounts:	\$7,316	\$289	\$375	\$7,979
Ha:san Educational Services 108730000 \$693,749 \$20,209 \$29,445 \$743,403 Total Attending ADM: 59.528 Per ADM Amounts: \$11,654 \$339 \$495 \$12,488 Hermosa Montessori Charter School 108701000 \$1,642,924 \$67,994 \$56,227 \$1,767,145 Total Attending ADM: 224.112 Per ADM Amounts: \$7,331 \$303 \$251 \$7,885 Highland Free School 108775000 \$243,847 \$20,191 \$128,604 \$392,642 Total Attending ADM: 54.848 Per ADM Amounts: \$4,446 \$368 \$2,345 \$7,159 Ideabanc, Inc. 108722000 \$4,527,793 \$216,509 \$5,103 \$4,749,405 Total Attending ADM: 227.650 Per ADM Amounts: \$6,355 \$304 \$7 \$6,666 Khalsa Family Services 10878000 \$1,709,039 \$79,281 \$51,271 \$1,839,591 Total Attending ADM: 122.7650 Per ADM Amounts: \$7,507 \$348 \$222 \$8,861 Lifelong Learrning Resea	Ha:san Educational Services	108726000	\$1,728,264	\$59,448	\$164,774	\$1,952,486
Total Attending ADM: 59.528 Per ADM Amounts: \$11,654 \$339 \$495 \$12,488 Hermosa Montessori Charter School 108701000 \$1,642,924 \$67,994 \$56,227 \$1,767,145 Total Attending ADM: 224.112 Per ADM Amounts: \$7,331 \$303 \$251 \$7,885 Highland Free School 108775000 \$243,847 \$20,191 \$128,604 \$392,642 Total Attending ADM: 54.848 Per ADM Amounts: \$4,446 \$368 \$2,345 \$7,159 Ideabanc, Inc. 108722000 \$4,527,793 \$216,509 \$5,103 \$4,749,405 Total Attending ADM: 712.495 Per ADM Amounts: \$6,555 \$304 \$7 \$6,666 Khalsa Family Services 108784000 \$1,709,039 \$79,281 \$51,271 \$1,839,591 Total Attending ADM: 140.745 Per ADM Amounts: \$6,029 \$265 \$1,865 \$8,159 Lifelong Learning Research Institute, Inc. 108708000 \$1,441,553 \$69,999 \$202,544 \$1,714,096 Total Attending ADM: 197,048 Per ADM Amounts: \$7,316<	Total Attending ADM: 142.318	Per ADM Amounts:	\$12,144	\$418	\$1,158	\$13,719
Total Attending ADM: 59.528Per ADM Amounts:\$11,654\$339\$495\$12,488Hernosa Montessori Charter School108701000\$1,642,924\$67,994\$56,227\$1,767,145Total Attending ADM: 224.112Per ADM Amounts:\$7,331\$303\$251\$7,885Highland Free School108775000\$243,847\$20,191\$128,604\$392,642Total Attending ADM: 54.848Per ADM Amounts:\$4,446\$368\$2,345\$7,159Ideabanc, Inc.108722000\$4,527,793\$216,509\$5,103\$4,749,405Total Attending ADM: 712.495Per ADM Amounts:\$6,355\$304\$7\$6,666Khalsa Family Services108784000\$1,709,039\$79,281\$51,271\$1,839,591Total Attending ADM: 227.650Per ADM Amounts:\$7,507\$348\$225\$8,081Lifelong Learning Research Institute, Inc.108702000\$1,441,553\$69,999\$202,544\$1,714,096Total Attending ADM: 140.745Per ADM Amounts:\$7,316\$355\$1,028\$8,699Math and Science Success Academy, Inc.108702000\$17,414,553\$69,999\$202,544\$1,714,096Total Attending ADM: 123.110Per ADM Amounts:\$7,316\$355\$1,028\$8,699Math and Science Success Academy, Inc.108703000\$572,943\$38,077\$276,640\$887,660Total Attending ADM: 78,158Per ADM Amounts:\$6,892\$310\$5\$7,210Montessori Schoolhouse of Tucson, Inc.108769000\$2	Ha:san Educational Services	108730000	\$693,749	\$20,209	\$29,445	\$743,403
Total Attending ADM: 224.112 Per ADM Amounts: \$7,331 \$303 \$251 \$7,885 Highland Free School 108775000 \$243,847 \$20,191 \$128,604 \$392,642 Total Attending ADM: 54.848 Per ADM Amounts: \$4,446 \$368 \$2,345 \$7,159 Ideabanc, Inc. 108722000 \$4,527,793 \$216,509 \$5,103 \$4,749,405 Total Attending ADM: 712.495 Per ADM Amounts: \$6,355 \$304 \$7 \$6,666 Khalsa Family Services 108784000 \$1,709,039 \$79,281 \$51,271 \$1,839,591 Total Attending ADM: 227.650 Per ADM Amounts: \$7,507 \$348 \$225 \$8,081 Lifelong Learning Research Institute, Inc. 108708000 \$848,563 \$37,234 \$262,554 \$1,148,351 Total Attending ADM: 140.745 Per ADM Amounts: \$6,029 \$265 \$1,865 \$88,159 Luz Academy of Tucson, Inc 108702000 \$1,441,553 \$69,999 \$202,544 \$1,714,096 Total Attending ADM: 123.110 Per ADM Amounts: \$7,316	Total Attending ADM: 59.528		\$11,654	\$339	\$495	\$12,488
Total Attending ADM: 224.112 Per ADM Amounts: \$7,331 \$303 \$251 \$7,885 Highland Free School 108775000 \$243,847 \$20,191 \$128,604 \$392,642 Total Attending ADM: 54.848 Per ADM Amounts: \$4,446 \$368 \$2,345 \$7,159 Ideabanc, Inc. 108722000 \$4,527,793 \$216,509 \$5,103 \$4,749,405 Total Attending ADM: 712.495 Per ADM Amounts: \$6,355 \$304 \$7 \$6,666 Khalsa Family Services 108784000 \$1,709,039 \$79,281 \$51,271 \$1,839,591 Total Attending ADM: 227.650 Per ADM Amounts: \$7,507 \$348 \$225 \$8,081 Lifelong Learning Research Institute, Inc. 108708000 \$848,563 \$37,234 \$262,554 \$1,148,351 Total Attending ADM: 140.745 Per ADM Amounts: \$6,029 \$265 \$1,865 \$88,159 Luz Academy of Tucson, Inc 108702000 \$1,441,553 \$69,999 \$202,544 \$1,714,096 Total Attending ADM: 123.110 Per ADM Amounts: \$7,316	Hermosa Montessori Charter School	108701000	\$1,642,924	\$67,994	\$56,227	\$1,767,145
Highland Free School108775000\$243,847\$20,191\$128,604\$392,642Total Attending ADM:54.848Per ADM Amounts:\$4,446\$368\$2,345\$7,159Ideabanc, Inc.108722000\$4,527,793\$216,509\$5,103\$4,749,405Total Attending ADM:712,495Per ADM Amounts:\$6,355\$304\$7\$6,666Khalsa Family Services108784000\$1,709,039\$79,281\$51,271\$1,839,591Total Attending ADM:227,650Per ADM Amounts:\$7,507\$348\$225\$8,081Lifelong Learning Research Institute, Inc.108708000\$848,563\$37,234\$262,554\$1,148,351Total Attending ADM:140,745Per ADM Amounts:\$6,029\$265\$1,865\$8,159Luz Academy of Tucson, Inc108702000\$1,441,553\$69,999\$202,544\$1,714,096Total Attending ADM:197,048Per ADM Amounts:\$7,316\$355\$1,028\$8,699Math and Science Success Academy, Inc.108703000\$572,943\$38,077\$276,640\$887,660Total Attending ADM:123,110Per ADM Amounts:\$4,654\$309\$2,247\$7,210Montessori Schoolhouse of Tucson, Inc.108703000\$538,683\$24,266\$422\$563,371Total Attending ADM:78,158Per ADM Amounts:\$6,892\$310\$5\$7,208Mountain Rose Academy, Inc.108769000\$2,156,646\$113,295\$0\$2,269,941Total Attending ADM:	Total Attending ADM: 224.112		\$7,331	\$303	\$251	
Total Attending ADM: 54.848Per ADM Amounts:\$4,446\$368\$2,345\$7,159Ideabanc, Inc.108722000\$4,527,793\$216,509\$5,103\$4,749,405Total Attending ADM: 712.495Per ADM Amounts:\$6,355\$304\$7\$6,666Khalsa Family Services108784000\$1,709,039\$79,281\$51,271\$1,839,591Total Attending ADM: 227.650Per ADM Amounts:\$7,507\$348\$225\$8,081Lifelong Learning Research Institute, Inc.108708000\$848,563\$37,234\$262,554\$1,148,351Total Attending ADM: 140.745Per ADM Amounts:\$6,029\$265\$1,865\$8,159Luz Academy of Tucson, Inc108702000\$1,441,553\$69,999\$202,544\$1,714,096Total Attending ADM: 197.048Per ADM Amounts:\$7,316\$355\$1,028\$8,699Math and Science Success Academy, Inc.108798000\$572,943\$38,077\$276,640\$887,660Total Attending ADM: 123.110Per ADM Amounts:\$4,654\$309\$2,247\$7,210Montessori Schoolhouse of Tucson, Inc.108703000\$538,683\$24,266\$422\$563,371Total Attending ADM: 78.158Per ADM Amounts:\$6,892\$310\$5\$7,208Mountain Rose Academy, Inc.108769000\$2,156,646\$113,295\$0\$2,269,941Total Attending ADM: 332.832Per ADM Amounts:\$6,480\$340\$0\$6,820MultiDimensional Literacy Corp.108774000\$1,208,769\$4		108775000		\$20,191	\$128,604	
Ideabanc, Inc.108722000\$4,527,793\$216,509\$5,103\$4,749,405Total Attending ADM: 712.495Per ADM Amounts:\$6,355\$304\$7\$6,666Khalsa Family Services108784000\$1,709,039\$79,281\$51,271\$1,839,591Total Attending ADM: 227.650Per ADM Amounts:\$7,507\$348\$225\$8,081Lifelong Learning Research Institute, Inc.108708000\$848,563\$37,234\$262,554\$1,148,351Total Attending ADM: 140.745Per ADM Amounts:\$6,029\$265\$1,865\$8,159Luz Academy of Tucson, Inc108702000\$1,441,553\$69,999\$202,544\$1,714,096Total Attending ADM: 197.048Per ADM Amounts:\$7,316\$355\$1,028\$8,699Math and Science Success Academy, Inc.108798000\$572,943\$38,077\$276,640\$887,660Total Attending ADM: 123.110Per ADM Amounts:\$4,654\$309\$2,247\$7,210Montessori Schoolhouse of Tucson, Inc.108703000\$538,683\$24,266\$422\$563,371Total Attending ADM: 78.158Per ADM Amounts:\$6,892\$310\$5\$7,208Mountain Rose Academy, Inc.108769000\$2,156,646\$113,295\$0\$2,269,941Total Attending ADM: 332.832Per ADM Amounts:\$6,480\$340\$0\$6,820MultiDimensional Literacy Corp.108774000\$1,208,769\$48,448\$51,500\$1,308,717Total Attending ADM: 169.335Per ADM Amounts:\$7,138 </td <td>5</td> <td></td> <td></td> <td></td> <td></td> <td></td>	5					
Total Attending ADM: 712.495Per ADM Amounts:\$6,355\$304\$7\$6,666Khalsa Family Services108784000\$1,709,039\$79,281\$51,271\$1,839,591Total Attending ADM: 227.650Per ADM Amounts:\$7,507\$348\$225\$8,081Lifelong Learning Research Institute, Inc.108708000\$848,663\$37,234\$262,554\$1,148,351Total Attending ADM: 140.745Per ADM Amounts:\$6,029\$265\$1,865\$8,159Luz Academy of Tucson, Inc108702000\$1,441,553\$69,999\$202,544\$1,714,096Total Attending ADM: 197.048Per ADM Amounts:\$7,316\$3355\$1,028\$8,699Math and Science Success Academy, Inc.108798000\$572,943\$38,077\$276,640\$887,660Total Attending ADM: 123.110Per ADM Amounts:\$4,654\$309\$2,247\$7,210Montessori Schoolhouse of Tucson, Inc.108769000\$538,683\$24,266\$422\$563,371Total Attending ADM: 78.158Per ADM Amounts:\$6,892\$310\$5\$7,208Mountain Rose Academy, Inc.108769000\$2,156,646\$113,295\$0\$2,269,941Total Attending ADM: 332.832Per ADM Amounts:\$6,480\$340\$0\$6,820MultiDimensional Literacy Corp.108774000\$1,208,769\$48,448\$51,500\$1,308,717Total Attending ADM: 169.335Per ADM Amounts:\$7,138\$286\$304\$7,729New West School108724000\$434,469\$12		108722000				
Khalsa Family Services108784000\$1,709,039\$79,281\$51,271\$1,839,591Total Attending ADM:227,650Per ADM Amounts:\$7,507\$348\$225\$8,081Lifelong Learning Research Institute, Inc.108708000\$848,563\$37,234\$262,554\$1,148,351Total Attending ADM:140.745Per ADM Amounts:\$6,029\$265\$1,865\$8,159Luz Academy of Tucson, Inc108702000\$1,441,553\$69,999\$202,544\$1,714,096Total Attending ADM:197.048Per ADM Amounts:\$7,316\$355\$1,028\$8,699Math and Science Success Academy, Inc.108798000\$572,943\$38,077\$276,640\$887,660Total Attending ADM:123.110Per ADM Amounts:\$4,654\$309\$2,247\$7,210Montessori Schoolhouse of Tucson, Inc.108703000\$538,683\$24,266\$422\$563,371Total Attending ADM:78.158Per ADM Amounts:\$6,892\$310\$5\$7,208Mountain Rose Academy, Inc.108769000\$2,156,646\$113,295\$0\$2,269,941Total Attending ADM:332.832Per ADM Amounts:\$6,480\$340\$0\$6,820MultiDimensional Literacy Corp.108774000\$1,208,769\$48,448\$51,500\$1,308,717Total Attending ADM:169.335Per ADM Amounts:\$7,138\$286\$304\$7,729New West School108724000\$434,469\$12,107\$0\$446,576						
Total Attending ADM: 227.650Per ADM Amounts:\$7,507\$348\$225\$8,081Lifelong Learning Research Institute, Inc.108708000\$848,563\$37,234\$262,554\$1,148,351Total Attending ADM: 140.745Per ADM Amounts:\$6,029\$265\$1,865\$8,159Luz Academy of Tucson, Inc108702000\$1,441,553\$69,999\$202,544\$1,714,096Total Attending ADM: 197.048Per ADM Amounts:\$7,316\$355\$1,028\$8,699Math and Science Success Academy, Inc.108798000\$572,943\$38,077\$276,640\$887,660Total Attending ADM: 123.110Per ADM Amounts:\$4,654\$309\$2,247\$7,210Montessori Schoolhouse of Tucson, Inc.108703000\$538,683\$24,266\$422\$563,371Total Attending ADM: 78.158Per ADM Amounts:\$6,892\$310\$5\$7,208Mountain Rose Academy, Inc.108769000\$2,156,646\$113,295\$0\$2,269,941Total Attending ADM: 332.832Per ADM Amounts:\$6,480\$340\$0\$6,820MultiDimensional Literacy Corp.108774000\$1,208,769\$48,448\$51,500\$1,308,717Total Attending ADM: 169.335Per ADM Amounts:\$7,138\$286\$304\$7,729New West School108724000\$434,469\$12,107\$0\$446,576						
Lifelong Learning Research Institute, Inc.108708000\$848,563\$37,234\$262,554\$1,148,351Total Attending ADM: 140.745Per ADM Amounts:\$6,029\$265\$1,865\$8,159Luz Academy of Tucson, Inc108702000\$1,441,553\$69,999\$202,544\$1,714,096Total Attending ADM: 197.048Per ADM Amounts:\$7,316\$355\$1,028\$8,699Math and Science Success Academy, Inc.108798000\$572,943\$38,077\$276,640\$887,660Total Attending ADM: 123.110Per ADM Amounts:\$4,654\$309\$2,247\$7,210Montessori Schoolhouse of Tucson, Inc.108703000\$538,683\$24,266\$422\$563,371Total Attending ADM: 78.158Per ADM Amounts:\$6,892\$310\$5\$7,208Mountain Rose Academy, Inc.108769000\$2,156,646\$113,295\$0\$2,269,941Total Attending ADM: 332.832Per ADM Amounts:\$6,480\$340\$0\$6,820MultiDimensional Literacy Corp.108774000\$1,208,769\$48,448\$51,500\$1,308,717Total Attending ADM: 169.335Per ADM Amounts:\$7,138\$286\$304\$7,729New West School108724000\$434,469\$12,107\$0\$446,576	-					
Total Attending ADM: 140.745Per ADM Amounts:\$6,029\$265\$1,865\$8,159Luz Academy of Tucson, Inc108702000\$1,441,553\$69,999\$202,544\$1,714,096Total Attending ADM: 197.048Per ADM Amounts:\$7,316\$355\$1,028\$8,699Math and Science Success Academy, Inc.108798000\$572,943\$38,077\$276,640\$887,660Total Attending ADM: 123.110Per ADM Amounts:\$4,654\$309\$2,247\$7,210Montessori Schoolhouse of Tucson, Inc.108703000\$538,683\$24,266\$422\$563,371Total Attending ADM: 78.158Per ADM Amounts:\$6,892\$310\$5\$7,208Mountain Rose Academy, Inc.108769000\$2,156,646\$113,295\$0\$2,269,941Total Attending ADM: 332.832Per ADM Amounts:\$6,480\$340\$0\$6,820MultiDimensional Literacy Corp.108774000\$1,208,769\$48,448\$51,500\$1,308,717Total Attending ADM: 169.335Per ADM Amounts:\$7,138\$2286\$304\$7,729New West School108724000\$434,469\$12,107\$0\$4446,576	¥					
Luz Academy of Tucson, Inc108702000\$1,441,553\$69,999\$202,544\$1,714,096Total Attending ADM: 197.048Per ADM Amounts:\$7,316\$355\$1,028\$8,699Math and Science Success Academy, Inc.108798000\$572,943\$38,077\$276,640\$887,660Total Attending ADM: 123.110Per ADM Amounts:\$4,654\$309\$2,247\$7,210Montessori Schoolhouse of Tucson, Inc.108703000\$538,683\$24,266\$422\$563,371Total Attending ADM: 78.158Per ADM Amounts:\$6,892\$310\$5\$7,208Mountain Rose Academy, Inc.108769000\$2,156,646\$113,295\$0\$2,269,941Total Attending ADM: 332.832Per ADM Amounts:\$6,480\$340\$0\$6,820MultiDimensional Literacy Corp.108774000\$1,208,769\$48,448\$51,500\$1,308,717Total Attending ADM: 169.335Per ADM Amounts:\$7,138\$286\$304\$7,729New West School108724000\$434,469\$12,107\$0\$4446,576	• •					
Total Attending ADM: 197.048Per ADM Amounts:\$7,316\$355\$1,028\$8,699Math and Science Success Academy, Inc.108798000\$572,943\$38,077\$276,640\$887,660Total Attending ADM: 123.110Per ADM Amounts:\$4,654\$309\$2,247\$7,210Montessori Schoolhouse of Tucson, Inc.108703000\$538,683\$24,266\$422\$563,371Total Attending ADM: 78.158Per ADM Amounts:\$6,892\$310\$5\$7,208Mountain Rose Academy, Inc.108769000\$2,156,646\$113,295\$0\$2,269,941Total Attending ADM: 332.832Per ADM Amounts:\$6,480\$340\$0\$6,820MultiDimensional Literacy Corp.108774000\$1,208,769\$48,448\$51,500\$1,308,717Total Attending ADM: 169.335Per ADM Amounts:\$7,138\$286\$304\$7,729New West School108724000\$434,469\$12,107\$0\$446,576						
Math and Science Success Academy, Inc. 108798000 \$572,943 \$38,077 \$276,640 \$887,660 Total Attending ADM: 123.110 Per ADM Amounts: \$4,654 \$309 \$2,247 \$7,210 Montessori Schoolhouse of Tucson, Inc. 108703000 \$538,683 \$24,266 \$422 \$563,371 Total Attending ADM: 78.158 Per ADM Amounts: \$6,892 \$310 \$5 \$7,208 Mountain Rose Academy, Inc. 108769000 \$2,156,646 \$113,295 \$0 \$2,269,941 Total Attending ADM: 332.832 Per ADM Amounts: \$6,480 \$340 \$0 \$6,820 MultiDimensional Literacy Corp. 108774000 \$1,208,769 \$48,448 \$51,500 \$1,308,717 Total Attending ADM: 169.335 Per ADM Amounts: \$7,138 \$286 \$304 \$7,729 New West School 108724000 \$434,469 \$12,107 \$0 \$446,576						
Total Attending ADM: 123.110Per ADM Amounts:\$4,654\$309\$2,247\$7,210Montessori Schoolhouse of Tucson, Inc.108703000\$538,683\$24,266\$422\$563,371Total Attending ADM: 78.158Per ADM Amounts:\$6,892\$310\$5\$7,208Mountain Rose Academy, Inc.108769000\$2,156,646\$113,295\$0\$2,269,941Total Attending ADM: 332.832Per ADM Amounts:\$6,480\$340\$0\$6,820MultiDimensional Literacy Corp.108774000\$1,208,769\$48,448\$51,500\$1,308,717Total Attending ADM: 169.335Per ADM Amounts:\$7,138\$286\$304\$7,729New West School108724000\$434,469\$12,107\$0\$446,576						
Montessori Schoolhouse of Tucson, Inc. 108703000 \$538,683 \$24,266 \$422 \$563,371 Total Attending ADM: 78.158 Per ADM Amounts: \$6,892 \$310 \$5 \$7,208 Mountain Rose Academy, Inc. 108769000 \$2,156,646 \$113,295 \$0 \$2,269,941 Total Attending ADM: 332.832 Per ADM Amounts: \$6,480 \$340 \$0 \$6,820 MultiDimensional Literacy Corp. 108774000 \$1,208,769 \$48,448 \$51,500 \$1,308,717 Total Attending ADM: 169.335 Per ADM Amounts: \$7,138 \$286 \$304 \$7,729 New West School 108724000 \$434,469 \$12,107 \$0 \$446,576						
Total Attending ADM: 78.158 Per ADM Amounts: \$6,892 \$310 \$5 \$7,208 Mountain Rose Academy, Inc. 108769000 \$2,156,646 \$113,295 \$0 \$2,269,941 Total Attending ADM: 332.832 Per ADM Amounts: \$6,480 \$340 \$0 \$6,820 MultiDimensional Literacy Corp. 108774000 \$1,208,769 \$48,448 \$51,500 \$1,308,717 Total Attending ADM: 169.335 Per ADM Amounts: \$7,138 \$286 \$304 \$7,729 New West School 108724000 \$434,469 \$12,107 \$0 \$446,576						
Mountain Rose Academy, Inc. 108769000 \$2,156,646 \$113,295 \$0 \$2,269,941 Total Attending ADM: 332.832 Per ADM Amounts: \$6,480 \$340 \$0 \$6,820 MultiDimensional Literacy Corp. 108774000 \$1,208,769 \$48,448 \$51,500 \$1,308,717 Total Attending ADM: 169.335 Per ADM Amounts: \$7,138 \$286 \$304 \$7,729 New West School 108724000 \$434,469 \$12,107 \$0 \$446,576						
Total Attending ADM: 332.832 Per ADM Amounts: \$6,480 \$340 \$0 \$6,820 MultiDimensional Literacy Corp. 108774000 \$1,208,769 \$48,448 \$51,500 \$1,308,717 Total Attending ADM: 169.335 Per ADM Amounts: \$7,138 \$286 \$304 \$7,729 New West School 108724000 \$434,469 \$12,107 \$0 \$446,576						·
MultiDimensional Literacy Corp. 108774000 \$1,208,769 \$48,448 \$51,500 \$1,308,717 Total Attending ADM: 169.335 Per ADM Amounts: \$7,138 \$286 \$304 \$7,729 New West School 108724000 \$434,469 \$12,107 \$0 \$446,576						
Total Attending ADM: 169.335 Per ADM Amounts: \$7,138 \$286 \$304 \$7,729 New West School 108724000 \$434,469 \$12,107 \$0 \$446,576					· · · · · · · · · · · · · · · · · · ·	·
New West School 108724000 \$434,469 \$12,107 \$0 \$446,576						
Total Attending ADM: 38.660 Per ADM Amounts: \$11,238 \$313 \$0 \$11,551						
					· · · · · · · · · · · · · · · · · · ·	
Nosotros, Inc 108707000 \$1,109,576 \$30,744 \$169,828 \$1,310,148			\$1,109,576	\$30,744		
Total Attending ADM: 160.572 Per ADM Amounts: \$6,910 \$191 \$1,058 \$8,159	Total Attending ADM: 160.572	Per ADM Amounts:	\$6,910	\$191	\$1,058	\$8,159
Old Pueblo Children's Academy 108790000 \$541,949 \$39,462 \$0 \$581,411			\$541,949		\$0	
Total Attending ADM: 45.512 Per ADM Amounts: \$11,908 \$867 \$0 \$12,775	Total Attending ADM: 45.512	Per ADM Amounts:	\$11,908	\$867	\$0	\$12,775
Pima County Board of Supervisors 108601000 \$1,155,202 \$25,490 \$262,006 \$1,442,698	Pima County Board of Supervisors	108601000	\$1,155,202	\$25,490	\$262,006	\$1,442,698
Total Attending ADM: 138.865 Per ADM Amounts: \$8,319 \$184 \$1,887 \$10,389	Total Attending ADM: 138.865	Per ADM Amounts:	\$8,319	\$184	\$1,887	\$10,389

Expenditures by Project for Charter Sch	nools	General Projects	CSP & IIP	State & Federal Projects	Total Project Expenditures
Pima County				-	
Pima Prevention Partnership dba Pima Partnership	108799000	\$634,940	\$16,231	\$116,722	\$767,893
Total Attending ADM: 78.422	Per ADM Amounts:	\$8,096	\$207	\$1,488	\$9,792
Pima Prevention Partnership dba Pima Partnership	108711000	\$1,139,681	\$48,610	\$304,968	\$1,493,259
Total Attending ADM: 144.430	Per ADM Amounts:	\$7,891	\$337	\$2,112	\$10,339
Portable Practical Educational Preparation, Inc.	108744000	\$5,666,767	\$355,382	\$2,257,532	\$8,279,681
Total Attending ADM: 1,137.265	Per ADM Amounts:	\$4,983	\$312	\$1,985	\$7,280
Portable Practical Educational Preparation, Inc.	108796000	\$23,944,978	\$1,254,582	\$6,506,451	\$31,706,011
Total Attending ADM: 4,277.202	Per ADM Amounts:	\$5,598	\$293	\$1,521	\$7,413
Presidio School	108778000	\$1,644,298	\$102,008	\$353,942	\$2,100,248
Total Attending ADM: 296.352	Per ADM Amounts:	\$5,548	\$344	\$1,194	\$7,087
Satori, Inc.	108719000	\$783,443	\$65,321	\$253,103	\$1,101,867
Total Attending ADM: 167.582	Per ADM Amounts:	\$4,675	\$390	\$1,510	\$6,575
Sierra Oaks School, Inc	108710000	\$406,681	\$22,110	\$37,096	\$465,887
Total Attending ADM: 61.475	Per ADM Amounts:	\$6,615	\$360	\$603	\$7,578
Skyview Public Charter High School	108706000	\$1,246,591	\$84,329	\$253,200	\$1,584,120
Total Attending ADM: 156.242	Per ADM Amounts:	\$7,979	\$540	\$1,621	\$10,139
Sonoran Science Academy - Broadway	108503000	\$1,979,792	\$95,615	\$258,531	\$2,333,938
Total Attending ADM: 307.200	Per ADM Amounts:	\$6,445	\$311	\$842	\$7,597
Sonoran Science Academy - Davis Monthan	108504000	\$743,782	\$31,893	\$86,203	\$861,878
Total Attending ADM: 0.000	Per ADM Amounts:				
Southern Arizona Community Academy, Inc.	108772000	\$1,560,448	\$104,559	\$0	\$1,665,007
Total Attending ADM: 222.595	Per ADM Amounts:	\$7,010	\$470	\$0	\$7,480
Southgate Academy, Inc.	108779000	\$3,779,229	\$210,064	\$953,670	\$4,942,963
Total Attending ADM: 706.342	Per ADM Amounts:	\$5,350	\$297	\$1,350	\$6,998
TAG Elementary, Inc.	108780000	\$1,360,814	\$43,533	\$50,250	\$1,454,597
Total Attending ADM: 208.840	Per ADM Amounts:	\$6,516	\$208	\$241	\$6,965
TLC Charter Schools, Inc,	108786000	\$665,312	\$35,677	\$0	\$700,989
Total Attending ADM: 83.450	Per ADM Amounts:	\$7,973	\$428	\$0	\$8,400
Tucson Country Day School, Inc.	108773000	\$3,458,373	\$256,548	\$800,681	\$4,515,602
Total Attending ADM: 592.062	Per ADM Amounts:	\$5,841	\$433	\$1,352	\$7,627
Tucson International Academy, Inc.	108714000	\$1,997,968	\$94,406	\$272,815	\$2,365,189
Total Attending ADM: 323.050	Per ADM Amounts:	\$6,185	\$292	\$844	\$7,321
Tucson Preparatory School	108768000	\$878,032	\$35,093	\$35,353	\$948,478
Total Attending ADM: 153.425	Per ADM Amounts:	\$5,723	\$229	\$230	\$6,182
Tucson Small School Project	108720000	\$1,115,811	\$56,475	\$220,604	\$1,392,890
Total Attending ADM: 175.990	Per ADM Amounts:	\$6,340	\$321	\$1,254	\$7,915
Tucson Youth Development/ACE Charter High	108660000	\$995,577	\$66,393	\$465,818	\$1,527,788
Total Attending ADM: 176.142	Per ADM Amounts:	\$5,652	\$377	\$2,645	\$8,674
Vision Charter School, Inc.	108705000	\$295,023	\$24,640	\$0	\$319,663
Total Attending ADM: 39.165	Per ADM Amounts:	\$7,533	\$629	\$0	\$8,162
Wildcat Secondary School	108729000	\$931,147	\$20,345	\$158,166	\$1,109,658
Total Attending ADM: 95.760	Per ADM Amounts:	\$9,724	\$212	\$1,652	\$11,588
Pima Totals		\$129,769,968	\$6,685,279	\$20,680,680	\$157,135,927
Total Attending ADM: 20,655.716	Per ADM Amounts:	\$6,283	\$324	\$1,001	\$7,607

Expenditures by Project for Charter Schools Pinal County		General Projects	CSP & IIP	State & Federal Projects	Total Project Expenditures
Akimel O Otham Pee Posh Charter School, Inc.	118705000	\$227,051	\$34,638	\$291,647	\$553,336
Total Attending ADM: 109.160	Per ADM Amounts:	\$2,080	\$317	\$2,672	\$5,069
Akimel O'Otham Pee Posh Charter School, Inc.	118706000	\$565,737	\$19,453	\$442,121	\$1,027,311
Total Attending ADM: 100.835	Per ADM Amounts:	\$5,611	\$193	\$4,385	\$10,188
American Charter Schools Foundation d.b.a.	118703000	\$1,089,700	\$73,808	\$652,039	\$1,815,547
Total Attending ADM: 172.650	Per ADM Amounts:	\$6,312	\$428	\$3,777	\$10,516
Eduprize Schools, LLC	078687000	\$7,707,980	\$397,246	\$0	\$8,105,226
Total Attending ADM: 1,488.952	Per ADM Amounts:	\$5,177	\$267	\$0	\$5,444
Ira H. Hayes Memorial Applied Learning Center, Inc.	118702000	\$1,501,510	\$12,689	\$83,186	\$1,597,385
Total Attending ADM: 82.380	Per ADM Amounts:	\$18,227	\$154	\$1,010	\$19,390
Legacy Traditional Charter School	078518000	\$5,716,929	\$278,712	\$1,246,092	\$7,241,733
Total Attending ADM: 643.460	Per ADM Amounts:	\$8,885	\$433	\$1,937	\$11,254
Pinnacle Education-Casa Grande, Inc.	118704000	\$715,938	\$65,658	\$0	\$781,596
Total Attending ADM: 147.032	Per ADM Amounts:	\$4,869	\$447	\$0	\$5,316
Vechij Himdag Alternative School, Inc.	118707000	\$554,242	\$31,238	\$62,071	\$647,551
Total Attending ADM: 53.238	Per ADM Amounts:	\$10,411	\$587	\$1,166	\$12,163
Pinal Totals		\$18,079,087	\$913,442	\$2,777,156	\$21,769,685
Total Attending ADM: 2,797.707	Per ADM Amounts:	\$6,462	\$326	\$993	\$7,781

Expenditures by Project for Charter Schools		General Projects	CSP & IIP	State & Federal Projects	Total Project Expenditures
Santa Cruz County Mexicayotl Academy, Inc.	128703000	\$816.315	\$44,208	\$558,388	\$1,418,911
Total Attending ADM: 153.860	Per ADM Amounts:	\$5,306	\$287	\$3,629	
Patagonia Montessori Elementary School	128725000	\$261,124	\$8,036	\$19,789	\$288,949
Total Attending ADM: 27.522	Per ADM Amounts:	\$9,488	\$292	\$719	\$10,499
Pinnacle Education-Kino, Inc.	128701000	\$577,238	\$36,437	\$0	\$613,675
Total Attending ADM: 87.660	Per ADM Amounts:	\$6,585	\$416	\$0	\$7,001
Santa Cruz Valley Opportunities in Education, Inc.	128726000	\$387,545	\$19,677	\$111,550	\$518,772
Total Attending ADM: 63.250	Per ADM Amounts:	\$6,127	\$311	\$1,764	\$8,202
Santa Cruz Totals		\$2,042,222	\$108,358	\$689,727	\$2,840,307
Total Attending ADM: 332.292	Per ADM Amounts:	\$6,146	\$326	\$2,076	\$8,548

Expenditures by Project for Charter Sch	nools	General Projects	CSP & IIP	State & Federal Projects	Total Project Expenditures
Yavapai County					
Accelerated Learning Charter School, Inc.	138763000	\$444,796	\$23,785	\$29,530	\$498,111
Total Attending ADM: 73.458	Per ADM Amounts:	\$6,055	\$324	\$402	\$6,781
Acorn Montessori Charter School	138760000	\$2,231,319	\$94,973	\$793,875	\$3,120,167
Total Attending ADM: 374.602	Per ADM Amounts:	\$5,957	\$254	\$2,119	\$8,329
American Heritage Academy	138754000	\$2,665,012	\$158,145	\$0	\$2,823,157
Total Attending ADM: 442.318	Per ADM Amounts:	\$6,025	\$358	\$0	\$6,383
Camp Verde Unified School District dba South	138771000	\$368,924	\$0	\$0	\$368,924
Total Attending ADM: 0.000	Per ADM Amounts:				
Center for Creative Education, Inc	138761000	\$452,903	\$24,273	\$14,805	\$491,981
Total Attending ADM: 67.050	Per ADM Amounts:	\$6,755	\$362	\$221	\$7,338
Chester Newton Charter and Montessori School	138753000	\$495,148	\$14,918	\$145,400	\$655,466
Total Attending ADM: 66.580	Per ADM Amounts:	\$7,437	\$224	\$2,184	\$9,845
Desert Star Community School, Inc.	138714000	\$482,500	\$40,774	\$328,253	\$851,527
Total Attending ADM: 104.530	Per ADM Amounts:	\$4,616	\$390	\$3,140	\$8,146
Edkey, Inc Sequoia Ranch School	138705000	\$7,211,543	\$311,762	\$500,997	\$8,024,302
Total Attending ADM: 988.680	Per ADM Amounts:	\$7,294	\$315	\$507	\$8,116
Franklin Phonetic Primary School, Inc.	138751000	\$2,525,082	\$121,107	\$269,609	\$2,915,798
Total Attending ADM: 387.912	Per ADM Amounts:	\$6,509	\$312	\$695	\$7,517
Kestrel Schools, Inc.	138759000	\$597,154	\$30,439	\$49,665	\$677,258
Total Attending ADM: 80.415	Per ADM Amounts:	\$7,426	\$379	\$618	\$8,422
Mary Ellen Halvorson Educational Foundation. dba:	138757000	\$1,284,308	\$365,059	\$0	\$1,649,367
Total Attending ADM: 197.285	Per ADM Amounts:	\$6,510	\$1,850	\$0	\$8,360
Mingus Springs Charter School	138712000	\$1,037,999	\$80,855	\$109,628	\$1,228,482
Total Attending ADM: 165.495	Per ADM Amounts:	\$6,272	\$489	\$662	\$7,423
Mountain Oak Charter School, Inc.	138768000	\$1,015,927	\$42,354	\$64,355	\$1,122,636
Total Attending ADM: 138.718	Per ADM Amounts:	\$7,324	\$305	\$464	\$8,093
New Visions Academy, Inc.	138654000	\$645,303	\$36,475	\$61,731	\$743,509
Total Attending ADM: 95.968	Per ADM Amounts:	\$6,724	\$380	\$643	\$7,747
PACE Preparatory Academy, Inc.	138758000	\$439,977	\$47,650	\$186,982	\$674,609
Total Attending ADM: 113.390	Per ADM Amounts:	\$3,880	\$420	\$1,649	\$5,949
Painted Pony Ranch Charter School	138756000	\$605,812	\$53,370	\$9,930	\$669,112
Total Attending ADM: 104.248	Per ADM Amounts:	\$5,811	\$512	\$95	\$6,418
Park View School, Inc.	138755000	\$1,104,041	\$62,592	\$71,253	\$1,237,886
Total Attending ADM: 152.062	Per ADM Amounts:	\$7,260	\$412	\$469	\$8,141
Pathways KM Charter Schools, Inc	138702000	\$404,648	\$20,840	\$21,906	\$447,394
Total Attending ADM: 55.510	Per ADM Amounts:	\$7,290	\$375	\$395	\$8,060
Prescott Valley Charter School	078516000	\$1,281,774	\$66,436	\$157,350	\$1,505,560
Total Attending ADM: 177.100	Per ADM Amounts:	\$7,238	\$375	\$888	\$8,501
Sedona Charter School, Inc.	138708000	\$852,017	\$52,485	\$264,974	\$1,169,476
Total Attending ADM: 149.885	Per ADM Amounts:	\$5,684	\$350	\$1,768	\$7,802
Skyview School, Inc.	138752000	\$873,461	\$35,062	\$55,922	\$964,445
Total Attending ADM: 44.572	Per ADM Amounts:	\$19,597	\$787	\$1,255	\$21,638
Sunnyside Charter and Montessori School	138767000	\$223,077	\$8,429	\$48,592	\$280,098
Total Attending ADM: 37.088	Per ADM Amounts:	\$6,015	\$227	\$1,310	\$7,552
Yavapai Totals		\$27,242,725	\$1,691,783	\$3,184,757	\$32,119,265
Total Attending ADM: 4,016.866	Per ADM Amounts:	\$6,782	\$421	\$793	\$7,996

Expenditures by Project for Charter Schools Yuma County		General Projects	CSP & IIP	State & Federal Projects	Total Project Expenditures
Az-Tec High School	148757000	\$520,961	\$26,562	\$122,461	\$669,984
Total Attending ADM: 85.550	Per ADM Amounts:	\$6,090	\$310	\$1,431	\$7,831
Carpe Diem Collegiate High School	148761000	\$1,243,418	\$58,821	\$437,052	\$1,739,291
Total Attending ADM: 232.165	Per ADM Amounts:	\$5,356	\$253	\$1,883	\$7,492
Harvest Power Community Development Group, Inc.	148760000	\$6,244,345	\$321,372	\$522,276	\$7,087,993
Total Attending ADM: 859.872	Per ADM Amounts:	\$7,262	\$374	\$607	\$8,243
Juniper Tree Academy	148759000	\$1,800,370	\$120,280	\$1,027,112	\$2,947,762
Total Attending ADM: 442.628	Per ADM Amounts:	\$4,067	\$272	\$2,320	\$6,660
Yuma Private Industry Council, Inc.	148758000	\$500,290	\$49,427	\$329,958	\$879,675
Total Attending ADM: 119.770	Per ADM Amounts:	\$4,177	\$413	\$2,755	\$7,345
Yuma Totals		\$10,309,384	\$576,462	\$2,438,859	\$13,324,705
Total Attending ADM: 1,739.985	Per ADM Amounts:	\$5,925	\$331	\$1,402	\$7,658

Expenditures by Project for Charter Sc	hools	General Projects	CSP & IIP	State & Federal Projects	Total Project Expenditures
State Totals		\$719,573,346	\$36,811,311	\$101,599,569	\$857,984,226
Total Attending ADM: 106,882.220	Per ADM Amounts:	\$6,732	\$344	\$951	\$8,027